

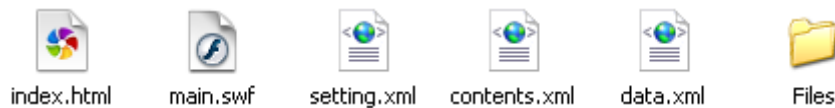
## Thank you for using the “Download PDF file” feature, to download a correct PDF file, please follow the steps:

After conversion, you can see that there are following files listed in output folder:

Open the setting.xml, you can see it is like this:

```
<aXmag information= "aXmag PDF to Flash page flipping
magazine"><pagewidth>400</pagewidth><pageheight>600</pageheight><pagecount>2</pagecount><pagedir>
Files</pagedir><logo
>axmag</logo><flipsound>[default]</flipsound><bgsound></bgsound><righttoleft>0</righttoleft><hidesew>0</hi
desew><print>1</prin t><ad_title>axmag
publication</ad_title><ad_author>aXmag</ad_author><thumbnails>1</thumbnails><readmode>0</readmode><
sharebutton>1</shar
ebutton><controlbar>1</controlbar><aboutbutton>0</aboutbutton><logourl></logourl></aXmag>
```

You can see that I have modified the setting.xml, and if open the file in IE, it is like this:



Please add the following sentence in setting.xml before “</aXmag>” :

```
<downloadpdf>1</downloadpdf><pdfurl>http://www.your_website.com/your_pdf.pdf</pdfurl>
```

```
- <aXmag information="aXmag PDF to Flash page flipping magazine">
  <pagewidth>400</pagewidth>
  <pageheight>600</pageheight>
  <pagecount>40</pagecount>
  <pagedir>Files</pagedir>
  <logo>axmag</logo>
  <flipsound>[default]</flipsound>
  <bgsound />
  <righttoleft>0</righttoleft>
  <hidesew>0</hidesew>
  <print>1</print>
  <ad_title>axmag publication</ad_title>
  <ad_author>aXmag</ad_author>
  <thumbnails>1</thumbnails>
  <readmode>0</readmode>
  <sharebutton>1</sharebutton>
  <controlbar>1</controlbar>
  <aboutbutton>0</aboutbutton>
  <logourl />
  <downloadpdf>1</downloadpdf>
  <pdfurl>http://www.axmag.com/download/UserGuide.pdf</pdfurl>
</aXmag>
```

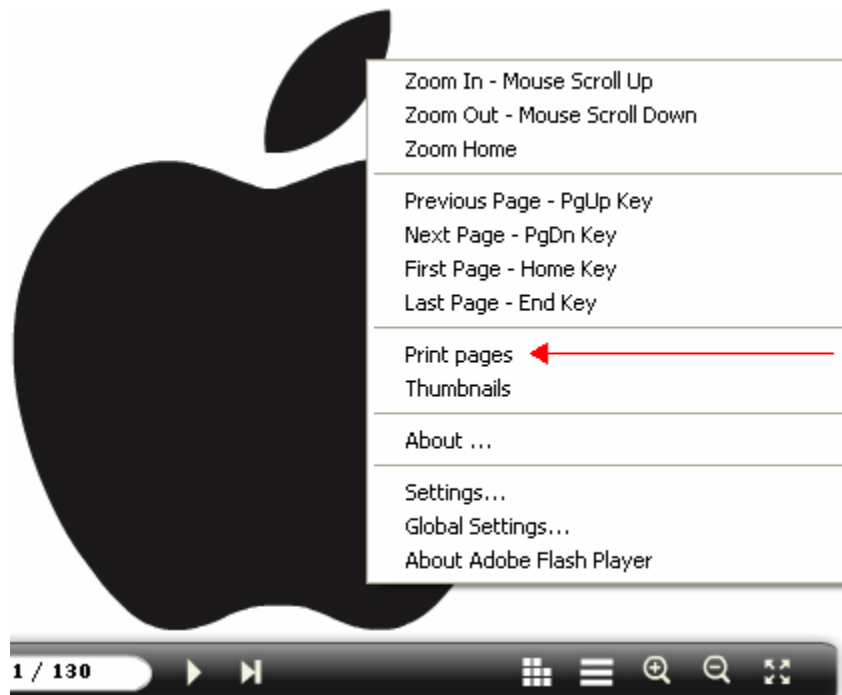
Save the setting.xml in Notepad then go open index.html, this time you can click on the button to download the correct PDF file now:



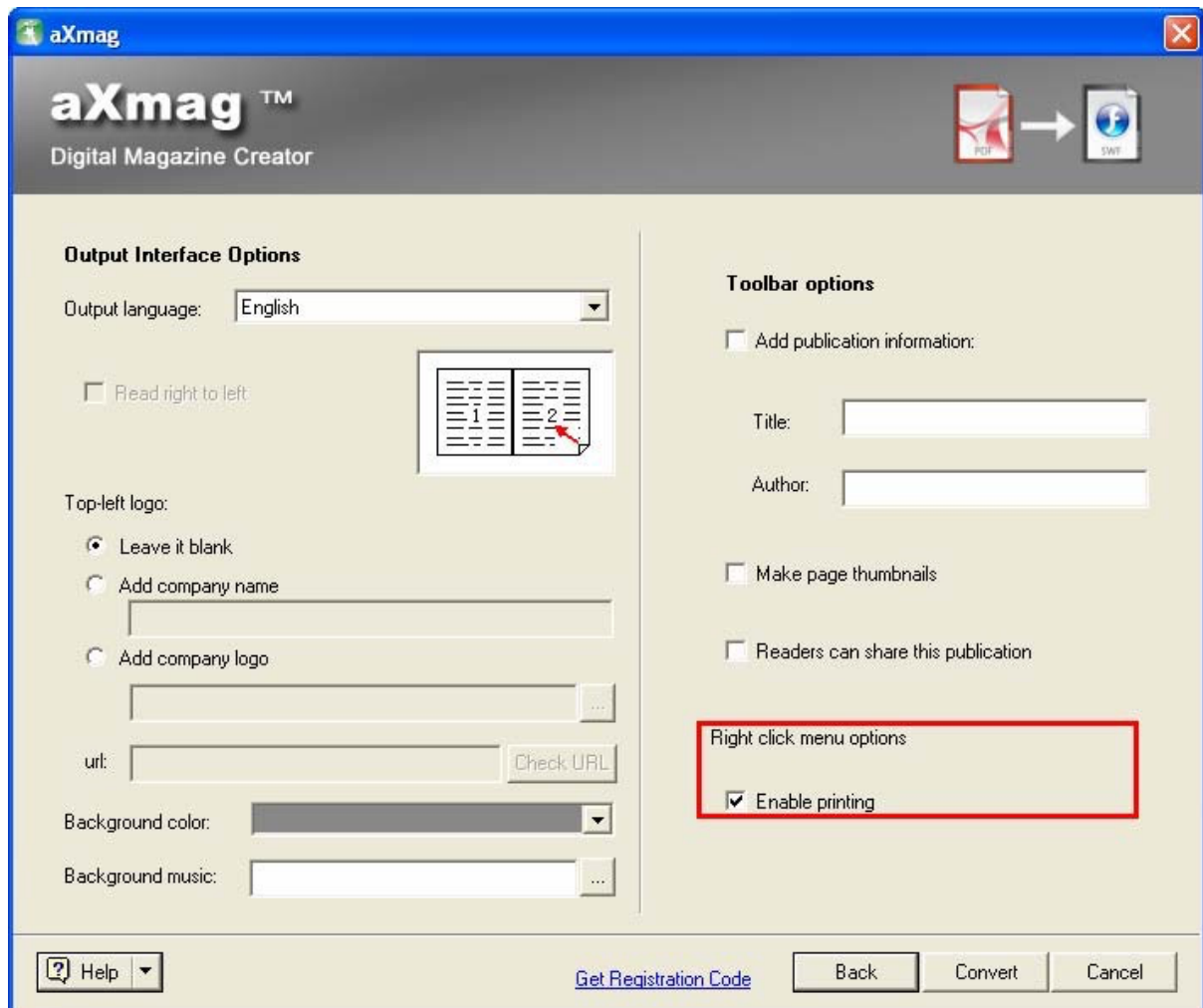
Please make sure to upload the whole publication to your server then test the link, for more information about testing the links locally, please refer to: [http://www.axmag.com/manual/PC/Print\\_Save.htm](http://www.axmag.com/manual/PC/Print_Save.htm)

## Print Pages

After conversion, open axmag publication and right click on the page which you want to print, find "Print pages" and click it to continue:



You can enable printing in settings so that after conversion you can use the print menu to print the page out.



**Important:**

The functioned print feature is printing the SWF pages but not the real PDF pages, in this case It is suggested to download the PDF instead of printing SWF pages so that you can get the best layout from original PDF.

**More information please find in the link below:**

<http://www.axmag.com/manual/>