

Cucumber Report

13-Jun-2023, 5:41:56 am

Start : Jun 13, 5:41:20.454 am

End : Jun 13, 5:41:54.320 am

Duration : 33.866 s

Features

Scenarios

Steps

PASSED - 1

FAILED - 1

SKIPPED - 0

PASSED - 3

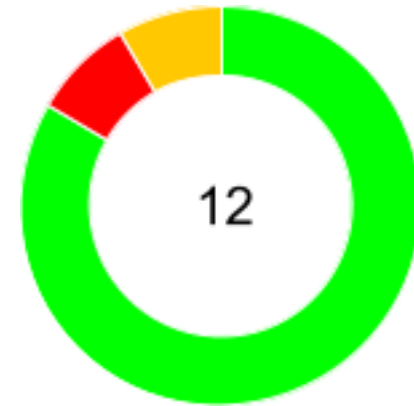
FAILED - 1

SKIPPED - 0

PASSED - 10

FAILED - 1

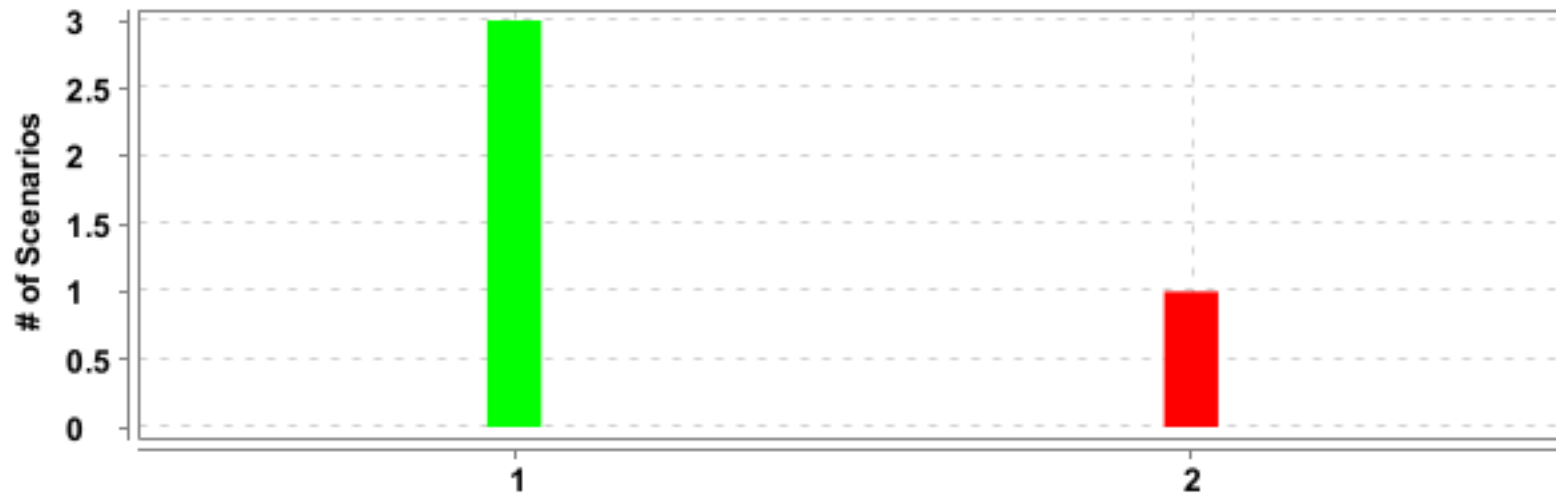
SKIPPED - 1



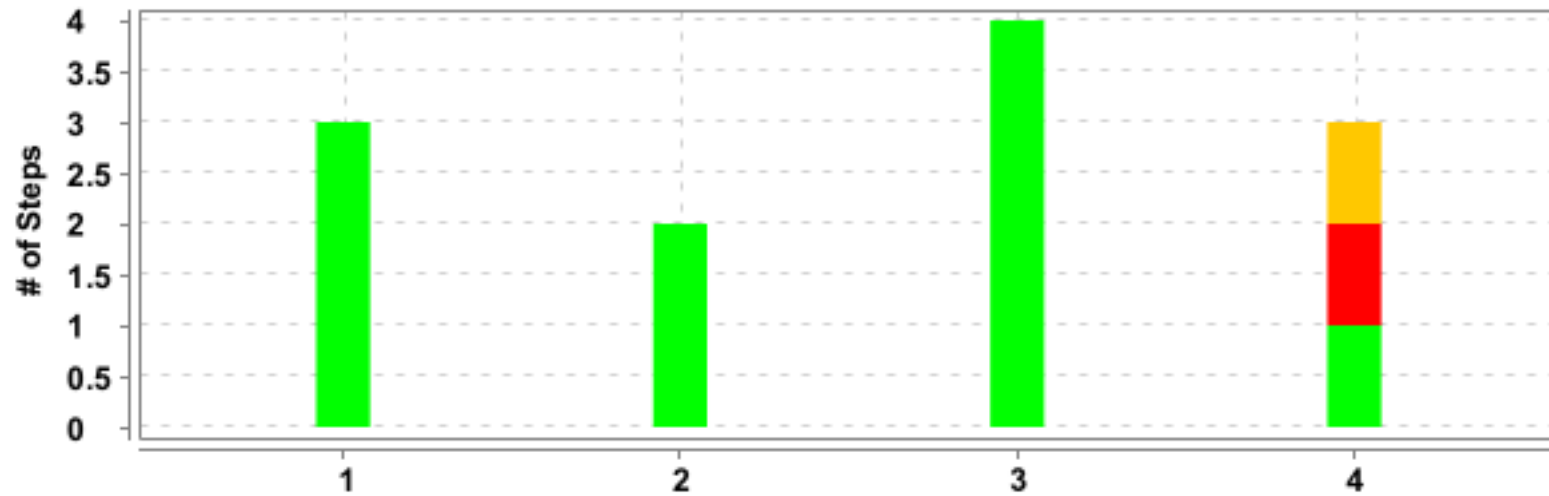
Feature		Scenario				Step			
Name	Duration	T	P	F	S	T	P	F	S
<u>Login page feature</u>	23.307 s	3	3	0	0	9	9	0	0
<u>search product</u>	10.542 s	1	0	1	0	3	1	1	1

#	Feature Name	Scenario Name
1	<u>search product</u>	<u>search functionality</u>

TAG	Scenario				Feature			
Name	T	P	F	S	T	P	F	S
@smoke	1	1	0	0	1	1	0	0
@regression	1	1	0	0	1	1	0	0
@functional	2	1	1	0	2	1	1	0





#	Feature Name	T	P	F	S	Duration
1	<u>Login page feature</u>	3	3	0	0	23.307 s
2	<u>search product</u>	1	0	1	0	10.542 s

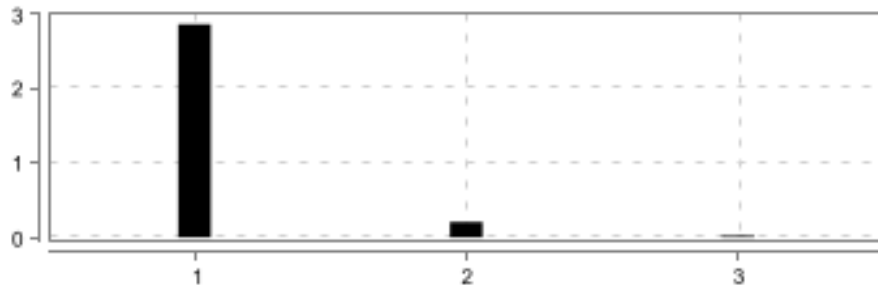



#	Feature Name	Scenario Name	T	P	F	S	Duration
1	<u>Login page feature</u>	<u>Login page title</u>	3	3	0	0	7.672 s
2		<u>Verify cart section is display</u>	2	2	0	0	6.270 s
3		<u>Login to application</u>	4	4	0	0	9.318 s
4	<u>search product</u>	<u>search functionality</u>	3	1	1	1	10.542 s

Login page feature

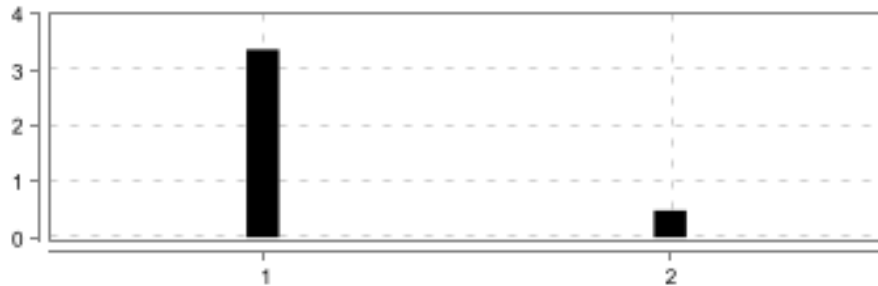

PASSED	DURATION - 23.307 s	Scenarios		Steps	
/ 5:41:20.454 am // 5:41:43.761 am /		Total - 3		Total - 9	
		Pass - 3		Pass - 9	
		Fail - 0		Fail - 0	
		Skip - 0		Skip - 0	

Login page title

<div>PASSED</div> <div>DURATION - 7.672 s</div>	 <table border="1"><thead><tr><th>Scenario</th><th>Pass</th><th>Fail</th><th>Skip</th></tr></thead><tbody><tr><td>1</td><td>3</td><td>0</td><td>0</td></tr><tr><td>2</td><td>0</td><td>1</td><td>0</td></tr><tr><td>3</td><td>0</td><td>0</td><td>1</td></tr></tbody></table>	Scenario	Pass	Fail	Skip	1	3	0	0	2	0	1	0	3	0	0	1	Steps	
Scenario		Pass	Fail	Skip															
1		3	0	0															
2		0	1	0															
3	0	0	1																
/ 5:41:20.464 am // 5:41:28.136 am /	Total - 3																		
Login page feature	Pass - 3																		
@smoke	Fail - 0																		
		Skip - 0																	

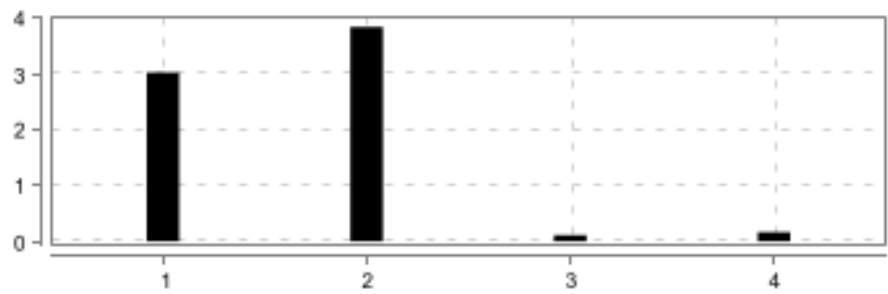

#	Step / Hook Details	Status	Duration
1	Given user is at the landing page	PASSED	2.862 s
2	When user get the title of page	PASSED	0.208 s
3	Then page title should have "Shopping"	PASSED	0.024 s

Verify cart section is display

<div>PASSED</div> <div>DURATION - 6.270 s</div>	<div></div>	Steps	<div></div>
/ 5:41:28.160 am // 5:41:34.430 am /		Total - 2	
Login page feature		Pass - 2	
@regression		Fail - 0	
		Skip - 0	



#	Step / Hook Details	Status	Duration
1	Given user is at the landing page	PASSED	3.367 s
2	Then cart icon should get display	PASSED	0.482 s

Login to application

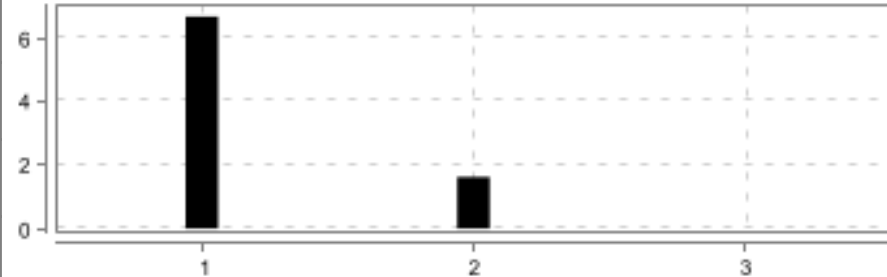

PASSED	DURATION - 9.318 s		Steps Total - 4 Pass - 4 Fail - 0 Skip - 0	
/ 5:41:34.443 am // 5:41:43.761 am /				
Login page feature				
@functional				

#	Step / Hook Details	Status	Duration
1	Given user is at the landing page	PASSED	3.027 s
2	When user enters the username as "8176867662"	PASSED	3.843 s
3	And user enters the password as "123456"	PASSED	0.112 s
4	And user confirm the signin	PASSED	0.165 s


search product

FAILED		DURATION - 10.542 s		Scenarios Total - 1 Pass - 0 Fail - 1 Skip - 0		Steps Total - 3 Pass - 1 Fail - 1 Skip - 1			
/ 5:41:43.778 am // 5:41:54.320 am /									

search functionality

<div>FAILED</div> <div>DURATION - 10.542 s</div>		<div></div>	<div>Steps</div> <div>Total - 3</div> <div>Pass - 1</div> <div>Fail - 1</div> <div>Skip - 1</div>	<div></div>
/ 5:41:43.778 am // 5:41:54.320 am /				
search product				
@functional				

#	Step / Hook Details	Status	Duration
1	Given user is already logged in with "8176867662" and "123456"	PASSED	6.671 s
2	When user the text "mobile phone" and search <pre>org.openqa.selenium.NoSuchElementException: no such element: Unable to locate element: {"method":"xpath","selector":"///*[@id='twotabsearchtextbox']"} (Session info: chrome=114.0.5735.110) For documentation on this error, please visit: https://selenium.dev/exceptions/#no_such_element Build info: version: '4.8.2', revision: '826dbfc730' System info: os.name: 'Windows 10', os.arch: 'amd64', os.version: '10.0', java.version: '17.0.3' Driver info: org.openqa.selenium.chrome.ChromeDriver Command: [51d8407e227876c0fe377620cea0f514, findElement {using=xpath, value=//*[@id='twotabsearchtextbox']}] Capabilities {acceptInsecureCerts: false, browserName: chrome, browserVersion: 114.0.5735.110, chrome: {chromedriverVersion: 114.0.5735.90 (386bc09e8f4f..., userDataDir: C:\Users\DELL\AppData\Local..., goog:chromeOptions: {debuggerAddress: localhost:51124}, networkConnectionEnabled: false, pageLoadStrategy: normal, platformName: WINDOWS, proxy: Proxy(), se:cdp: ws://localhost:51124/devtoo..., se:cdpVersion: 114.0.5735.110, setWindowRect: true, strictFileInteractability: false, timeouts: {implicit: 0, pageLoad: 300000, script: 30000}, unhandledPromptBehavior: dismiss and notify, webauthn:extension:credBlob: true, webauthn:extension:largeBlob: true, webauthn:extension:minPinLength: true, webauthn:extension:prf: true, webauthn:virtualAuthenticators: true} Session ID: 51d8407e227876c0fe377620cea0f514 at java.base/jdk.internal.reflect.NativeConstructorAccessorImpl.newInstance0(Native Method) at java.base/jdk.internal.reflect.NativeConstructorAccessorImpl.newInstance(NativeConstructorAccessorImpl.java:77) at java.base/jdk.internal.reflect.DelegatingConstructorAccessorImpl.newInstance(DelegatingConstructorAccessorImpl.java:45) at java.base/java.lang.reflect.Constructor.newInstanceWithCaller(Constructor.java:499) at java.base/java.lang.reflect.Constructor.newInstance(Constructor.java:480) at org.openqa.selenium.remote.codec.w3c.W3CHttpResponseCodec.createException(W3CHttpResponseCodec.java:200) at org.openqa.selenium.remote.codec.w3c.W3CHttpResponseCodec.decode(W3CHttpResponseCodec.java:133) at org.openqa.selenium.remote.codec.w3c.W3CHttpResponseCodec.decode(W3CHttpResponseCodec.java:53) at org.openqa.selenium.remote.HttpCommandExecutor.execute(HttpCommandExecutor.java:193) at org.openqa.selenium.remote.service.DriverCommandExecutor.invokeExecute(DriverCommandExecutor.java:183) at org.openqa.selenium.remote.service.DriverCommandExecutor.execute(DriverCommandExecutor.java:158) at org.openqa.selenium.remote.RemoteWebDriver.execute(RemoteWebDriver.java:543) at org.openqa.selenium.remote.ElementLocation\$ElementFinder\$2.findElement(ElementLocation.java:162) at org.openqa.selenium.remote.ElementLocation.findElement(ElementLocation.java:60) at org.openqa.selenium.remote.RemoteWebDriver.findElement(RemoteWebDriver.java:352) at org.openqa.selenium.remote.RemoteWebDriver.findElement(RemoteWebDriver.java:344) at pages.SearchProduct.enterProduct(SearchProduct.java:24) at parallel.SearchProductSteps.user_the_text_and_search(SearchProductSteps.java:32)</pre>	FAILED	1.627 s

#	Step / Hook Details	Status	Duration
	at ?.user the text "mobile phone" and search(file:///F:/Desktop/VimanNagar/May%2021/KatrajBDDSeleniumTestNGFramework/src/test/resources/parallel/SearchProduct.feature:5) * Not displayable characters are replaced by '?'. 3 Then mobile phone should get display		
		SKIPPED	0.000 s
	AFTER - parallel.AppHooks.tearDown(io.cucumber.java.Scenario)	PASSED	0.211 s
	search_functionality		
	 The screenshot shows the Amazon mobile app interface. At the top, there's a search bar with the text 'mobile phone' entered. Below the search bar, there are several product listings with images and prices. The interface is in a mobile-optimized layout with a dark header and a light background for the product listings.		