



Summary

Overview

Details

Stat

All

Grade

All

Purpose

All

BANK LOAN REPORT | SUMMARY

Total Loan Applications

38.6K

MTD 4.31K MoM 6.91%

Total Funded Amount

\$435.8M

MTD \$54.0M MoM 13.04%

Total Amount Received

\$473.1M

MTD \$58.1M MoM 15.84%

Avg Interest Rate

12.0%

MTD 12.4% MoM 3.47%

Avg DTI

13.3%

MTD 13.7% MoM 2.73%

Secure Loan Issued



Secure Loan Applications

33.24K

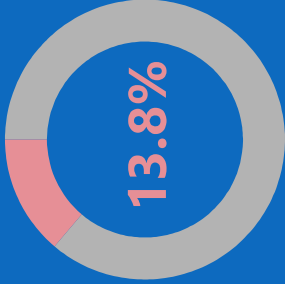
Secure Loan Funded Amount

\$370.22M

Secure Loan Received Amount

\$435.79M

Risky Loan Issued



Risky Loan Applications

5.33K

Risky Loan Funded Amount

\$65.53M

Risky Loan Received Amount

\$37.28M

LOAN STATUS

Loan_status	Total Loan Applications	Total Funded Amount	Total Amount Received	MTD Funded Amount	MTD Total Amount Received	AVG Interest Rate	Avg DTI
Current	1098	\$18,866,500	\$24,199,914	\$3,946,625	\$4,934,318	15.10%	14.72%
Charged Off	5333	\$65,532,225	\$37,284,763	\$8,732,775	\$5,324,211	13.88%	14.00%
Fully Paid	32145	\$351,358,350	\$411,586,256	\$41,302,025	\$47,815,851	11.64%	13.17%
Grand Total	38576	\$435,757,075	\$473,070,933	\$53,981,425	\$58,074,380	12.05%	13.33%



Summary

Overview

Details

Select Measure

Total Loan Applic...

Stat

All

Grade

All

Secure v Risky Loan

All

BANK LOAN REPORT | OVERVIEW

Total Loan Applications

38.6K

MTD 4.31K MoM 6.91%

Total Funded Amount

\$435.8M

MTD \$54.0M MoM 13.04%

Total Amount Received

\$473.1M

MTD \$58.1M MoM 15.84%

Avg Interest Rate

12.0%

MTD 12.4% MoM 3.47%

Avg DTI

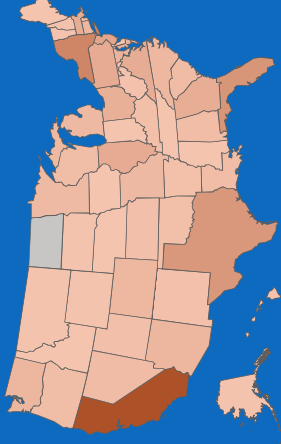
13.3%

MTD 13.7% MoM 2.73%

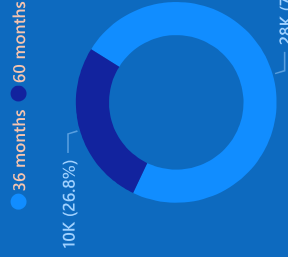
Total Loan Applications by Month



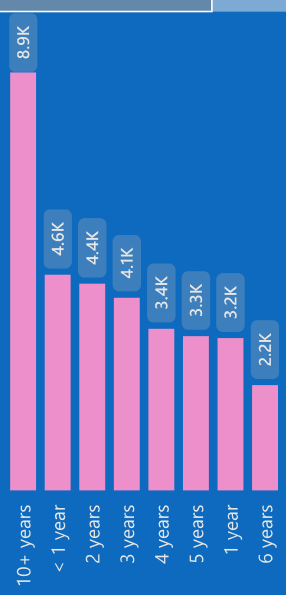
Total Loan Applications by State



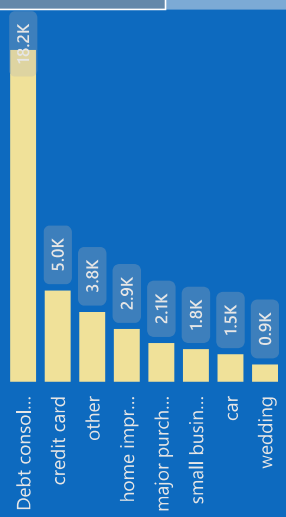
Total Loan Applications by Term




Total Loan Applications by Employee Length



Total Loan Applications by Purpose



Total Loan Applications by Home_Ownership





Summary

Overview

Details

State

All

Grade

All

Secure v Risky Loan

All

BANK LOAN REPORT | DETAILS

Total Loan Applications

38.6K

MTD

4.31K

MoM

6.91%

Total Funded Amount

\$435.8M

MTD

\$54.0M

MoM

13.04%

Total Amount Received

\$473.1M

MTD

\$58.1M

MoM

15.84%

Avg Interest Rate

12.0%

MTD

12.4%

MoM

3.47%

Avg DTI

13.3%

MTD

13.7%

MoM

2.73%

Id	Purpose	Home Ownership	Grade	Sub Grade	Issue Date	Total Funded Amount	Int Rate	Installment	Total Amount Received
632417	small business	OWN	F	F1	5/11/2021	\$35,000	0.20	932.17	\$10,430
653921	renewable_energy	MORTGAGE	D	D5	3/11/2021	\$35,000	0.16	851.51	\$39,846
668166	credit card	MORTGAGE	G	G2	2/11/2021	\$35,000	0.20	936.66	\$53,494
670409	Debt consolidation	RENT	F	F3	2/11/2021	\$35,000	0.19	907.73	\$49,122
672549	credit card	MORTGAGE	E	E3	2/11/2021	\$35,000	0.17	872.48	\$52,349
672680	Debt consolidation	OWN	E	E1	2/11/2021	\$35,000	0.16	858.59	\$35,479
673070	Debt consolidation	MORTGAGE	E	E4	2/11/2021	\$35,000	0.18	879.47	\$3,511
673667	credit card	MORTGAGE	D	D5	2/11/2021	\$35,000	0.16	851.51	\$41,509
674426	Debt consolidation	MORTGAGE	F	F1	3/11/2021	\$35,000	0.18	893.54	\$53,612
674448	Debt consolidation	MORTGAGE	G	G2	2/11/2021	\$35,000	0.20	936.66	\$56,199
674846	home improvement	MORTGAGE	C	C4	2/11/2021	\$35,000	0.14	1,192.83	\$41,819
674982	Debt consolidation	MORTGAGE	G	G4	2/11/2021	\$35,000	0.21	951.21	\$14,374
675763	home improvement	MORTGAGE	E	E4	2/11/2021	\$35,000	0.18	879.47	\$43,703
676268	Debt consolidation	MORTGAGE	C	C1	2/11/2021	\$35,000	0.13	1,173.91	\$41,341
676756	Debt consolidation	MORTGAGE	E	E3	2/11/2021	\$35,000	0.17	872.48	\$49,760
678088	home improvement	MORTGAGE	E	E4	3/11/2021	\$35,000	0.18	879.47	\$41,630
678292	Debt consolidation	MORTGAGE	E	E2	2/11/2021	\$35,000	0.17	865.52	\$45,468
678046	Debt consolidation	OWN	E	E1	2/11/2021	\$35,000	0.16	858.59	\$10,207