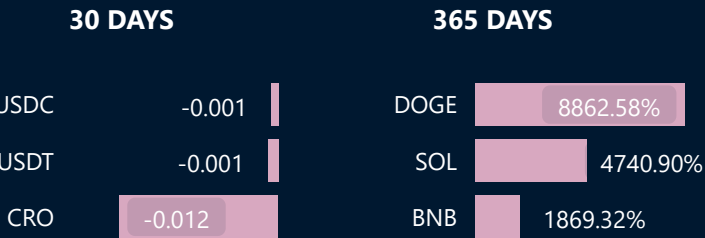


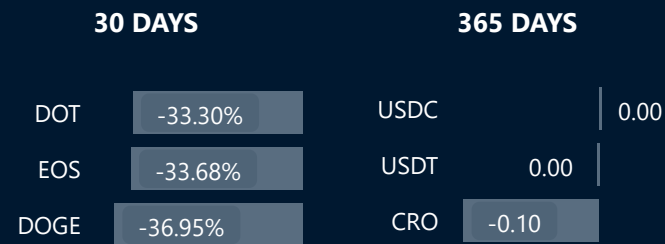


Symbol	Name	Final Price	% Chg -30	% Chg -365	365d High	% Chg(High)	Avg. Daily Vol.
AAVE	Aave	316.90	-13.3%		632.27	-49.88%	502.34
BNB	Binance Coin	320.93	-18.5%	1869.32%	675.68	-52.50%	626.98
BTC	Bitcoin	34,235.19	-4.5%	265.16%	63,503.46	-46.09%	10,906.33
ADA	Cardano	1.42	-15.5%	1247.68%	2.31	-38.59%	893.42
LINK	Chainlink	20.08	-27.1%	274.28%	52.20	-61.53%	692.36
ATOM	Cosmos	13.16	-12.8%	335.82%	29.44	-55.29%	296.34
CRO	Crypto.com Coin	0.12	-1.2%	-9.51%	0.25	-50.23%	50.04
DOGE	Dogecoin	0.23	-37.0%	8862.58%	0.68	-65.77%	432.63
EOS	EOS	3.88	-33.7%	48.68%	14.37	-72.97%	1,888.41
ETH	Ethereum	2,324.68	-14.4%	862.56%	4,168.70	-44.23%	7,057.06
MIOTA	IOTA	0.85	-31.9%	245.83%	2.53	-66.36%	56.73
LTC	Litecoin	138.99	-21.3%	216.14%	386.45	-64.04%	1,284.85
XMR	Monero	222.14	-18.5%	242.40%	483.58	-54.06%	163.75
XEM	NEM	0.13	-28.8%	199.59%	0.80	-83.20%	44.28
DOT	Polkadot	16.14	-33.3%		47.95	-66.33%	2,006.51
SOL	Solana	34.27	-19.0%	4740.90%	55.91	-38.71%	195.68
XLM	Stellar	0.26	-31.8%	262.07%	0.73	-64.36%	251.52
USDT	Tether	1.00	-0.1%	-0.01%	1.02	-1.97%	19,384.84
TRX	TRON	0.06	-16.2%	260.34%	0.16	-60.56%	945.94
UNI	Uniswap	22.40	-13.6%		43.16	-48.11%	1,061.55
USDC	USD Coin	1.00	-0.1%	0.09%	1.01	-1.03%	651.35
WBTC	Wrapped Bitcoin	34,189.37	-4.6%	261.23%	63,436.58	-46.10%	55.48
XRP	XRP	0.67	-29.6%	252.87%	1.84	-63.82%	1,260.30

BEST PERFORMERS



WORST PERFORMERS





Crypto
PRICE DATA

SYMBOL

DOT

NAME

Polkadot

Date

3/22/2020



4/7/2021



● Close Price ● Close Price (High) - Selectes Time ● Close Price (Low) - Selectes Time ● Close Price (30D MA)



16.14
Close Price (Final)

45.80
Close Price (High)

-33.3%
% Change (-30 Days)

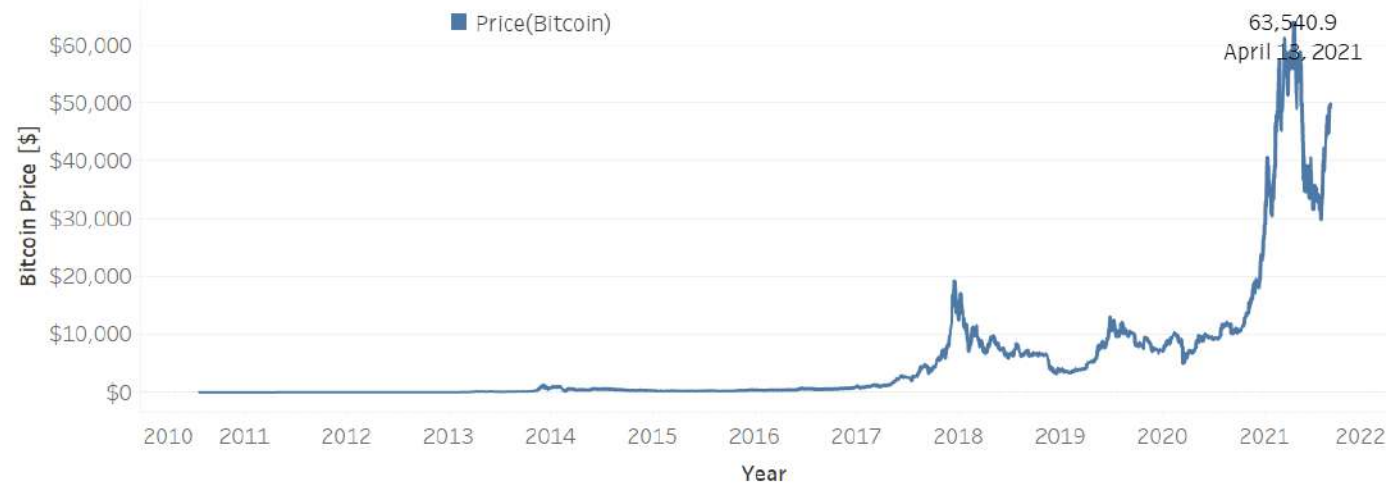
2.88
Close Price (Low)

1.75K
Average Daily Volume (m)

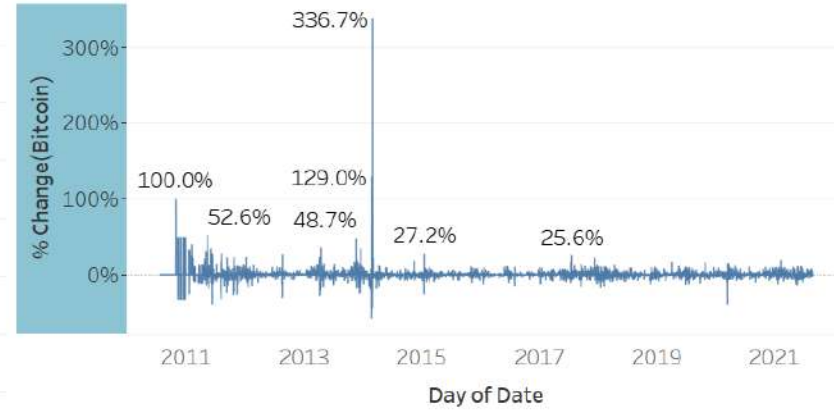
Date

Bitcoin

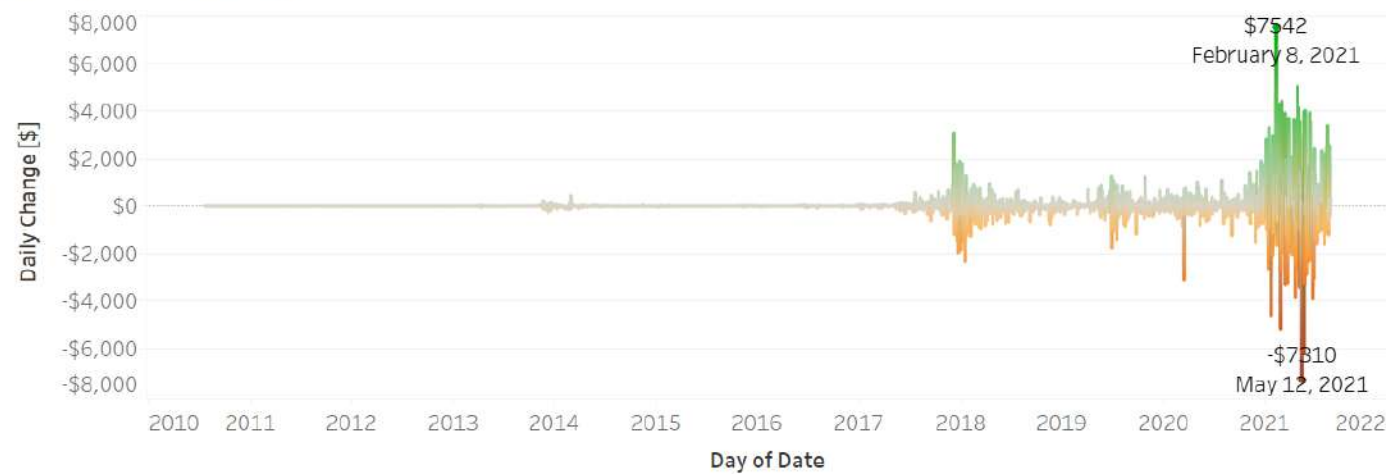
Price Timeline



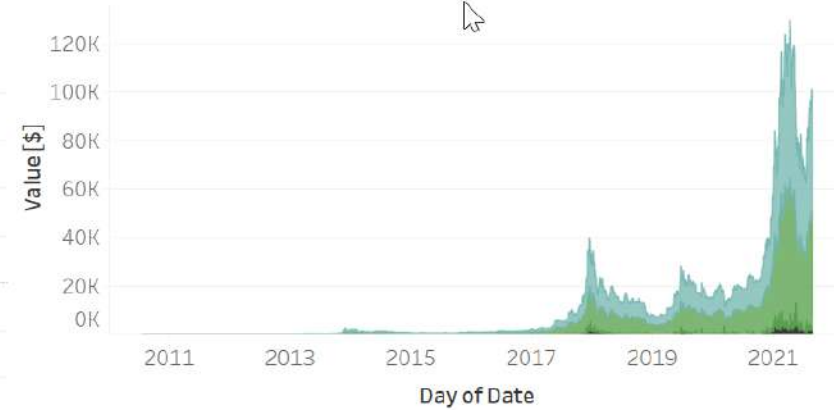
Daily Change in Percentage



Daily Price Change



Daily High and Low



Year of Date

