

Travel Enquiry page Project

❑ VINAY KRISHNA BHAT





Contents

01

**Home page & About Us
Section**

02

Packages & Services Section

03

Contact Section

04

**Responsive Design &
JavaScript Interactivity**



INTRODUCTION

- *The HTML and CSS code you've shared represents the structure and styling of a landing page for a travel-related website named "TRip KrO."*
- *The landing page has a navigation bar with links to various sections like Home, About, Packages, Services, and Contact.*
- *It also features a dark mode toggle and a logo with the text "TRip KrO."*
- *The landing page has a modern and clean design, utilizing a video background in the home section for a dynamic look.*
- *It's mobile-friendly due to the use of responsive design techniques.*
- *The color scheme is mainly based on shades of yellow and white, creating a visually appealing and easy-to-read interface.*
- *The use of Google Fonts ensures a polished and consistent typography style.*
- *The dark mode feature enhances user experience by providing an alternative color scheme.*

Overview

Title: "TRip KrO - Responsive Trip planner page "

Content:

Introduction to the Landing Page Structure.

Key Features:

Navigation bar with links.

Dark mode toggle.

Logo with the text "TRip KrO."

Home section with a video background and call-to-action button.

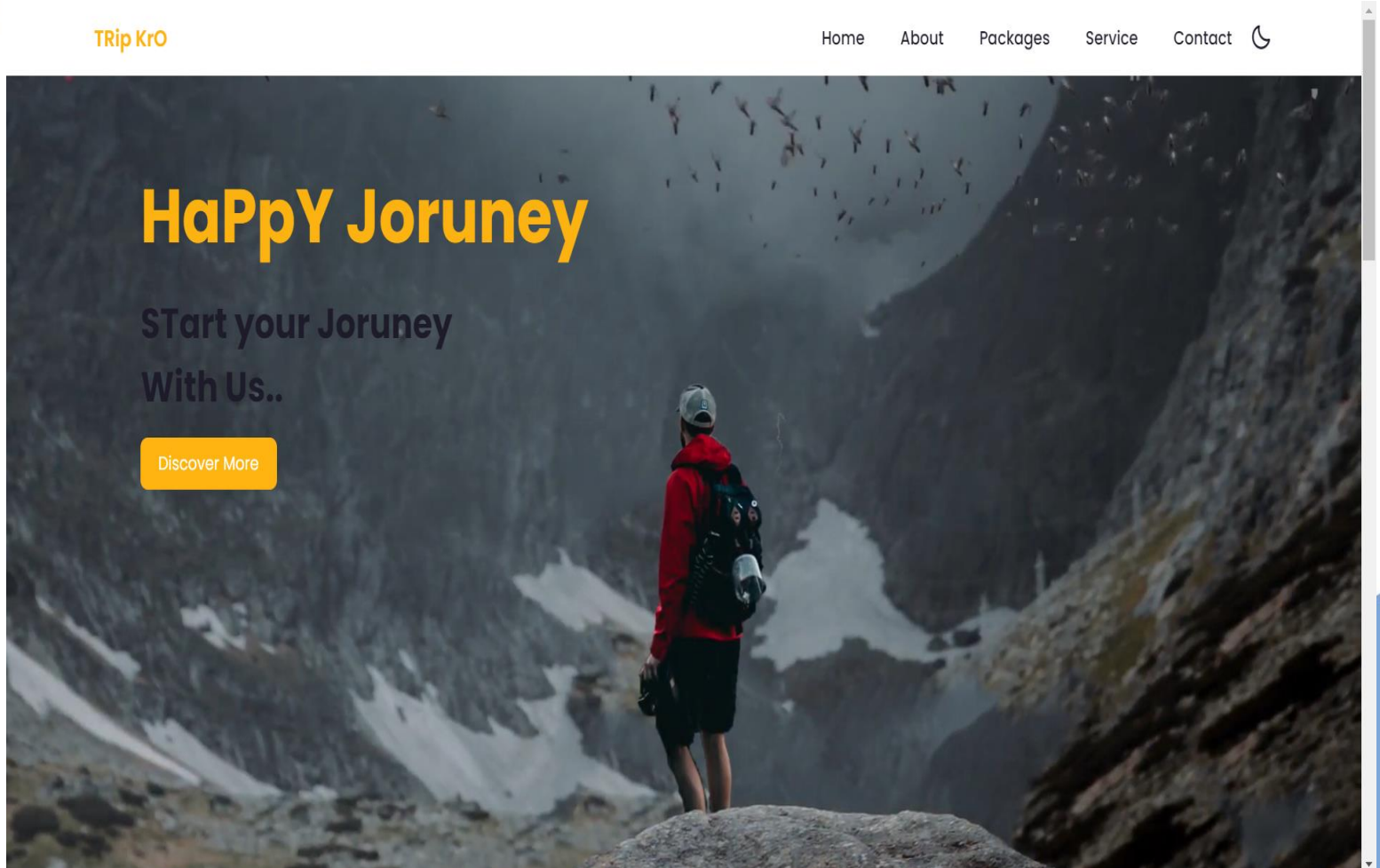


01

Home page & About Us Section



Home page



About Us Section

Title: "Adventure Awaits. Go Find It"

Introduction:

The "About Us" section presents a compelling narrative.

A captivating image is used to evoke a sense of adventure.

Key Points:

Visual Element:

Image of a captivating landscape, creating an immediate connection with the idea of adventure.

Call-to-Action:

Button with text "Learn More."

Visual:

Display the "About Us" section from the landing page, showcasing the image, heading, text, and the "Learn More" button.



Styling and Design Choices in "About Us" Section

CSS Styling Overview:

The "About Us" section is styled using CSS to enhance visual appeal and user experience.

Utilizes a grid layout for a balanced presentation.

Responsive design with a two-column layout for optimal display on different devices.

Emphasis on a clean and modern design.

Display snippets of CSS code along with the resulting visual impact on the "About Us" section.

Highlight the key styling elements:

- *Grid layout for a structured two-column design.*
- *Image styling for a visually pleasing appearance.*
- *Styling for text elements to maintain consistency.*

About Us page



About Us

Adventure Awaits. Go Find It

Travelling is an amazing way to learn a lot of things in life. A lot of people around the world travel every year to many places. Moreover, it is important to travel to humans. Some travel to learn more while some travel to take a break from their life.

[Learn More](#)



02

Packages & Services Section



Featured Packages Section

Overview:

- *The "Packages" section highlights the best travel packages of the week.*
- *A visually appealing presentation with images, package names, destination, cost, and a map icon for each package.*

Key Elements:

Heading:

- *"Packages - Best Packages of the Week"*
- *Individual Boxes:*
- *Image, Package Name, Destination, Cost, Map Icon.*

Visual:

- *Display screenshots of the "Packages" section, emphasizing the layout and presentation of each travel package.*

Styling and Design Choices in "Packages" Section

CSS Styling Overview:

- *The "Packages" section is styled using CSS to create visually appealing and informative package boxes.*
- *Utilizes a grid layout for responsive and flexible box arrangement.*
- *Attention to detail in box styling for consistency and aesthetics.*

Visual:

- *Display snippets of CSS code along with visuals of the styled "Packages" section.*

Highlight the key styling elements:

- *Grid layout (display: grid) for responsive and dynamic box arrangement.*
- *Box styling (margin, height, display, border-radius, box-shadow, padding) for a visually consistent presentation.*
- *Image styling (width, height, object-fit) for a controlled and visually appealing image display.*
- *Icon styling (position, background, border-radius, padding) for a visually striking map icon.*

Package page

Packages

Best packages of the week



Kashmir Package

Best Place

Rs.30000.00



Munnar Package

Best Place

Rs.12000.00



Netravati-Peak Package

Best Place

Rs.4200.00

Services Section

Overview:

The "Services" section emphasizes the outstanding food services provided by the website.

Presentation of services in visually appealing boxes, each containing an image, a title, and a brief description.

Key Elements:

Heading:

"Services - We Provide Best Food Services"

Individual Boxes:

Image, Service Title, Service Description.

Visual:

Display screenshots of the "Services" section, highlighting the layout and content of each service box.

Styling and Design Choices in "Services" Section

CSS Styling Overview:

- *The "Services" section is styled using CSS to create visually appealing and informative service boxes.*
- *Utilizes a grid layout for responsive and dynamic box arrangement.*
- *Attention to text alignment and styling for a clean and modern presentation.*

Visual:

- *Display snippets of CSS code along with visuals of the styled "Services" section.*

Highlight the key styling elements:

- *Grid layout (display: grid) for responsive and flexible box arrangement.*
- *Box styling (margin-top, text-align) for a visually consistent presentation.*
- *Image styling (width) for a controlled and visually appealing image display.*
- *Text styling (margin, color, font-weight) for a cohesive and engaging design.*

Service page

Services

We provide best food services



Best Experinces

Lorem ipsum dolor, sit amet consectetur
adipiscing elit. Sit ea fugiat esse tempore ipsum
temporibus.



Best Hotels

Lorem ipsum dolor, sit amet consectetur
adipiscing elit. Sit ea fugiat esse tempore ipsum
temporibus.



Foods

Lorem ipsum dolor, sit amet consectetur
adipiscing elit. Sit ea fugiat esse tempore ipsum
temporibus.

A cluster of hexagons in various shades of blue and teal, with one hexagon containing the number 03.

03

Contact Section

A small cluster of hexagons in shades of blue and teal, located in the bottom-right corner of the page.

Contact Section

Overview:

- *The "Contact" section provides various ways for users to connect, access menu links, and find quick links and contact information.*
- *Structured into different contact boxes, each serving a specific purpose.*

Key Elements:

- *Connect Box:*
- *"TRip Kro"*
- *"Connect With Us"*
- *Social media icons for Facebook, Twitter, and Instagram.*

Menu Links Box:

- *Menu links for Home, About, Menu, Service, and Contact.*
- *Quick Links Box:*
- *Quick links for Contact, Privacy Policy, Disclaimer, and Terms Of Use.*

Address Box:

- *Contact information with icons for map, phone, and email.*

Visual:

- *Display screenshots of the "Contact" section, emphasizing the layout and content of each contact box.*

Styling and Design Choices in "Contact" Section

CSS Styling Overview:

- *The "Contact" section is styled using CSS to create visually appealing and user-friendly contact boxes.*
- *Utilizes a grid layout for responsive and dynamic box arrangement.*
- *Attention to detail in text alignment, icon styling, and hover effects for enhanced user interaction.*

Visual:

- *Display snippets of CSS code along with visuals of the styled "Contact" section.*

Highlight the key styling elements:

- *Grid layout (display: grid) for responsive and flexible box arrangement.*
- *Social media icon styling (font-size, margin, color) for a visually appealing and interactive display.*
- *Link styling (color, hover) for improved readability and user interaction.*
- *Address box styling (flex-direction, margin, font-size) for a clean and organized presentation.*

Contact page

Let's Talk

Connect now

Register Now

TRip Kro

Connect With Us



Menu Links

Home
About
Menu
Service
Contact

Quick Links

Contact
Privacy Policy
Disclaimer
Terms Of Use

Contact

📍 005, Lorem ipsum dolor, sit amet consectetur, India
☎ +91 000 999 5555
✉ Example@email.com



04

Responsive Design & JavaScript Interactivity



Responsive Design Breakpoints

Title: "Responsive Design Strategies"

Overview:

- *The CSS includes media queries for three breakpoints to ensure a responsive design catering to various screen sizes.*

Key Breakpoints:

768px:

- *Adjusts section padding, displays the menu icon, and repositions the navbar for improved mobile experience.*

715px:

- *Modifies header padding, adjusts grid layout in the home and about sections, and reorders the about image for better mobile presentation.*

515px:

- *Alters the layout of the "Connect" section, adjusting the flex direction and margin for improved mobile responsiveness.*

450px:

- *Changes root font sizes to enhance readability on smaller screens, and adjusts padding in the home text section for improved spacing.*

Visual:

- *Display screenshots or visuals of the webpage at each breakpoint to showcase the responsive design.*

JavaScript Interactivity

Overview:

- *JavaScript is utilized to enhance user interaction and visual elements on the website.*

Key Functionalities:

Navbar Toggle:

- *Clicking the menu icon toggles the visibility of the navbar.*
- *Scroll events hide the navbar for a cleaner user interface.*

Dark Mode Toggle:

- *Clicking the dark mode icon toggles between dark and light modes.*
- *Applies the 'active' class to the body for styling changes.*

Scroll Reveal:

- *Implements the ScrollReveal library for smooth and animated content reveal on scroll.*
- *Specific elements such as home text, about sections, boxes, buttons, and contact boxes are revealed with a distance and duration effect.*

Visual:

- *Display snippets of JavaScript code alongside visuals demonstrating the interactive elements.*

Travel Packages Display

Overview:

- *The webpage showcases a collection of travel packages with images, details, and buttons for users to view more details.*

Key Features:


- *Each package card includes an image, title, duration, location, cost, and departure date.*
- *Consistent and visually appealing design with iconography for quick information.*
- *Interactive "View Details" buttons for users to explore each package further.*

Visual:

- *Include visuals of the webpage displaying the travel packages, highlighting the design and key details of each card.*

Travel Packages page

TRip Kro

[Home](#) [About](#) [Packages](#) [Service](#) [Contact](#) 

Places



Kedarnath Yatra

🕒 12 days 📍 Bangalore
💰 \$ 30000 📅 05/01/2024

[View Details](#)



Explore Darjiling

🕒 12 days 📍 Bangalore
💰 \$ 30000 📅 05/01/2024

[View Details](#)



Explore Wyanad

🕒 6 days 📍 Bangalor
💰 \$ 8000 📅 05/01/2024

[View Details](#)

Registration Form

Overview:

- *The webpage features a user registration form for travelers interested in the offered packages.*

Key Elements:

Form Fields:

- *First name, Last name, Email, Package selection, Date of birth, and Gender.*
- *Mobile number with pattern validation for a consistent format.*

Submit Button:

- *A "Register" button to submit the registration form.*

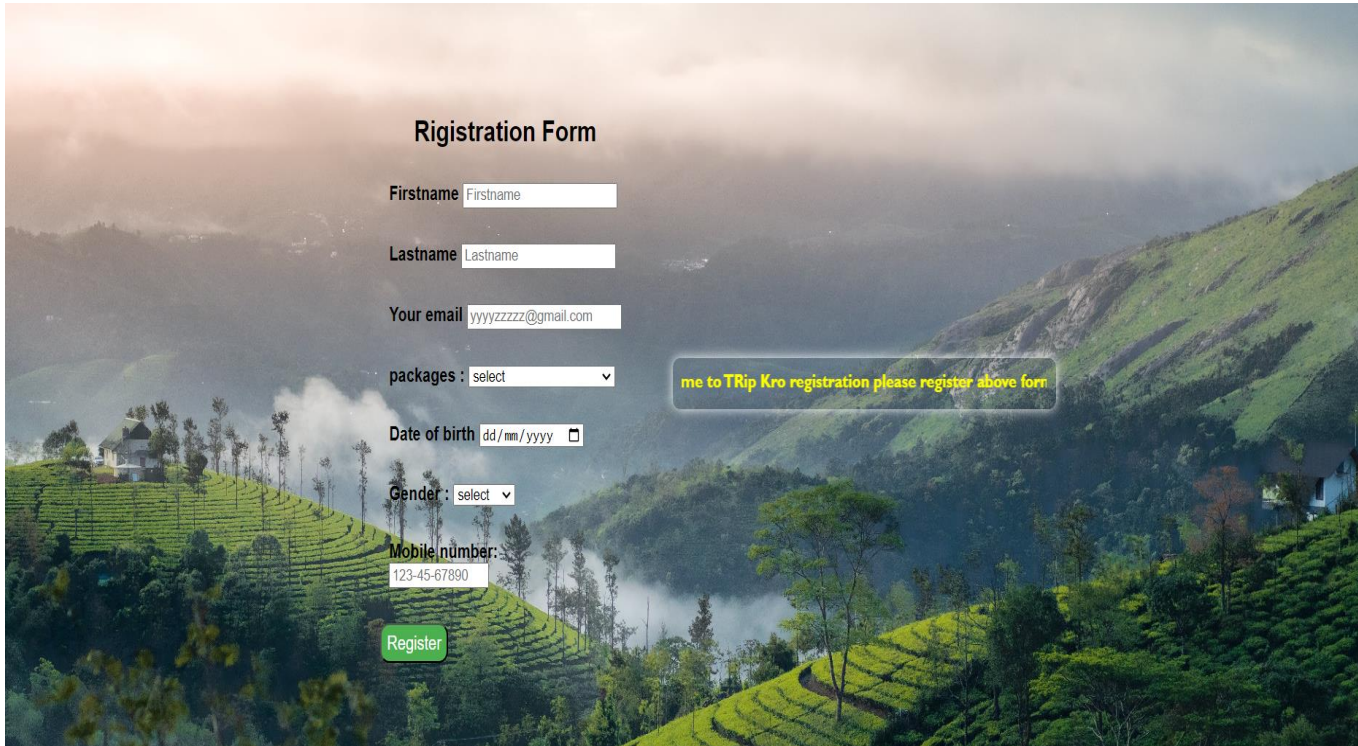
Marquee Announcement:

- *A scrolling marquee announces a welcome message and encourages users to register.*

Visual:

- *Include screenshots or visuals of the registration form and the marquee announcement.*

Registration page



Registration Form

Firstname

Lastname

Your email

packages :

Date of birth

Gender :

Mobile number:

me to TRip Kro registration please register above form



CONCLUSION

In conclusion, the presented webpage for TRip Kro seamlessly integrates design aesthetics and functionality, offering a user-friendly experience for potential travelers. The navigation bar ensures easy access to essential sections like home, about, packages, services, and contact, promoting a streamlined journey through the website. The incorporation of Box Icons adds visual appeal and modernity to the design.

TRip Kro's website effectively combines aesthetics, functionality, and user engagement, creating a compelling platform for individuals seeking memorable travel experiences. The thoughtful design elements and interactive features contribute to a positive and immersive online journey for potential travelers.

A decorative background featuring a cluster of hexagons in various shades of blue, teal, and grey. The hexagons are of different sizes and are arranged in a way that some overlap, creating a geometric pattern. The colors range from light blue to a darker blue, with some grey hexagons interspersed. The overall style is modern and minimalist.

THANK YOU