




Proof of Life Application Mock Up




Welcome Screen



Login Screen




Registration Screen




Scanning Screen

User will see the list of BLE Devices available in scanning



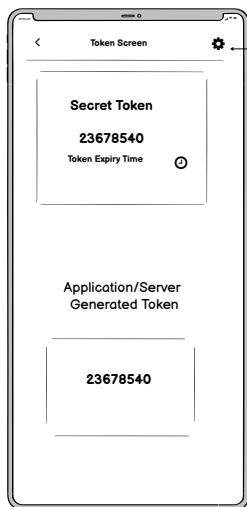
User List Screen

This Screen will show the list of User already registered. If no User is registered. The user s list will be empty




New user Registration

For new User Application will Send request to Firmware to scan the Finger Print Data and Send it after sucessfull Registration.



Token Validation Screen

Token will be validated in the this screen.
For Testing purpose
Application will be Showing in the UI
Both Firmware Generated Token & Application/Server
Generated Token



Setting Screen

In Setting screen,
User can manipulate the Firmware setting/Application Setting.