






HR Dashboard


Full Insights

Total Employee

**1,470**



Male
882
60%



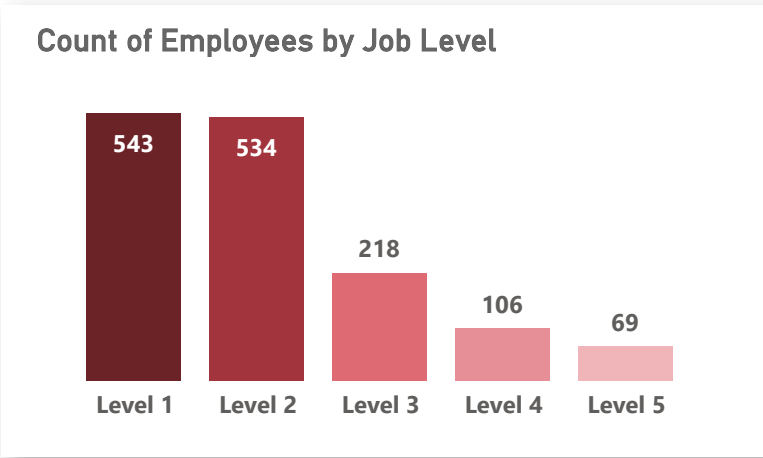
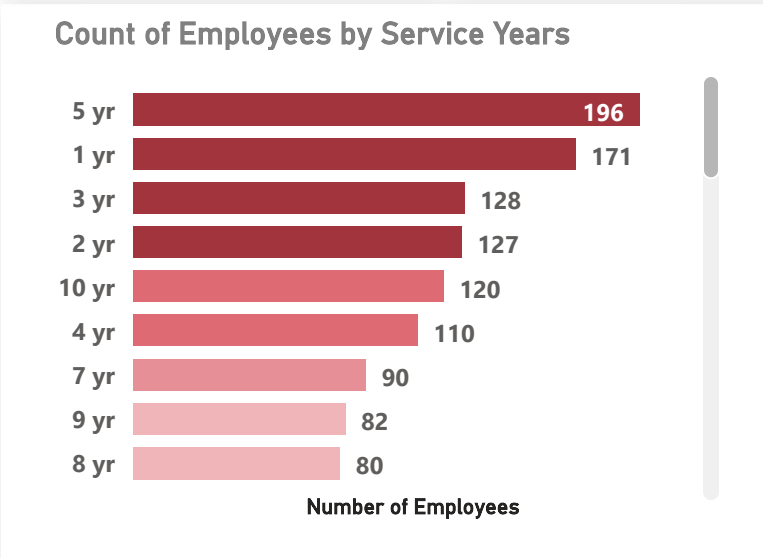
Female
588
40%

Due For Promotion

98
6.7%

Not Due

1372
93.3%



Select EducationField

☐ Human Resources

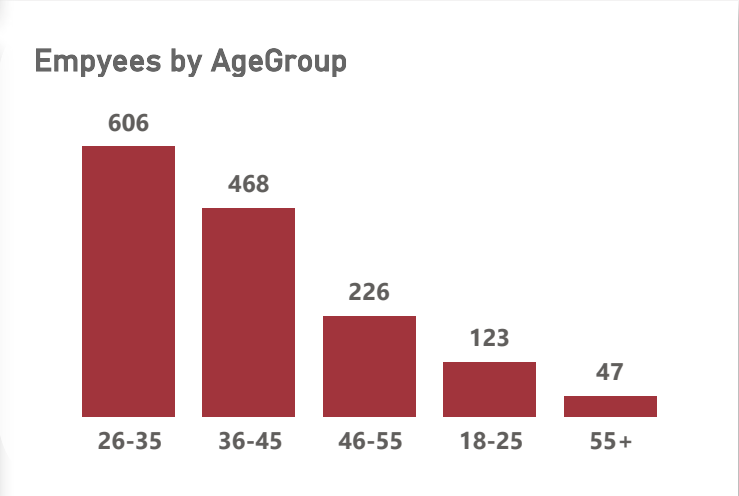
☐ Life Sciences

☐ Marketing

☐ Medical

☐ Other

☐ Technical Degree





Navigation

- Home
- Attrition
- Insights



HR Dashboard

Full Insights

Total Employee

1,470

Male

882

60%

Female

588

40%

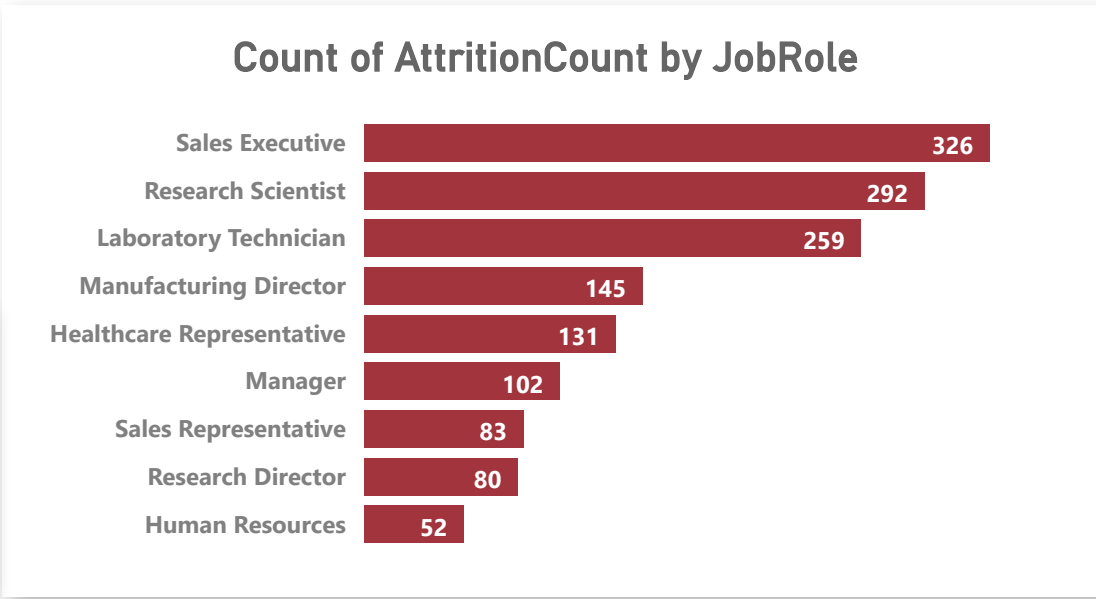
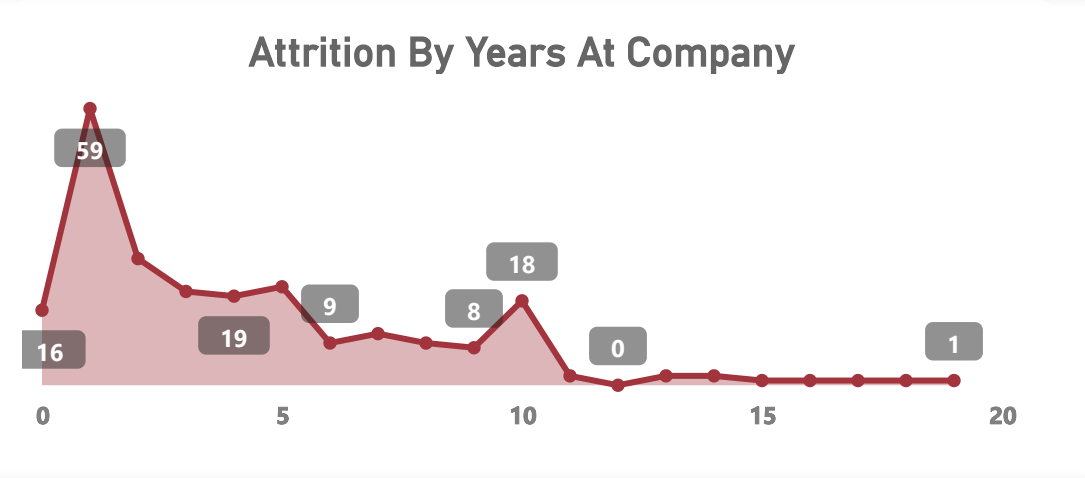
JobRole	1	2	3	4	Total
Healthcare Representative	2	2	1	4	9
Human Resources	5	2	3	2	12
Laboratory Technician	20	8	21	13	62
Manager	1	2	1	1	5
Manufacturing Director	2	2	4	2	10
Research Director	0	1	1	0	2
Research Scientist	13	10	15	9	47
Sales Executive	16	9	18	14	57
Sales Representative	7	10	9	7	33
Total	66	46	73	52	237

Attrition Rate

16.1%

Attrition Count

237





Navigation

● Home

● Attrition

● Insights



INSIGHTS

- Promotion opportunities in Life Sciences: 39 out of 606 employees (6.4%) are due for promotion.
- Promotion trends in Medical: 33 out of 464 employees (7.1%) are due for promotion.
- Age distribution in Life Sciences: 23 employees aged 55+ and 269 employees aged 26-35.
- Concern in Human Resource department: The only employee aged 55+ in HR has not been promoted.
- Successful promotion of 46-55 age group: All 44 employees in this range promoted in Life Sciences, 6 in Medical are still awaiting promotion.
- Attrition rates: Laboratory Technician (23.3%) and Sales Executive (17.5%).

- *vinayak shivanagutti*

