

Tableau Public - Tableau Project 1

FileDataWorksheetDashboardStoryAnalysisMapFormatServerWindowHelp

Tableau Desktop Public Edition

Buy Tableau

Show Me

Orders (Sample - Superst...

Search

Tables

Region

Row ID

Segment

Ship Date

Ship Mode

State

Sub-Category

Measure Names

Average Sales

Choose region Sales

Count of Customers:

Discount

No. of Orders:

No. of Products:

Profit

Quantity

Region Wise Max Sales

Region Wise Min Sales

Sales

Latitude (generated)

Longitude (generated)

Orders (Count)

Measure Values

Parameters

Choose Region

Columns

Rows

Primary

Total Sales:

Average Sales:

Count of Cust:

No. of Orders:

No. of Product:

Filters

Measure Names

Marks

Automatic

Color

Size

Text

Detail

Tooltip

Measure Values

Measure Values

AGG(Choose region Sale...

AGG(Average Sales)

AGG(Count of Customer...

AGG(No. of Orders)

AGG(No. of Products)

Edit Parameter [Choose Region]

Name

Choose Region

Properties

Data type

String

Display format

Central

Current value

Central

Value when workbook opens

Current value

Allowable values

All

List

Range

Value

Display As

Central

Central

East

East

South

South

West

West

Select

Select

Click to add

Fixed

When workbook opens

Add values from

Remove Selected

Cancel

OK

Choose Region

Central

Data Source

Sales Comparison by Region

Sales Comparison by Param...

Primary Category Wise sales

Secondary Category Wise sales

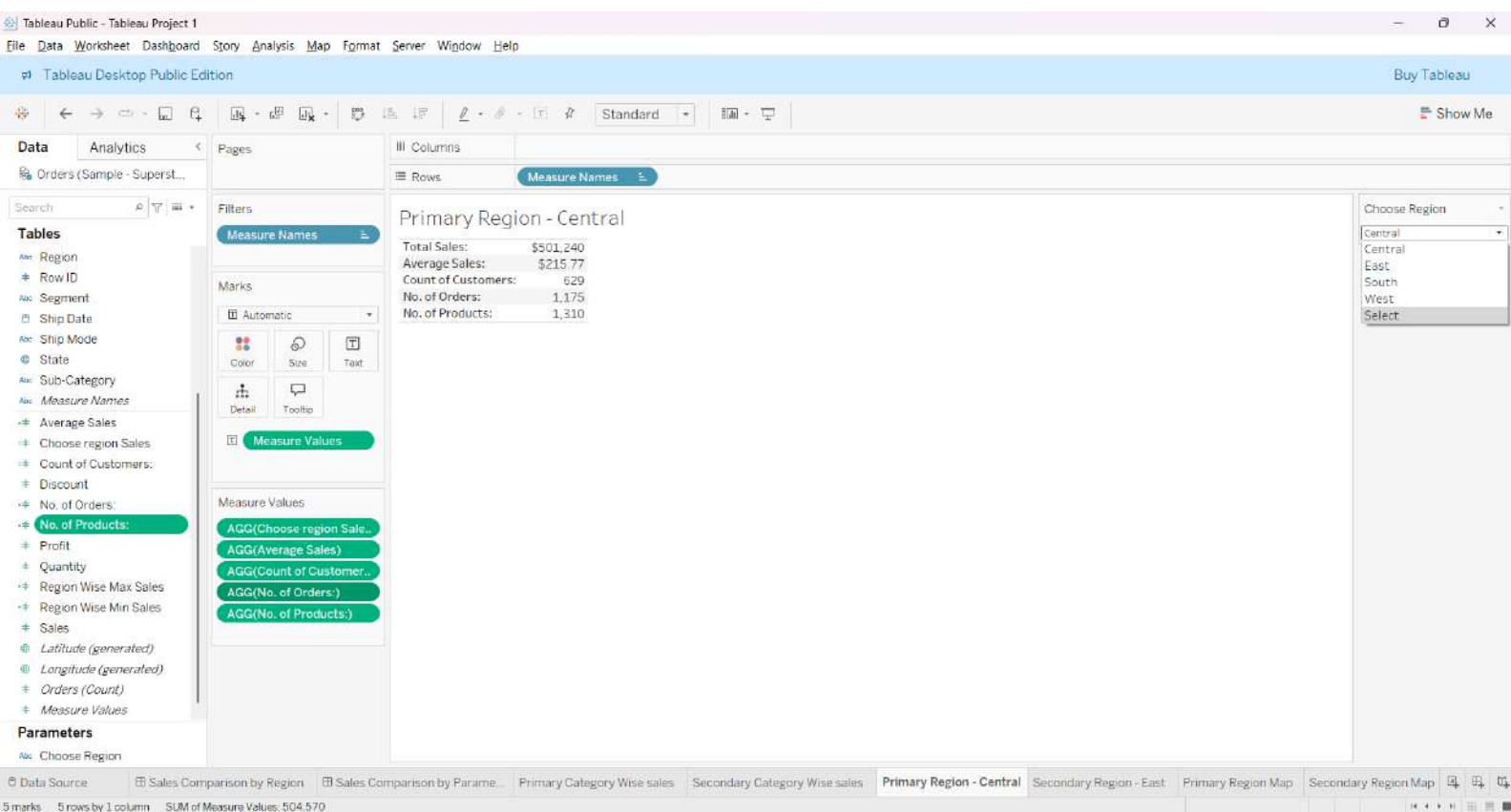
Primary Region - Central

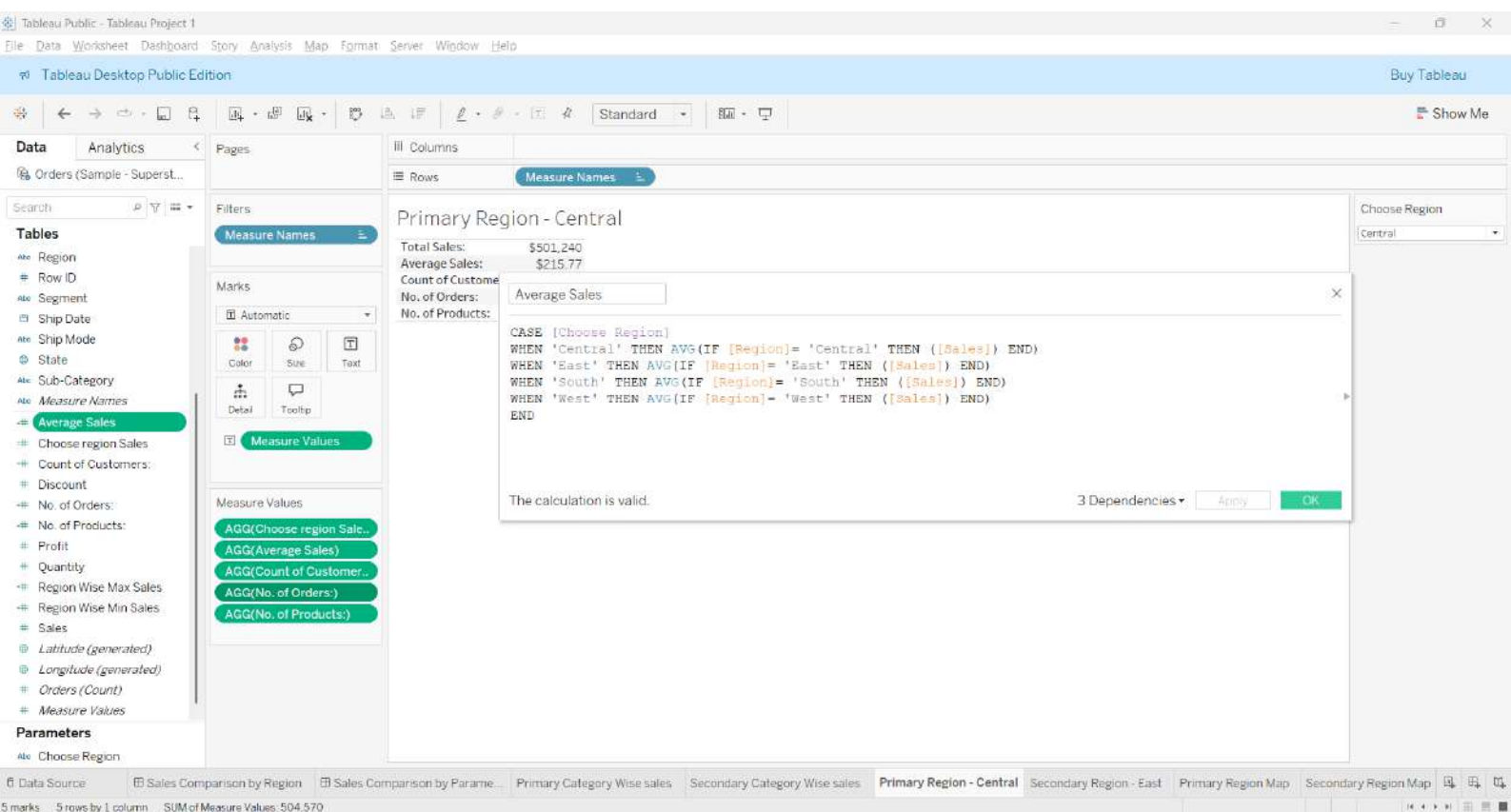
Secondary Region - East

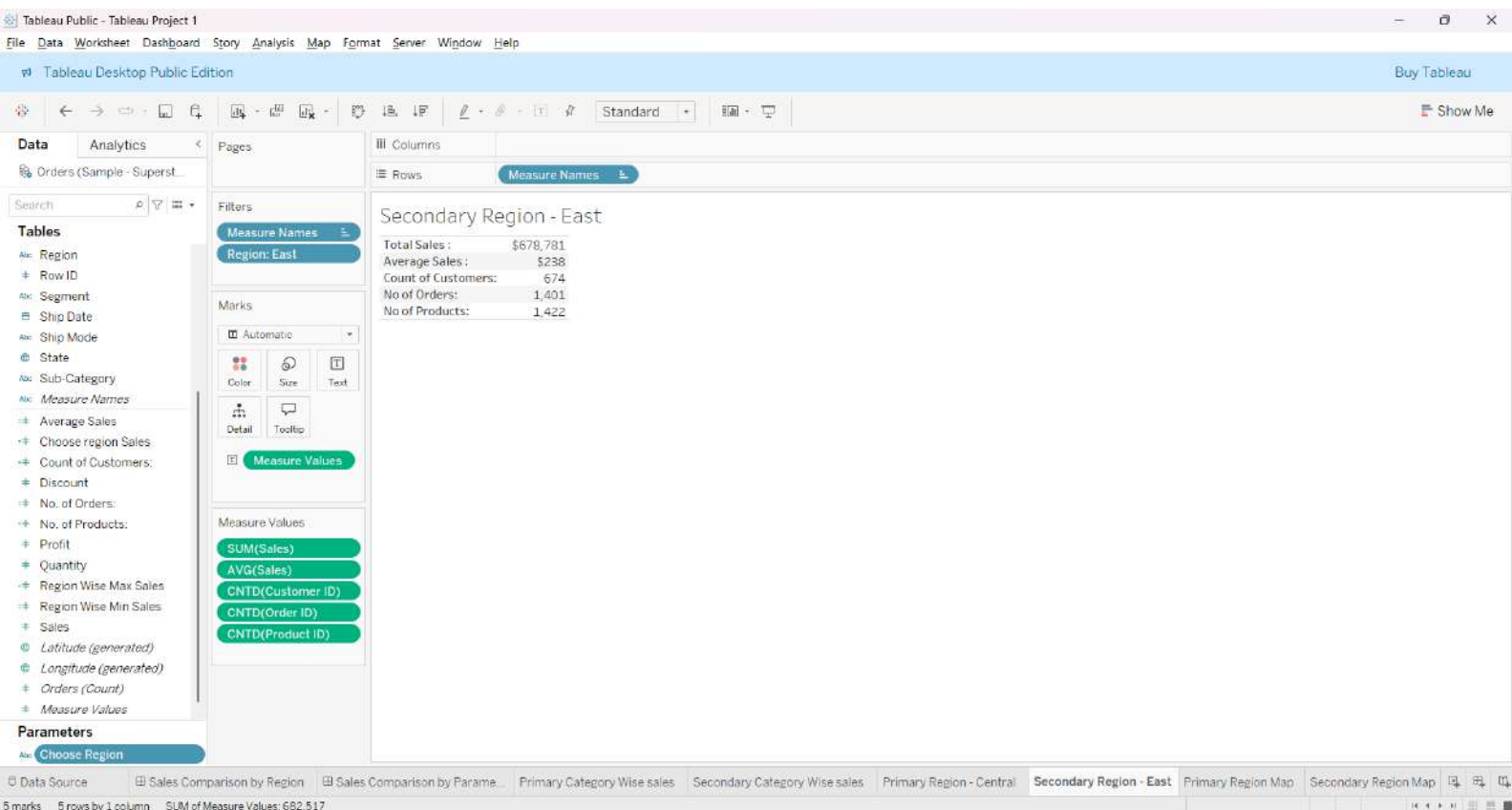
Primary Region Map

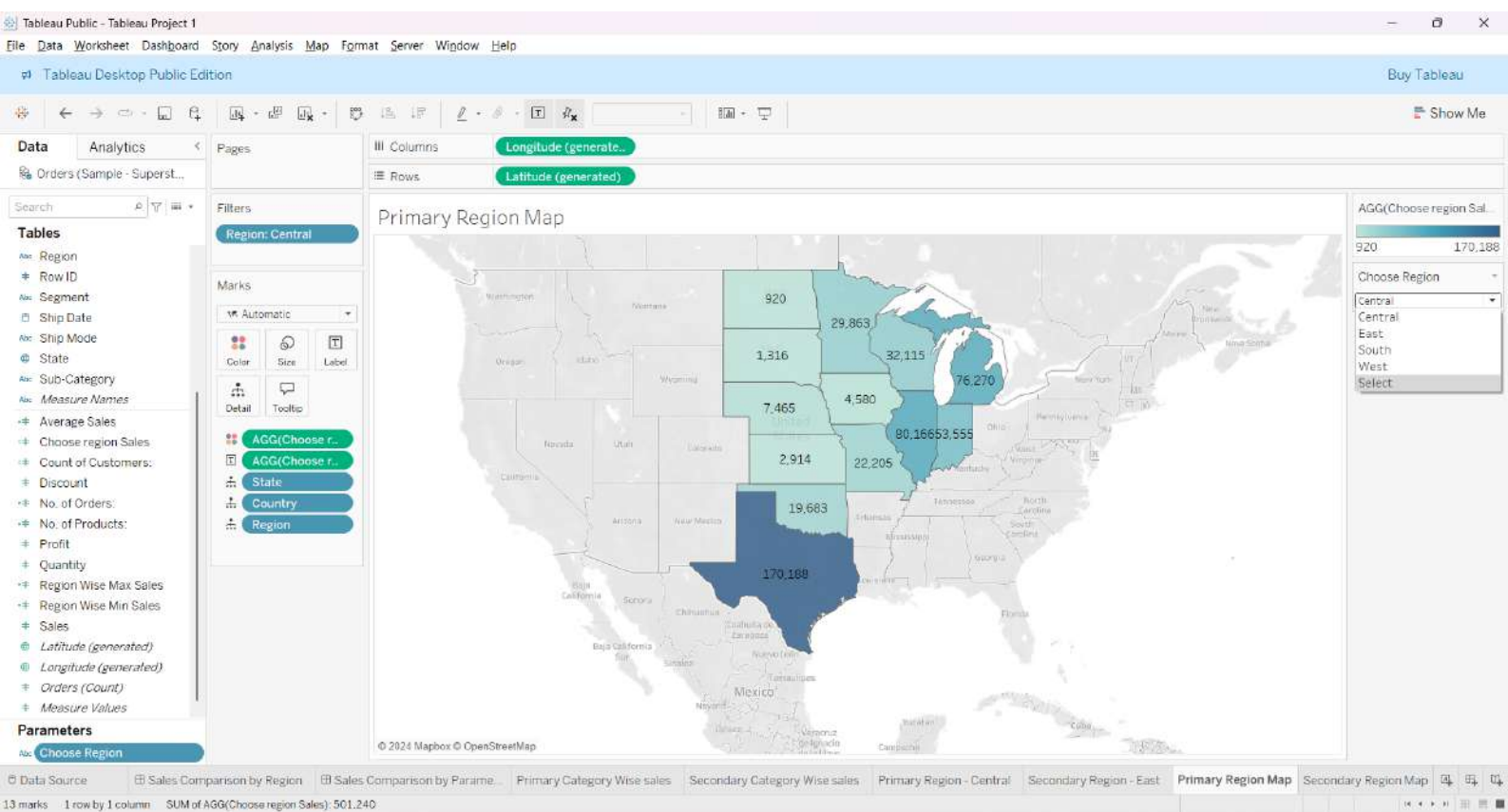
Secondary Region Map

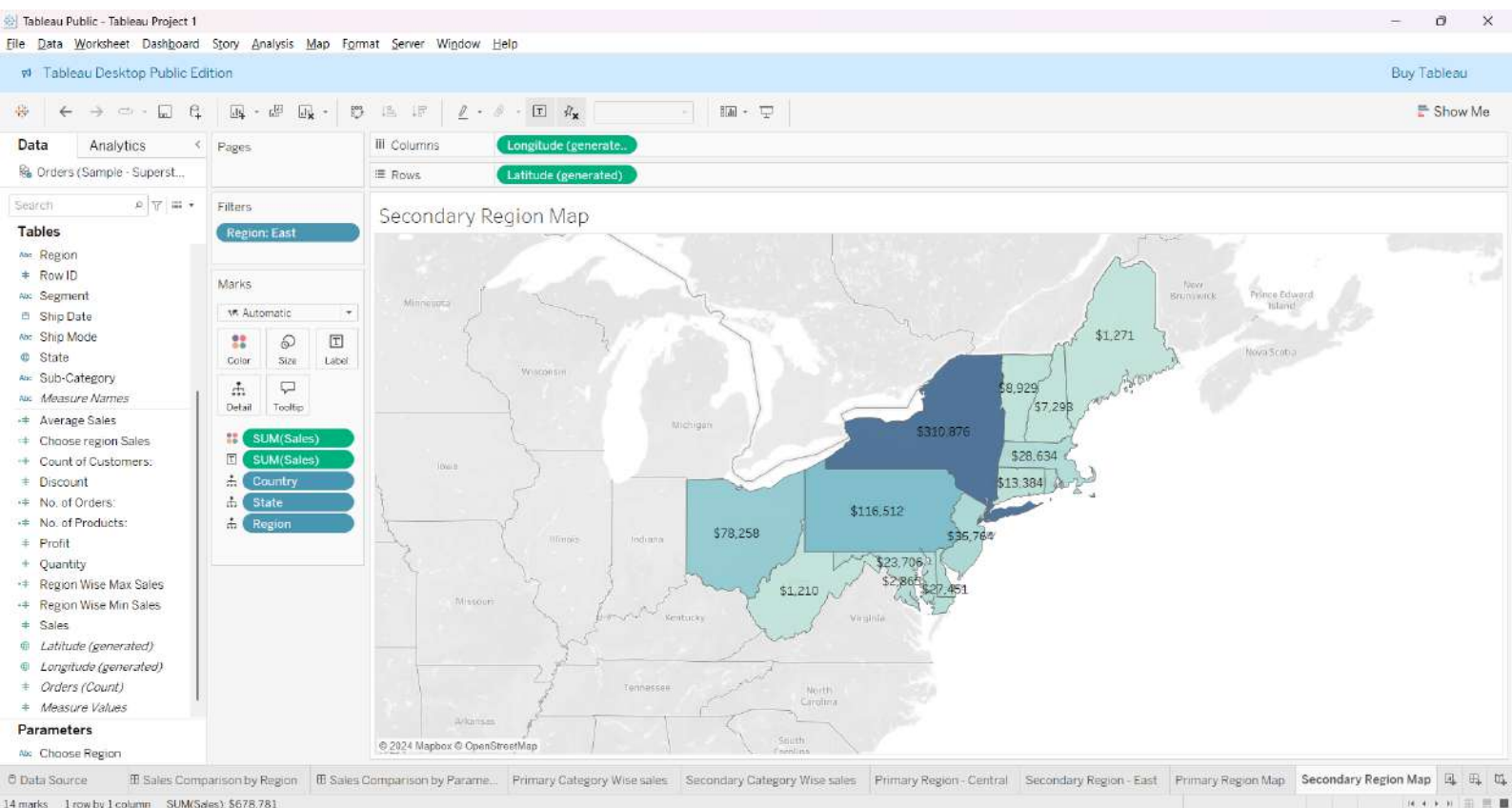
5 marks5 rows by 1 columnSUM of Measure Values: 504,570

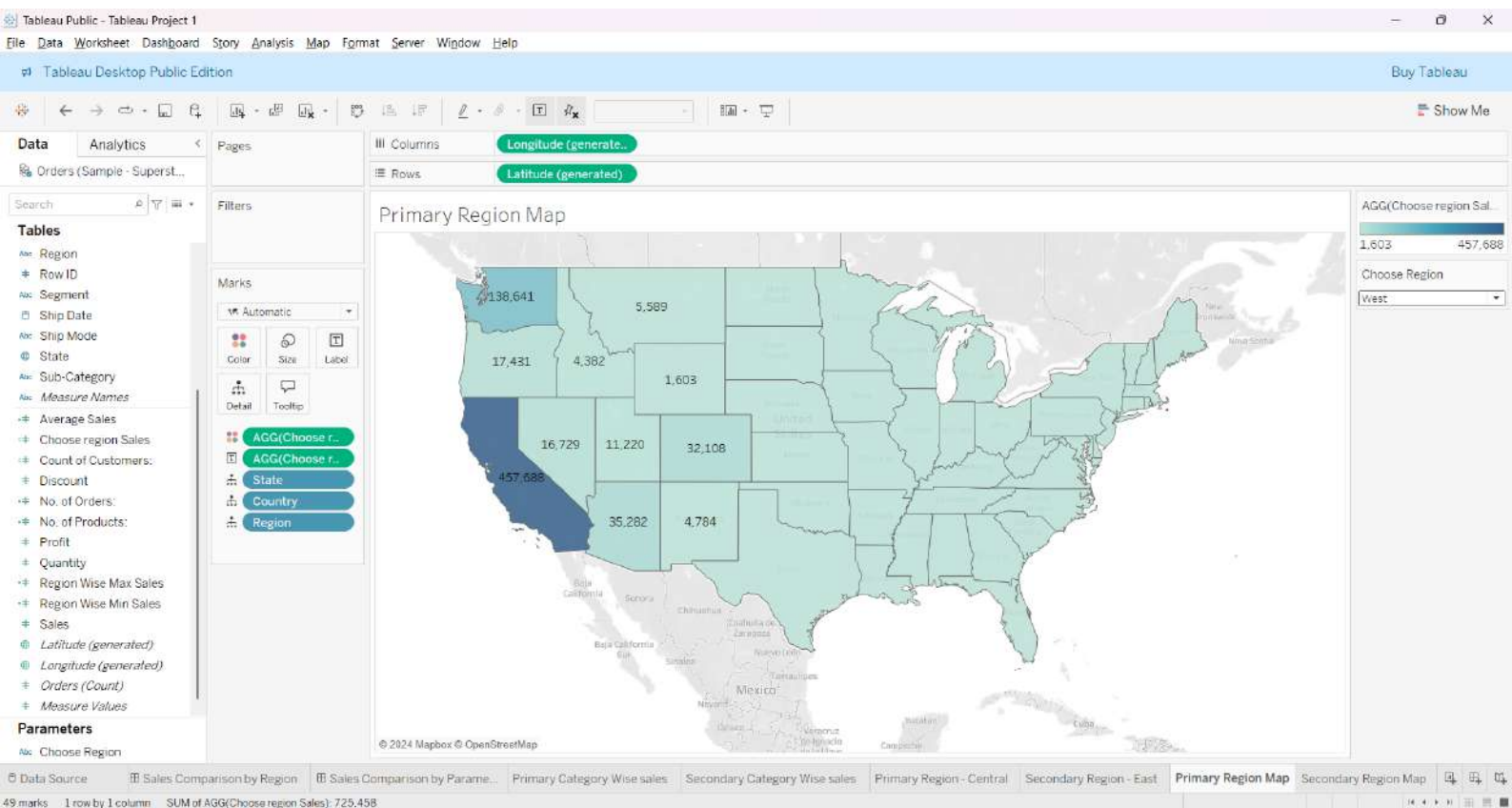














51 marks    17 rows by 3 columns    SUM of Measure Values: 562.088



Dashboard

Layout

Default

Phone

Device Preview

Size

Custom size (1200 x 800)

Sheets

Primary Category...

Secondary ...

Primary Region ...

Secondary ...

Primary Region ...

Secondary ...

Objects

Horizontal Container

Vertical Container

Text

Extension

Pulse Metric

Data Story

Image

Tiled

Floating

Show dashboard title

## Sales Comparison by Parameters

Primary Region - Central

Total Sales: \$725,458

Average Sales: \$226.49

Count of Customers: 686

No. of Orders: 1,611

No. of Products: 1,509

Primary Region Map

Choose region Sales

1,603 457,688

Choose Region

West

Primary Category Wise sales

Sub-Category	Total Sales:	Min. Sales	Max. Sales
Accessories	\$61,114	\$1	\$3,347
Appliances	\$30,236	\$3	\$2,518
Art	\$9,212	\$1	\$1,113
Blinders	\$55,961	\$1	\$5,084
Bookcases	\$36,004	\$49	\$3,407
Chairs	\$101,781	\$41	\$2,804
Copiers	\$49,749	\$300	\$14,000
Envelopes	\$4,118	\$4	\$420
Fasteners	\$923	\$2	\$93
Furnishings	\$30,073	\$3	\$1,049
Labels	\$5,079	\$3	\$786
Machines	\$42,444	\$12	\$4,800
Paper	\$26,664	\$4	\$734
Phones	\$98,684	\$6	\$4,159
Storage	\$70,533	\$6	\$1,856
Supplies	\$18,127	\$6	\$8,188
Tables	\$84,755	\$24	\$3,611

Tableau Desktop Public Edition

Buy Tableau

DashboardLayout

DefaultPhoneDevice Preview

SizeCustom size (1200 x 800)

Sheets

Primary Catego...Secondary ...Primary Region ...Secondary ...Primary Region ...Secondary ...

Objects

Horizontal ContainerVertical ContainerTextExtensionPulse MetricData StoryImage

TiledFloating

Show dashboard title

Sales Comparison by Parameters

Primary Region - Central

Total Sales: \$501,240

Average Sales: \$215.77

Count of Customers: 629

No. of Orders: 1,175

No. of Products: 1,310


Primary Region Map

Choose region Sales

920170,188

Choose Region

Central



Primary Category Wise sales

Sub-Category	Total Sales:	Min. Sales	Max. Sales
Accessories	\$33,956	\$2	\$1,929
Appliances	\$23,582	\$0	\$2,405
Art	\$5,765	\$1	\$210
Binders	\$56,923	\$1	\$9,893
Bookcases	\$24,157	\$68	\$2,306
Chairs	\$85,231	\$27	\$3,505
Copiers	\$37,260	\$320	\$17,500
Envelopes	\$4,637	\$2	\$605
Fasteners	\$778	\$2	\$58
Furnishings	\$15,254	\$2	\$1,336
Labels	\$2,451	\$2	\$492
Machines	\$26,797	\$84	\$8,160
Paper	\$17,492	\$4	\$629
Phones	\$72,403	\$6	\$2,736
Storage	\$45,930	\$9	\$1,555
Supplies	\$9,467	\$2	\$4,164
Tables	\$39,155	\$67	\$2,679

Data SourceSales Comparison by RegionSales Comparison by Param...Primary Category Wise salesSecondary Category Wise salesPrimary Region - CentralSecondary Region - EastPrimary Region MapSecondary Region Map

