




Sales Report



Segmento

Produto

Sales X Segment

Vendas

Lucro

Report

Seleção a data:



Soma por período



Report de Lucro Detalhado

...

Vendas

Lucro

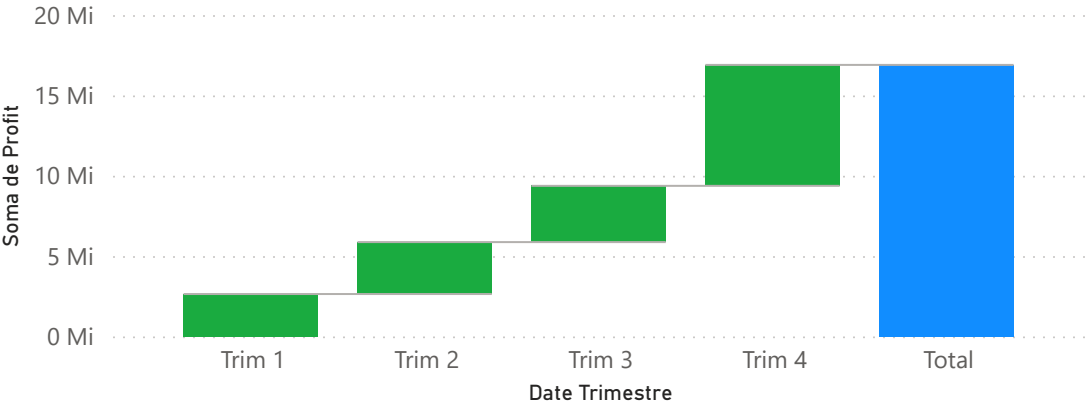
Report

Soma de Profit por Product

Soma de Profit por Segment

Soma de Profit por Trimestre

Aumentar Diminuir Total

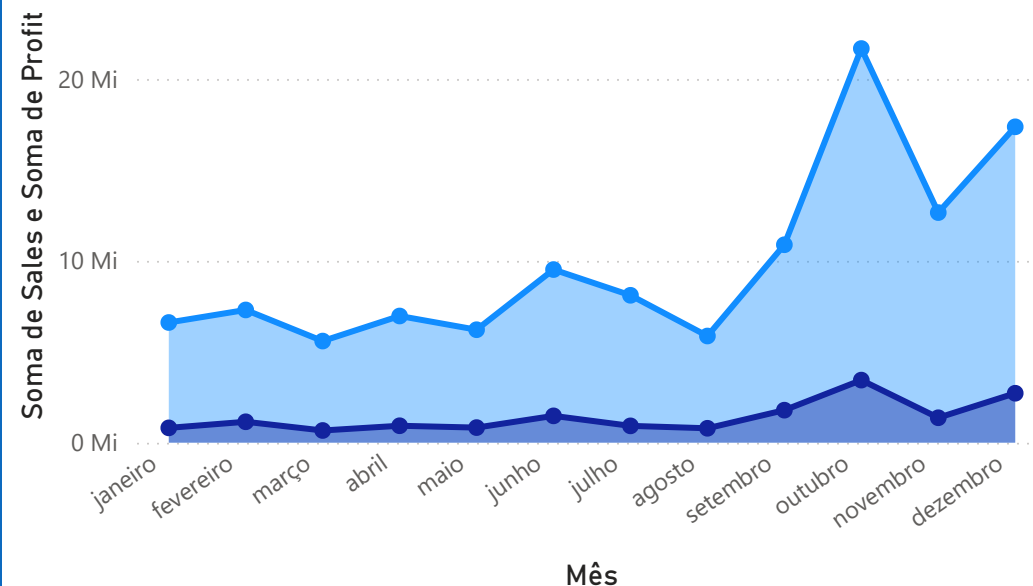




Report de vendas detalhado

Soma de Sales e Soma de Profit por Mês

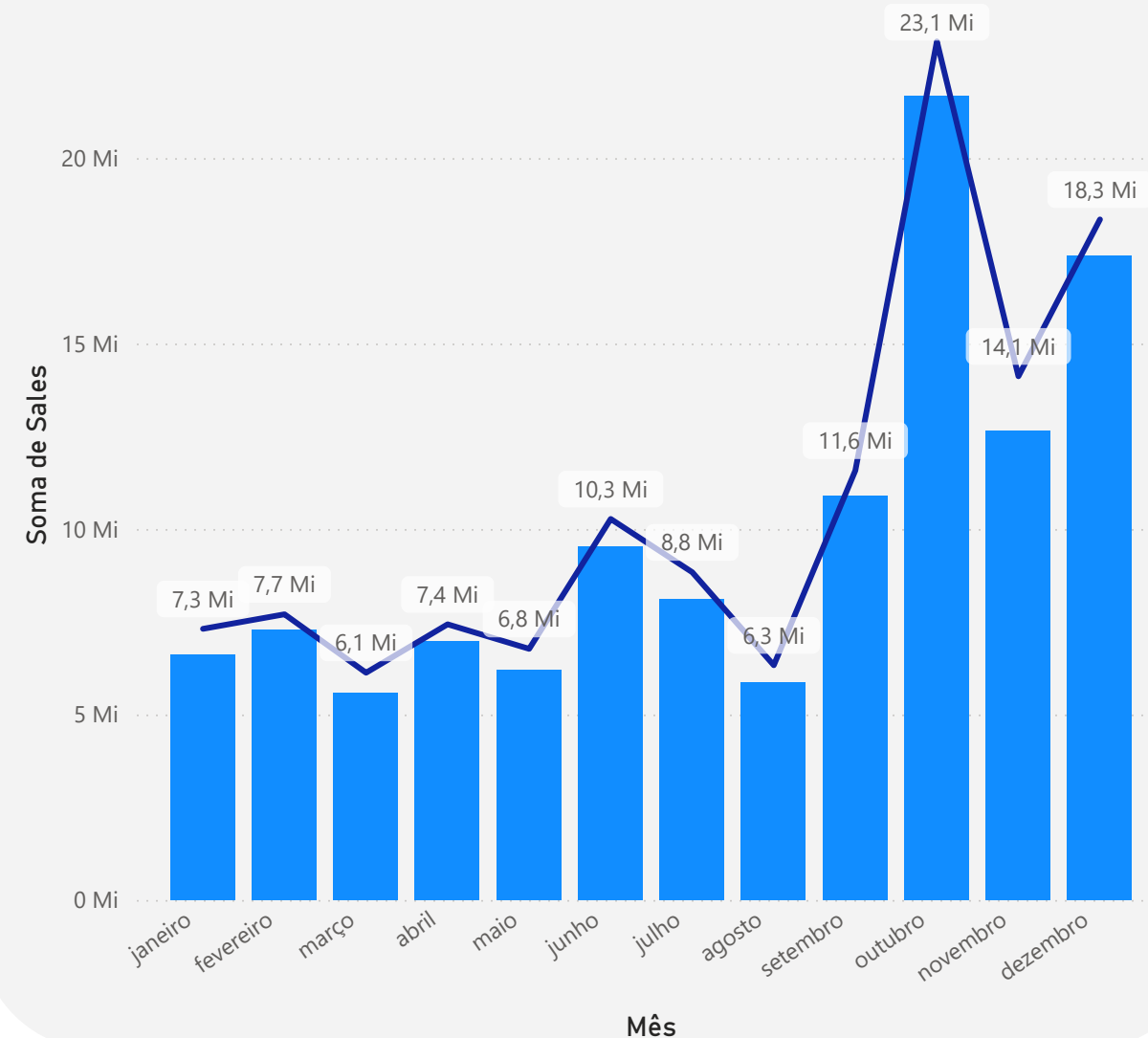
● Soma de Sales ● Soma de Profit



Trimestre	2013	2014	Total
Trim 1		2.632.442,94	2.632.442,94
Trim 2		3.232.378,45	3.232.378,45
Trim 3	763.603,03	2.738.064,34	3.501.667,37
Trim 4	3.114.861,48	4.412.352,02	7.527.213,50
Total	3.878.464,51	13.015.237,75	16.893.702,26

Soma de Sales e Soma de Gross Sales por Mês

● Soma de Sales ● Soma de Gross Sales



Vendas

Lucro

Report