



Formação Power Bi Analysis

Desafio projeto da DIO

Sales Report

Selecione a data: 01/09/2013

01/12/2014



118,73 Mi

Soma de Sales

1,13 Mi

Soma de Units Sold

9,21 Mi

Soma de Discounts

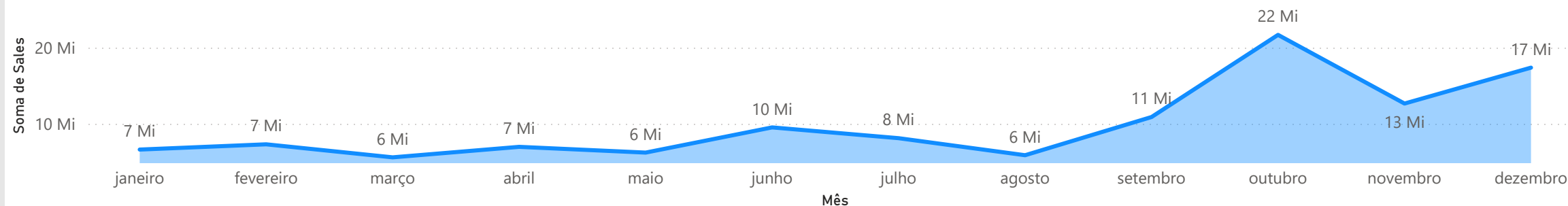
127,93 Mi

Soma de Gross Sales

101,83 Mi

Soma de COGS

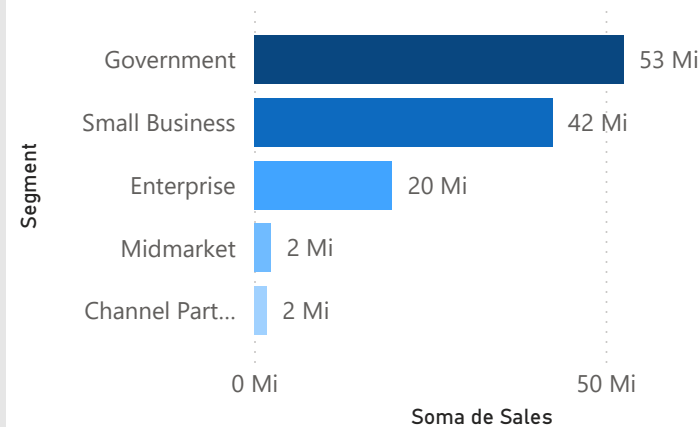
Soma de Sales por Mês



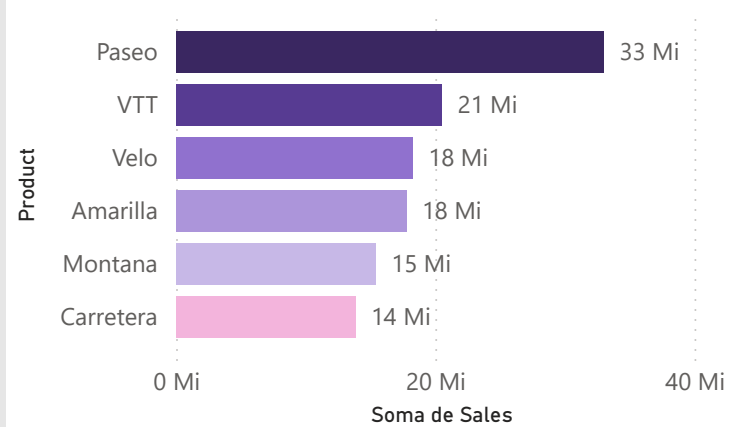
Sales x segmento

Bar Chart

Pie Chart



Soma de Sales por Product



Sales x Country

Tree Map

Map Chart

