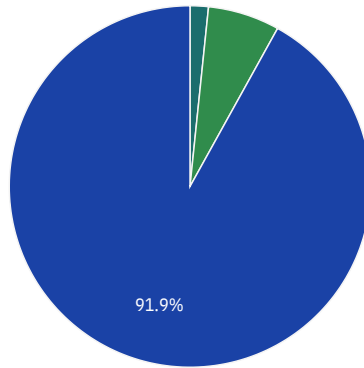


## Tab 1

## Respondent classified by Gender

Gender (Group)

● Group
 ● Woman
 ● Man



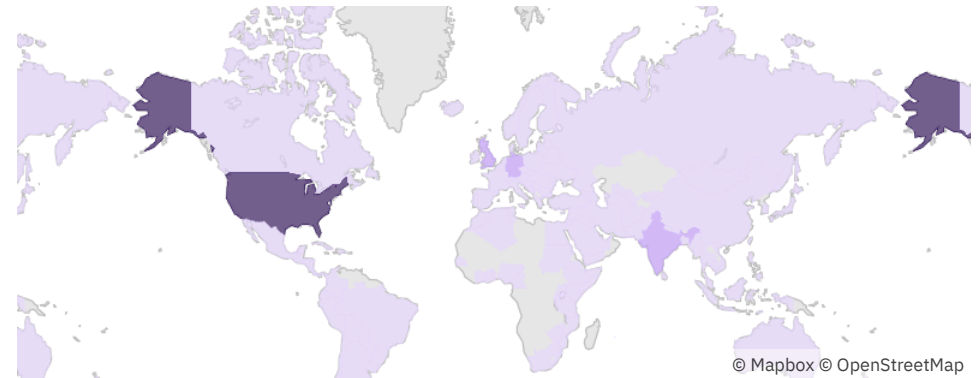
## Respondent by Country regions

Respondent (Count)

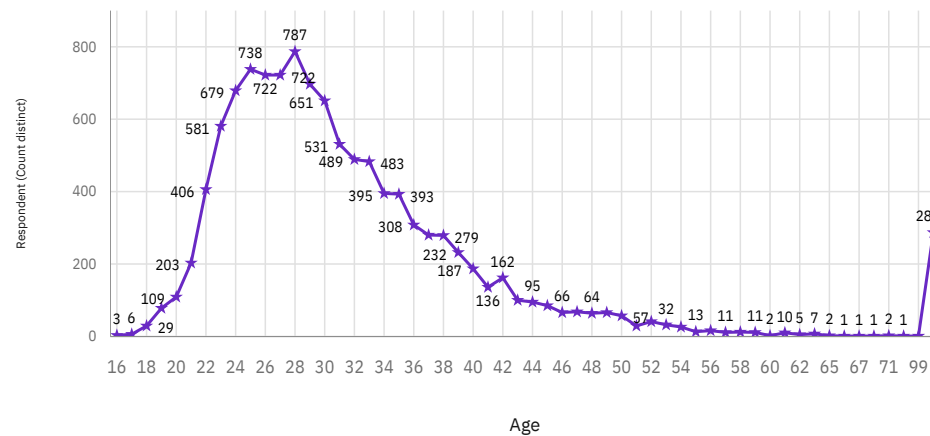
1
 



 3,127



## Respondent by Age



## Respondent by Gender (Group) colored by EdLevel

EdLevel

● (no value)
 ● Associate degree
 ● Bachelor's degree (BA, BS, B.Eng....)

● I never completed any formal edu...
 ● Master's degree (MA, MS, M.Eng.,...)
 ● Other doctoral degree (Ph.D, Ed.D.,...)

● Primary/elementary school
 ● Professional degree (JD, MD, etc.)
 ● Secondary school (e.g. American ...

● Some college/university study wit...

