

Odoo Hackathon Participant Registration Document

Welcome to Odoo Hackathon!

Once the team leader has initiated the team registration, team members along with team leader must follow the steps below to confirm their team participation and view their hackathon details.

- Open the Hackathon portal link shared with you.



hackathon.odoo.com

- Click on the option



Log in with Github



The screenshot shows the Odoo Hackathon Portal registration page. The header includes the Odoo logo and navigation links: Home, Events, Help, Jobs, and a Sign in button. The main content area features a 'Hackathon Portal' section with a welcome message and three steps for registration. Step 1 instructs users to click on the 'Log in with Github' button. Step 2 states that the GitHub profile will identify the user as a registered participant. Step 3 advises logging into the correct GitHub account before proceeding. Below the steps is a purple button with the hashtag #OdooHackathon. To the right of the steps is a login form with fields for Email and Password, a 'Log in' button, and a 'Reset Password' link. Below the login form is a section for alternative login methods, including 'Log in with Github' (highlighted with a red box and an arrow) and 'Use a Passkey'. The footer contains 'Useful Links' (Home, Events), 'About us' information, and 'Connect with us' social media links.

odoo Home Events Help Jobs Sign in

Hackathon Portal

Welcome to the **Odoo's Hackathon Portal**. To ensure your participation, all contestants are required to authenticate via their **GitHub accounts**.

1. Click on **Log in with Github** to continue.
2. Your GitHub profile securely identifies you as a registered participant.
3. Ensure you are logged into your correct GitHub account before proceeding.

#OdooHackathon

Email Choose a user
Enter your email

Password Reset Password
Enter your password

Log in

- or -

Log in with Github

Use a Passkey

Useful Links
Home
Events

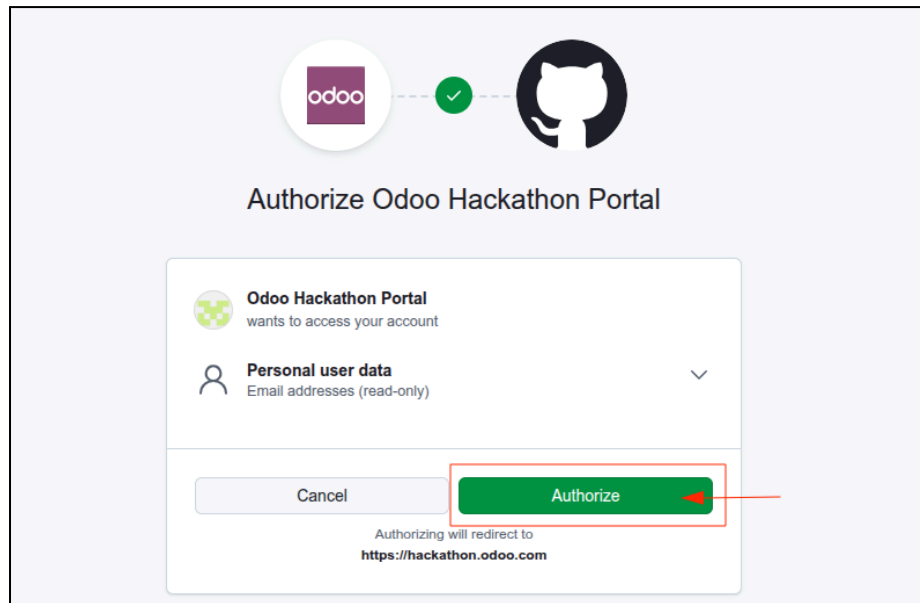
About us
Odoo is an all in one, open-source business management platform used by 16 million+ users worldwide. It offers integrated applications for CRM, accounting, inventory, HR, manufacturing, e-commerce, and more.



With its modular design, clean interface, and strong global presence, Odoo helps businesses streamline operations, enhance efficiency, and scale with ease.

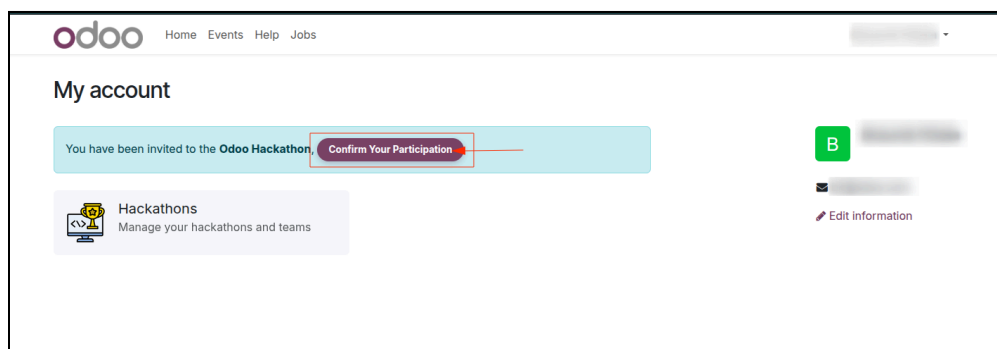
Connect with us
Contact us
days@odoo.com
+91 8357890568

f X in #

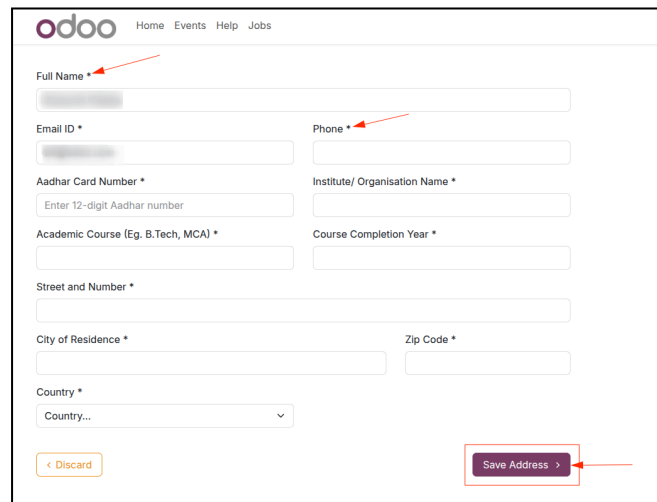
- Authorize the login if GitHub asks for permission.



- After successful login  you will be redirected to the  hackathon portal.
- Once you have logged into the portal, you will see a link prompting you to complete your required information.
- Click on "Confirm Your Participation" to open the form. 

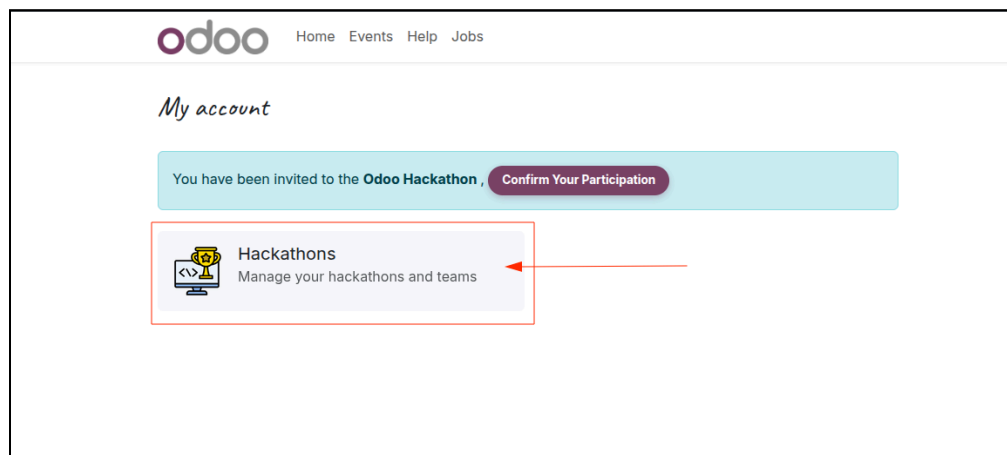


- In the form, enter all the mandatory details – these fields are marked with an **asterisk (*)** beside them.
- After filling in the required information, click **“Save Address”**.



The screenshot shows the Odoo registration form. The form includes fields for Full Name *, Email ID *, Phone *, Aadhar Card Number *, Institute/ Organisation Name *, Academic Course (Eg. B.Tech, MCA) *, Course Completion Year *, Street and Number *, City of Residence *, Zip Code *, and Country *. The 'Save Address' button is highlighted with a red box and an arrow pointing to it.

- After you successfully save your details, you will be redirected back to **My Account**. Next, navigate to the **Hackathons** tab:



The screenshot shows the 'My account' page in Odoo. It features a notification bar stating 'You have been invited to the Odoo Hackathon' with a 'Confirm Your Participation' button. Below this, there is a 'Hackathons' tab highlighted with a red box and an arrow pointing to it. The 'Hackathons' tab includes a sub-header 'Manage your hackathons and teams'.



- Under **My Hackathons**, you will see the details of the hackathons you are registered in.
- Under **Upcoming Hackathons** you can explore future hackathons.



My Account / My Hackathons

My Hackathons

HACKATHON	VENUE	DATE FROM	DATE TO	STATUS
Odoo Hackathon	ODOO IN PRIVATE LIMITED	17 Nov 2025, 10:30	18 Nov 2025, 10:30	Unconfirmed

Upcoming Hackathons

HACKATHON	VENUE	DATE FROM	DATE TO	STATUS
Odoo x GCET Hackathon '26	G H PATEL COLLEGE OF EN...	31 Jan 2026, 07:00	01 Feb 2026, 18:00	New

Useful Links

Home
Events

About us

Odoo is an all in one, open-source business management platform used by 16 million+ users worldwide. It offers integrated applications for CRM, accounting, inventory, HR, manufacturing, e-commerce, and more.

With its modular design, clean interface, and strong global presence, Odoo helps businesses streamline operations, enhance efficiency, and scale with ease.

Connect with us

Contact us
davs@odoo.com
+91 6357890568

f X in #

- If any team member's details are **unconfirmed**, you'll be prompted to complete them to confirm your team registration.



odoo Home Events Help Jobs

My Account / My Hackathons / Odoo Hackathon

View Tickets

Team Leader

(unconfirmed registration)

Team Members

Add Member

Problem Statements

Confirm your registration to access problem statements.

Mentor

Administrator
admin@example.com

Event Address

ODOO IN PRIVATE LIMITED

Timeline

- Mentor Assignment (10 am)
17 Nov'25 04:30
- Online Round
18 Nov'25 04:45
- Problem Statement Live (8 am)
18 Nov'25 05:00
- Online Round Results
26 Nov'25 13:30

Unconfirmed

Please ensure that all team members have logged in and filled their details successfully to confirm your team registration.


Odoo Hackathon

Join us for this 24 hours Event

Every year we invite our community, partners and end-users to come and meet us! It's the ideal event to get together and present new features, roadmap of future versions, achievements of the software, workshops, training sessions, etc... This event is also an opportunity to showcase our partners' case studies, methodology or developments. Be there and see directly from the source the features of the new version!

About Challenge

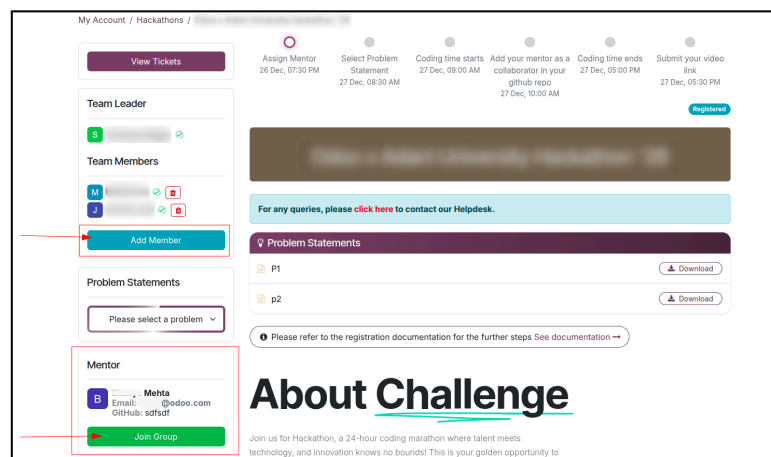
Join us for Hackathon, a 24-hour coding marathon where talent meets technology, and innovation knows no bounds! This is your golden...



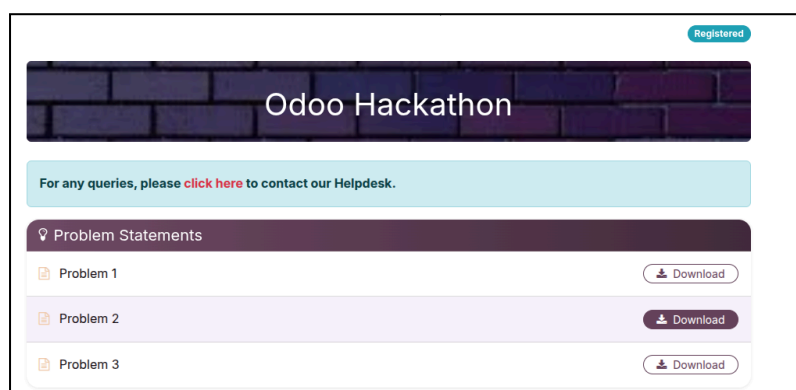
- Please follow the timeline strictly as shown in the **milestone section**.

- On the **Hackathon Details** page,

1. Only **Team Leader** can click on **"Add Member"** to add new members.
2. Team leader can also **delete** an existing member if they want.
3. The team can also view the Mentor assigned to them for the hackathon. Add **mentor's Github id** as **collaborator** in your repository. Please join the discord server by clicking on **Join Group** before the virtual round starts for real time updates.



- Once the problem statements are **announced**, they will be visible to you on the details page. You can **download** the attached document to view the problem statement in detail.



- Only the **Team Leader** can select a problem statement from the **'Problem Statement'** dropdown. Once confirmed, it cannot be changed.



Team Leader

B

Team Members

Add Member

Problem Statements

Please select a problem ▾



- The Team Leader can submit the team's solution using the **"Submit Solution"** button.



Submit Problem Solution

Kindly ensure that the links you submit below are publicly accessible.

Solution Video URL

Enter solution video URL

GitHub Repository URL

Enter GitHub repository URL

Close Submit Solution

- Once the Hackathon is completed all the team members will be able to see their team rank in the **"Team Rank"** section.



- For any queries related to the hackathon, please submit them through the “**Hackathon Assistance**” page in the Helpdesk section.

Thank You!



For any queries, please visit our Helpdesk: [Helpdesk](#)