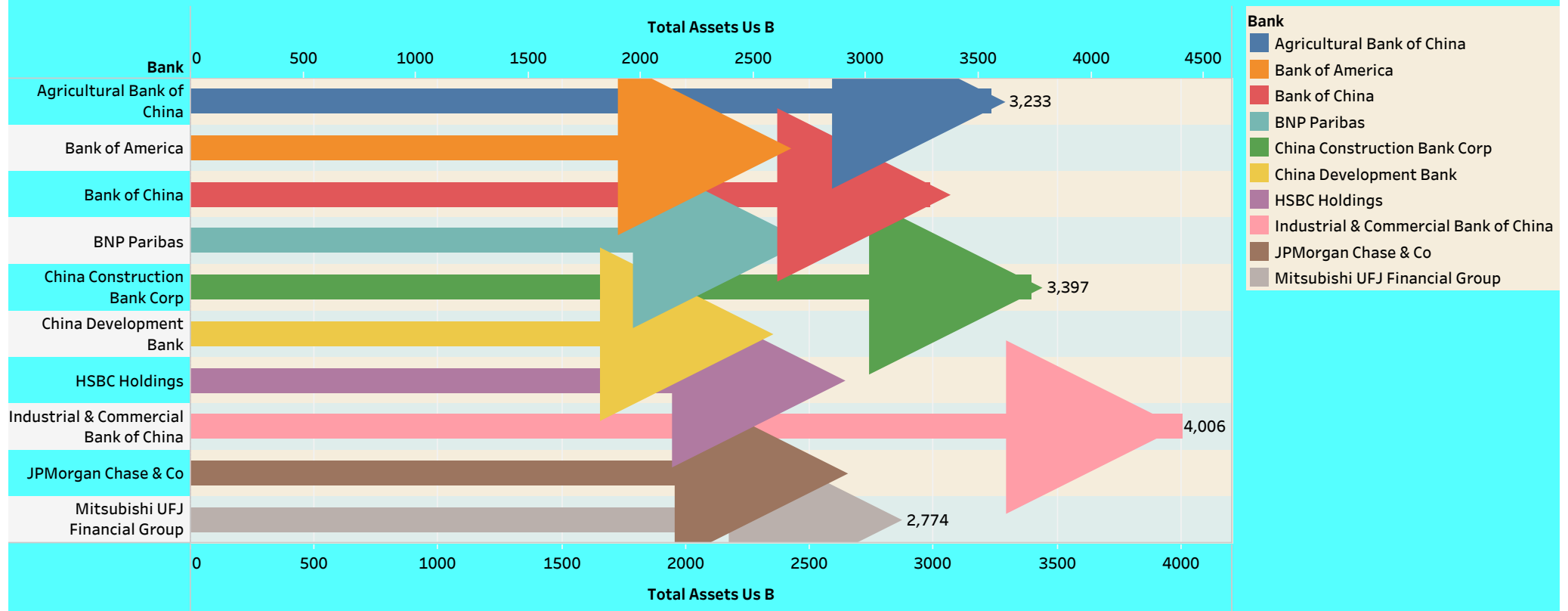


Top Banks According to Rank And Assets

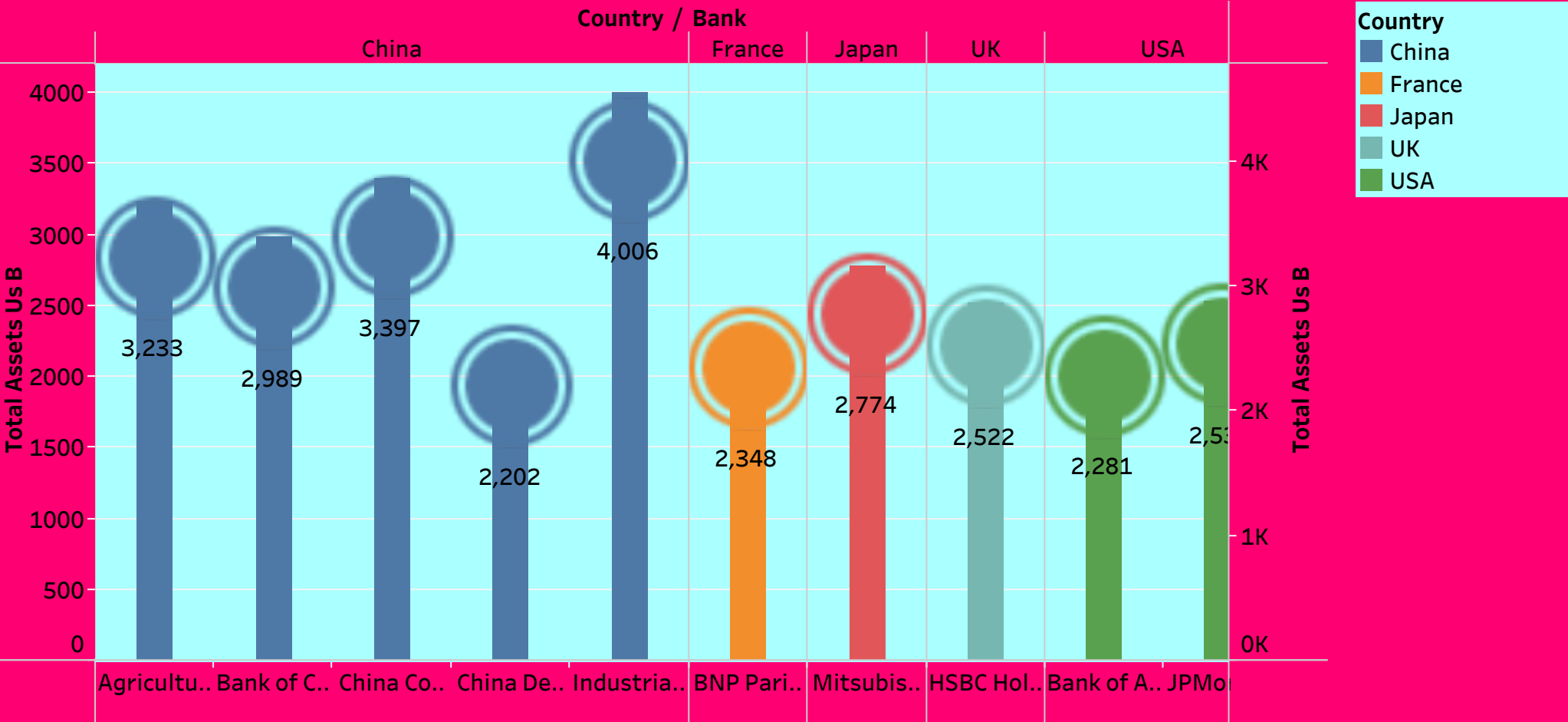


Sum of Total Assets Us B and sum of Total Assets Us B for each Bank. Color shows details about Bank. For pane Sum of Total Assets Us B (2): The marks are labeled by sum of Total Assets Us B. The view is filtered on Bank, which keeps 10 of 120 members.

Top Banks According To Total Assets



Top Banks According To Country Based On Total Assets



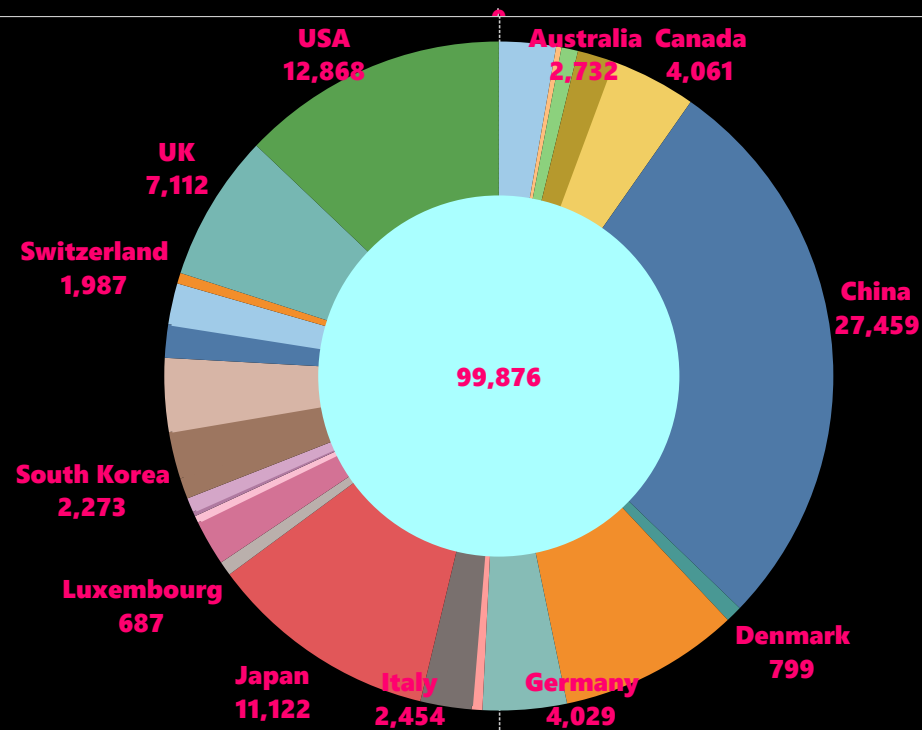
Sum of Total Assets Us B and sum of Total Assets Us B for each Bank broken down by Country. Color shows details about Country. For pane Sum of Total Assets Us B (2): The marks are labeled by sum of Total Assets Us B. The view is filtered on Bank, which keeps 10 of 120 members.

Top Banks According To Country Based On Total Assets



Sum of Total Assets Us B and sum of Total Assets Us B for each Bank broken down by Country. Color shows details about Country. For pane Sum of Total Assets Us B (2): The marks are labeled by sum of Total Assets Us B. The view is filtered on Bank, which keeps 10 of 120 members.

Top 10 Countries With Assets Proportion



Total Assets Us B

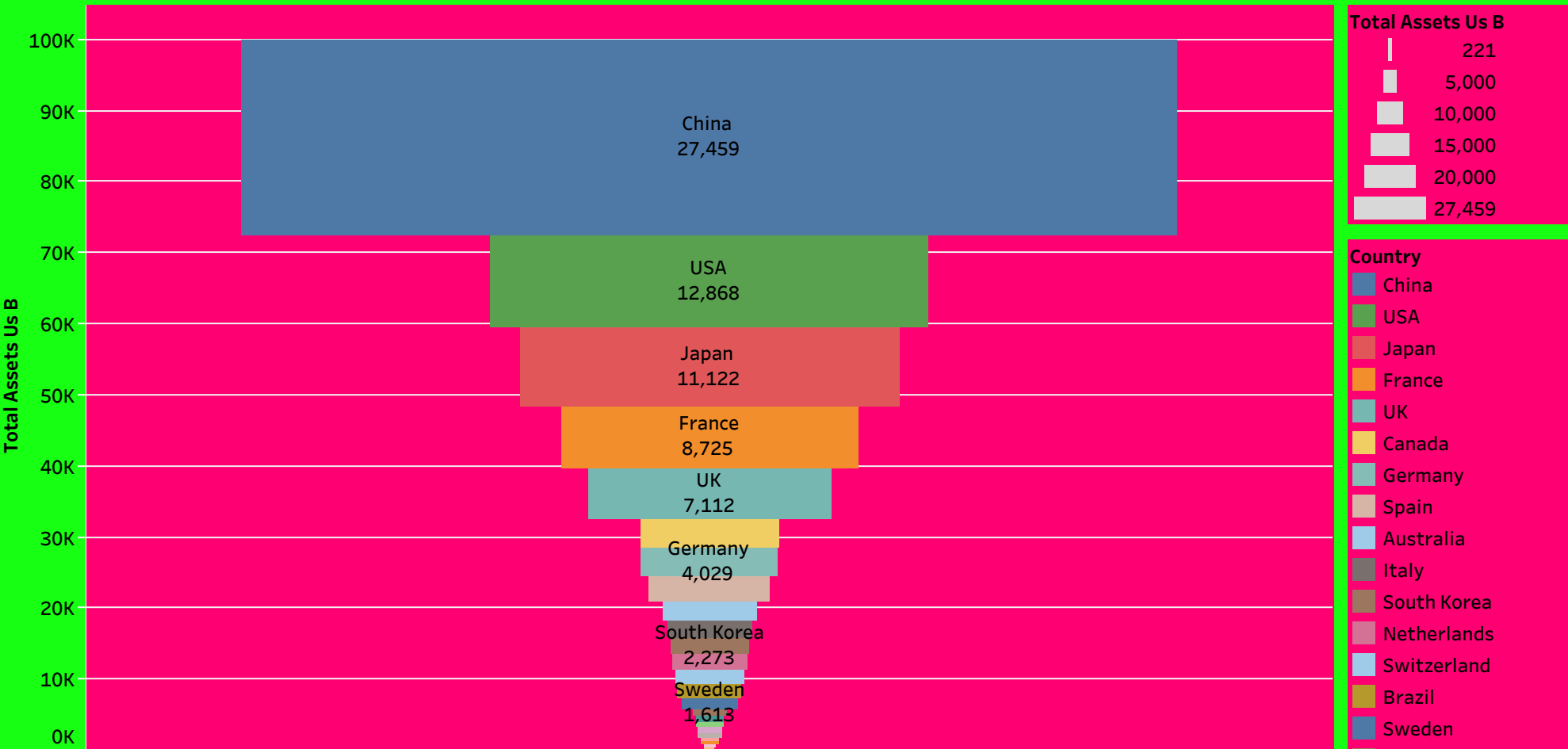
99,876

Country

- Australia
- Austria
- Belgium
- Brazil
- Canada
- China
- Denmark
- France
- Germany
- India
- Italy
- Japan
- Luxembourg
- Netherlands
- Norway
- Qatar
- Russia
- Singapore
- South Korea
- Spain
- Sweden
- Switzerland
- Taiwan
- UK
- USA

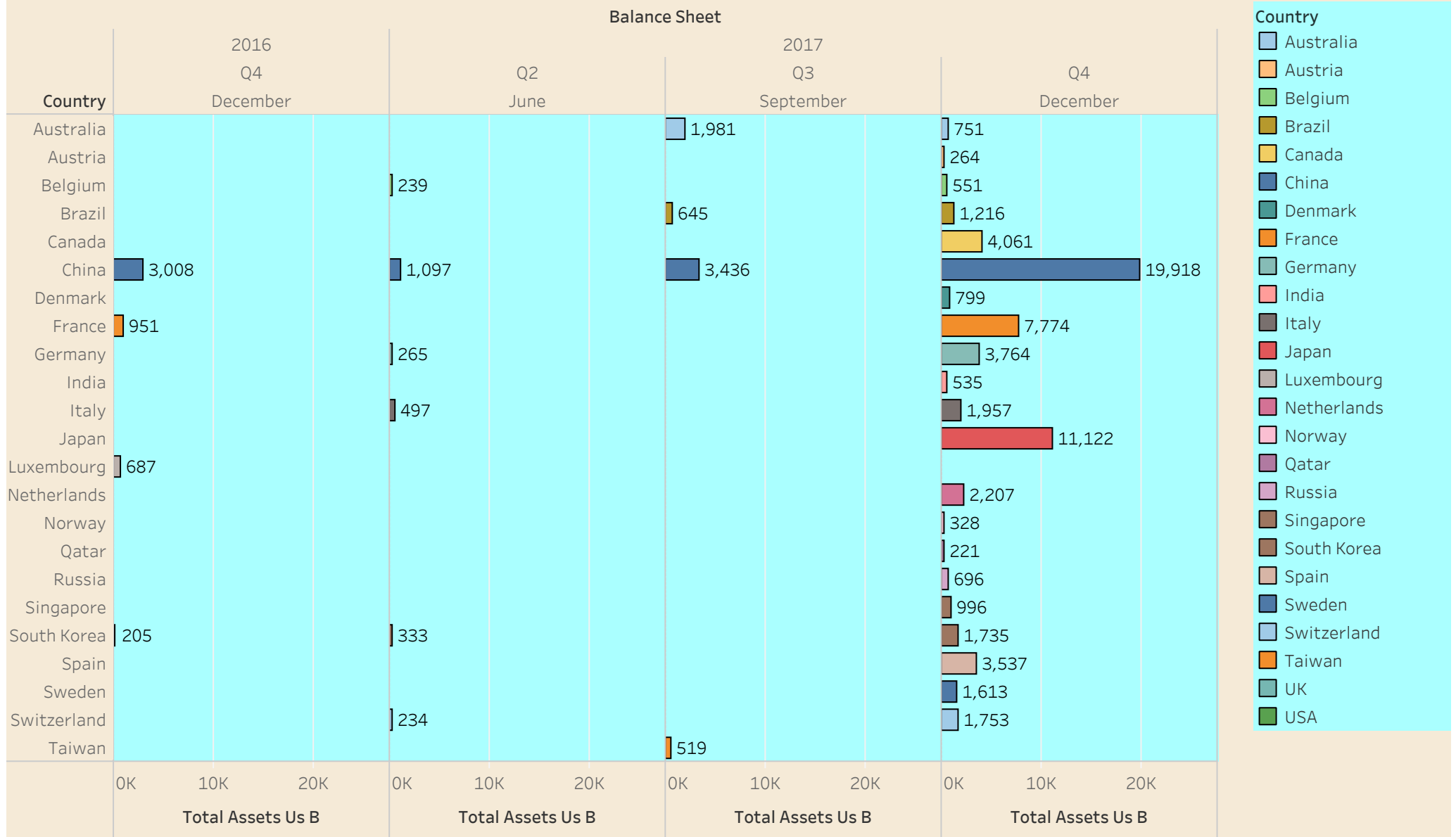
AVG(0.0) and AVG(0.0). For pane AVG(0.0): Color shows details about Country. Size shows sum of Total Assets Us B. The marks are labeled by Country and sum of Total Assets Us B.

Countries With Total Assets Using Funnel chart



Sum of Total Assets Us B. Color shows details about Country. Size shows sum of Total Assets Us B. The marks are labeled by Country and sum of Total Assets Us B. Details are shown for Country.


Total Assets Analysis According To Year And Quarter



Sum of Total Assets Us B for each Country broken down by Balance Sheet Year, Balance Sheet Quarter and Balance Sheet Month. Color shows details about Country. The marks are labeled by sum of Total Assets Us B.

Total Assets Analysis According To Year And Quarter

Balance Sheet

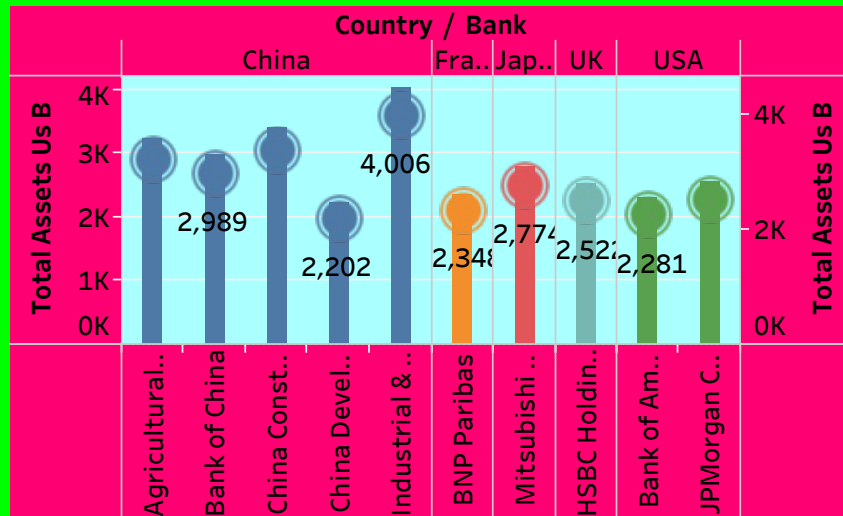


Sum of Total Assets Us B for each Country broken down by Balance Sheet Year, Balance Sheet Quarter and Balance Sheet Month. Color shows details about Country. The marks are labeled by sum of Total Assets Us B.

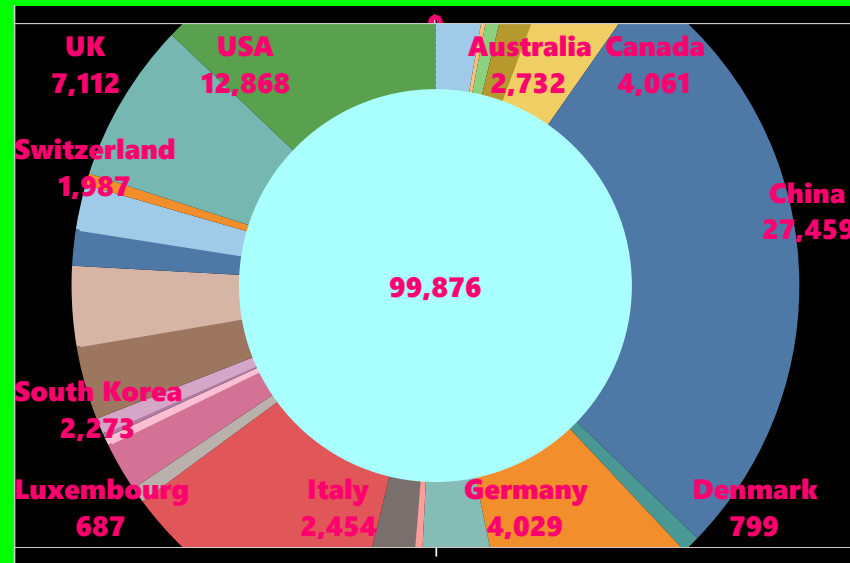
- Country
- Australia
 - Austria
 - Belgium
 - Brazil
 - Canada
 - China
 - Denmark
 - France
 - Germany
 - India
 - Italy
 - Japan
 - Luxembourg
 - Netherlands
 - Norway
 - Qatar
 - Russia
 - Singapore
 - South Korea
 - Spain
 - Sweden
 - Switzerland
 - Taiwan
 - UK
 - USA

Financial Analysis Of Banks

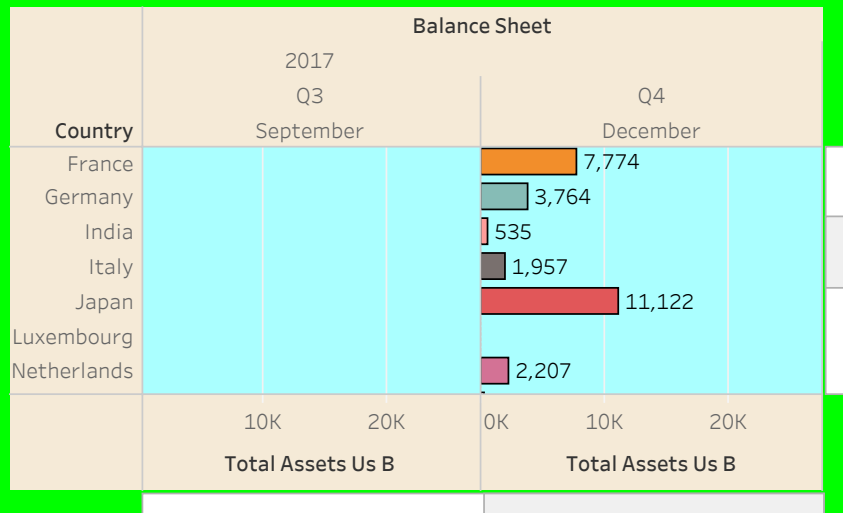
Top Banks According To Country Based On Total Assets



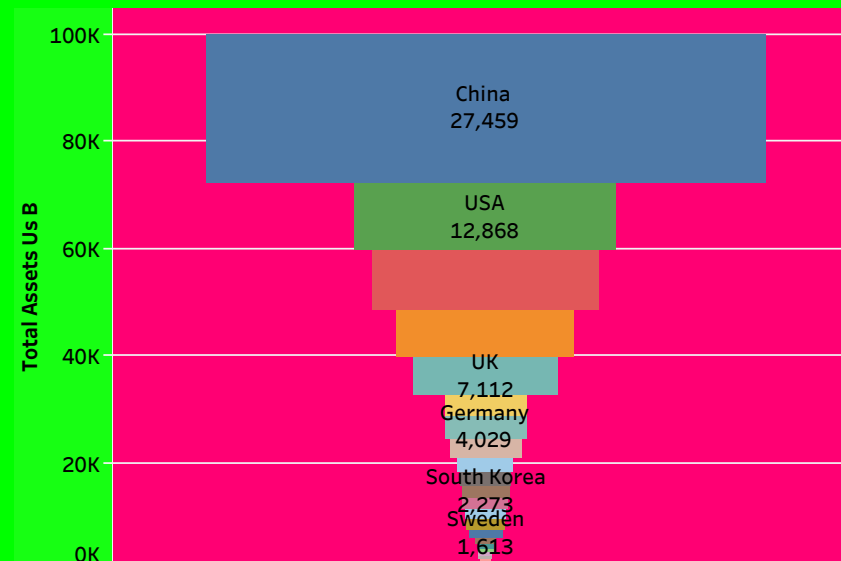
Top 10 Countries With Assets Proportion



Total Assets Analysis According To Year And Quarter



Countries With Total Assets Using Funnel chart



Story Board

This Story explains about Top Banks According to Rank An..	This Story explains about Top Banks According To Total As..	This Story explains about Top Banks According To Country ..	This Story explains about Top 10 Countries With Asset..	This Story explains about Countries With Total Assets Using Fu..	This Story explains about Total Assets Analysis According To..
--	---	---	---	--	--

Story Board

This Story explains
about Top Banks
According to Rank An..

This Story explains
about Top Banks
According To Total As..

This Story explains
about Top Banks
According To Country ..

This Story explains
about Top 10
Countries With Asset..

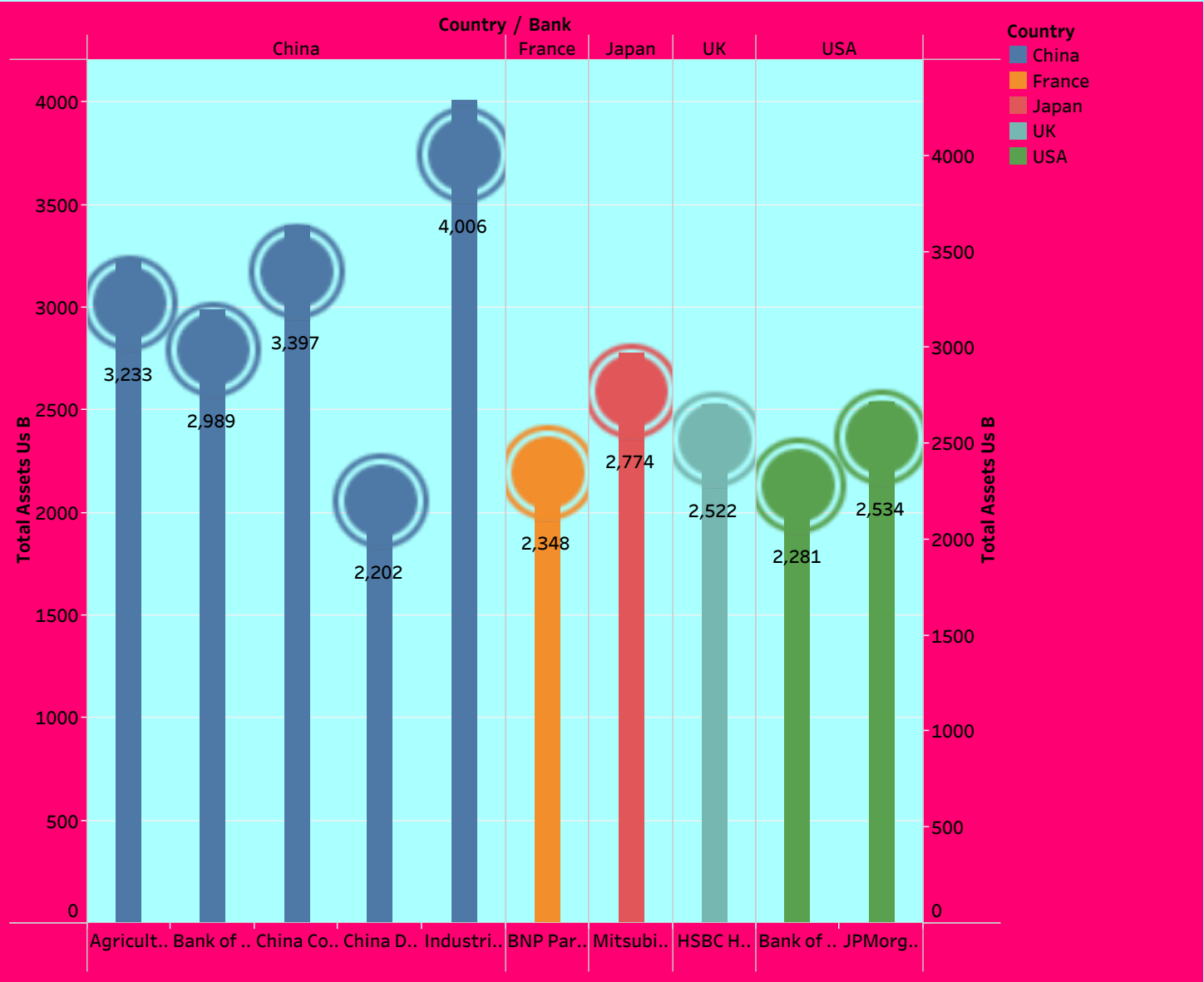
This Story explains
about Countries With
Total Assets Using Fu..

This Story explains
about Total Assets
Analysis According To..



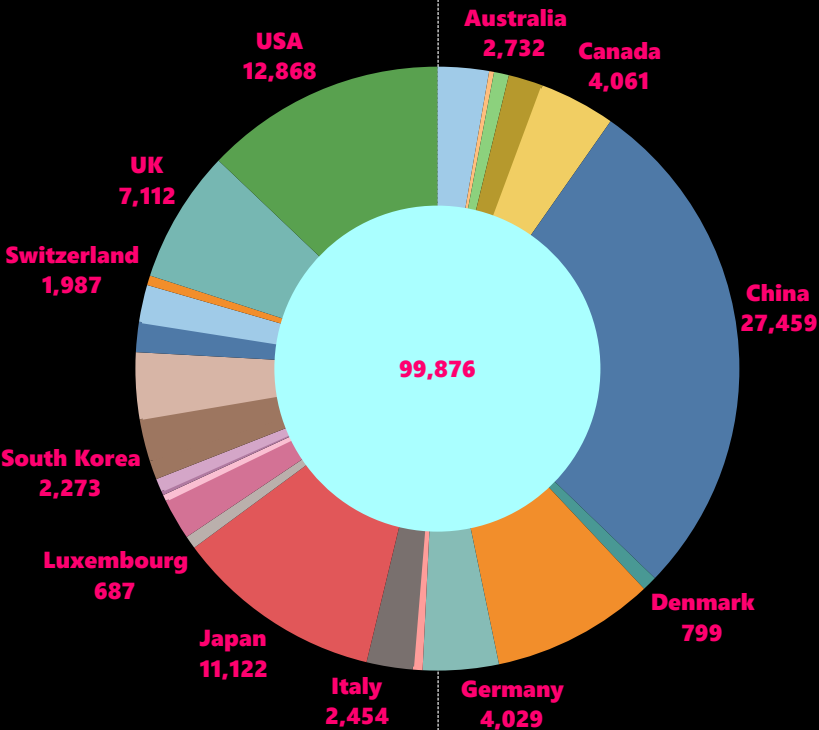
Story Board

- This Story explains about Top Banks According To Rank An..
- This Story explains about Top Banks According To Total As..
- This Story explains about Top Banks According To Country ..
- This Story explains about Top 10 Countries With Asset..
- This Story explains about Countries With Total Assets Using Fu..
- This Story explains about Total Assets Analysis According To..



Story Board

- This Story explains about Top Banks According to Rank An..
- This Story explains about Top Banks According To Total As..
- This Story explains about Top Banks According To Country ..
- This Story explains about Top 10 Countries With Asset..
- This Story explains about Countries With Total Assets Using Fu..
- This Story explains about Total Assets Analysis According To..



Country


- Australia
- Austria
- Belgium
- Brazil
- Canada
- China
- Denmark
- France
- Germany
- India
- Italy
- Japan
- Luxembourg
- Netherlands
- Norway
- Qatar
- Russia
- Singapore
- South Korea
- Spain
- Sweden
- Switzerland
- Taiwan
- UK
- USA

Total Assets Us B

99,876

Storyboard

- This Story explains about Top Banks According to Rank An..
- This Story explains about Top Banks According To Total As..
- This Story explains about Top Banks According To Country ..
- This Story explains about Top 10 Countries With Asset..
- This Story explains about Countries With Total Assets Using Fu..
- This Story explains about Total Assets Analysis According To..



Story Board

- This Story explains about Top Banks According to Rank An..
- This Story explains about Top Banks According To Total As..
- This Story explains about Top Banks According To Country ..
- This Story explains about Top 10 Countries With Asset..
- This Story explains about Countries With Total Assets Using Fu..
- This Story explains about Total Assets Analysis According To..

