

HR Analytics Dashboard

Select Specific Options Below:

Department

Select Date Range

Total Employees Hired

3,310

Working Employees

3,299

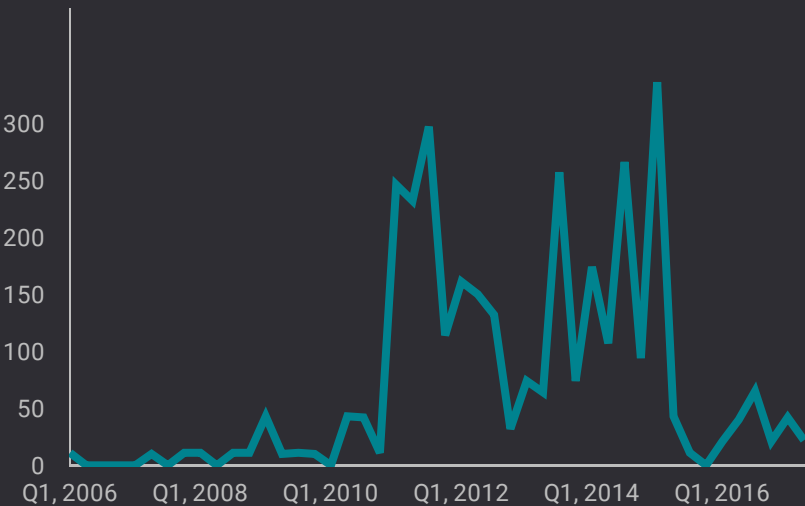
EmpSatisfaction

3.89

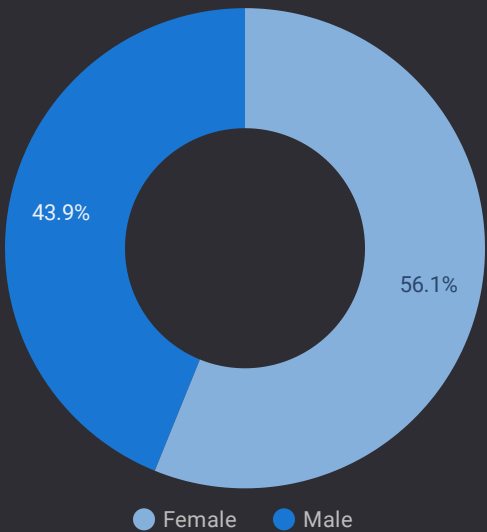
PayRate/Hour

105.4K

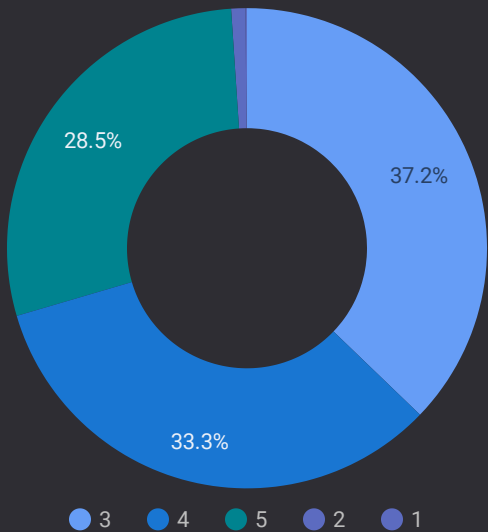
Quarterly Hired Employee Count



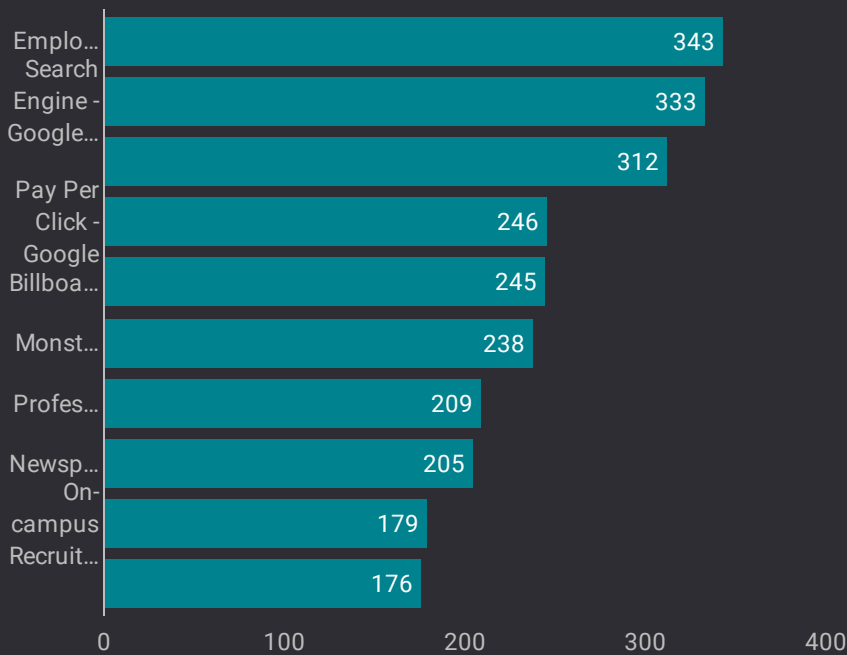
Gender wise Hired Percentage



Employee Satisfaction



Recruitment Source and Manager wise Hired Count



Position and Department wise Hired Count

| Position | Record Count |
|--------------------------|--------------|
| Production Technician I | 1,482 |
| Production Technician II | 570 |
| Area Sales Manager | 297 |
| Production Manager | 154 |
| Software Engineer | 90 |
| IT Support | 88 |
| Data Analyst | 77 |
| Database Administrator | 55 |
| Network Engineer | 55 |
| Sr. Network Engineer | 50 |

1 - 32 / 32



Employee Pay Rate/Hour

| Employee Name | PayRate/Hour |
|-------------------|--------------|
| Darien Young | 106 |
| Angelica Gamble | 80 |
| Madden Roman | 80 |
| Parker Cunningham | 80 |
| Rosemary Thornton | 80 |
| Janet King | 80 |
| Case Conley | 80 |
| Nickolas Stephens | 80 |
| Reagan Atkinson | 80 |
| Camden McClure | 80 |

1 - 100 / 3308

