



Review Quiz 3

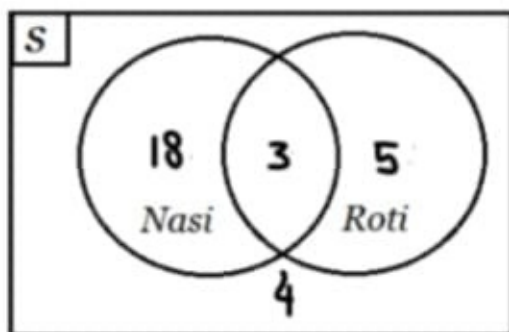
MATHS

Semester 2 Tahun Ajaran 2023- 2024

Name : _____

Date / Date : _____

1. Complete the carrol diagram

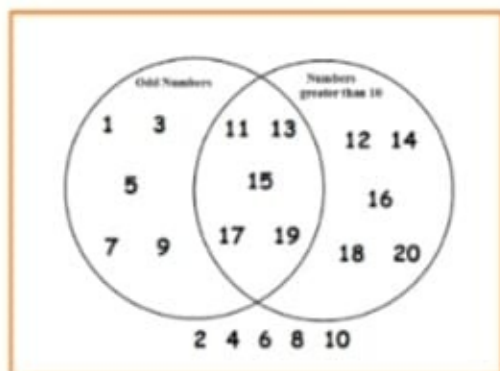


2. Complete the venn diagram

	1-digit Numbers	2-digit Numbers
Even Numbers	2, 4, 6	10, 14, 20, 28
Odd Numbers	1, 3, 5	15, 21, 27, 45, 47, 55

3. Complete the diagram venn
- There are 25 students in grade 5 join ekstrakurikuler
- 5 students like basket
- 6 students like badminton
- 2 students like dancing
- 12 Students like basket and badminton

4. There are 40 students in a class. 22 students are boy . what is the proportion of girls in the class as a fraction.
5. Complete the sentence releted the diagram below.
- The odd number greater than 10 are . . .
 - the odd number not greater than 10 are



6. a. of animal are dog
- b. the proportion of cats in fraction .



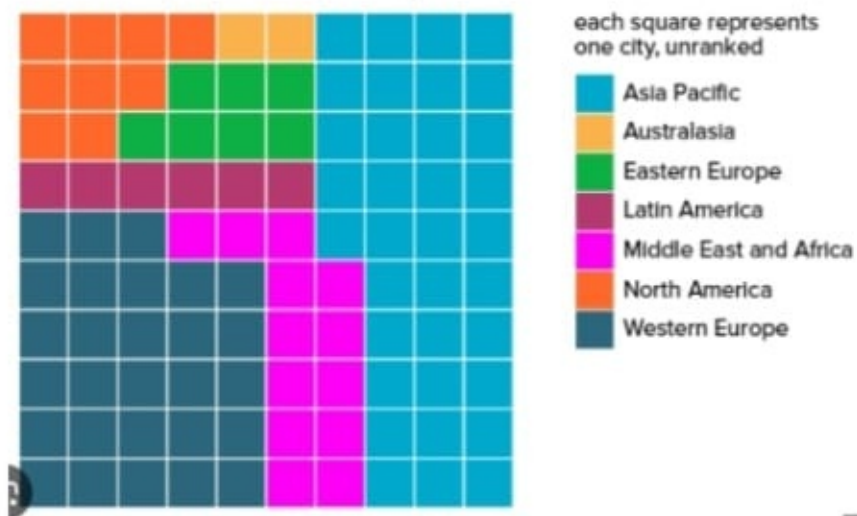
7. Jason has 20 book , 10 pens and 15 color pencil.
- Find the ratio of the number of color pencil to numbers of pens
 - Find the ratio of the numbers of book to numbers of pens

8. Bobby asked 300 students how they travelled to school.

Complete the grouped frequency table.

	Number of students	fraction	percent
walk	60		
bus	50		
Bike	45		
car	145		
Total	300		

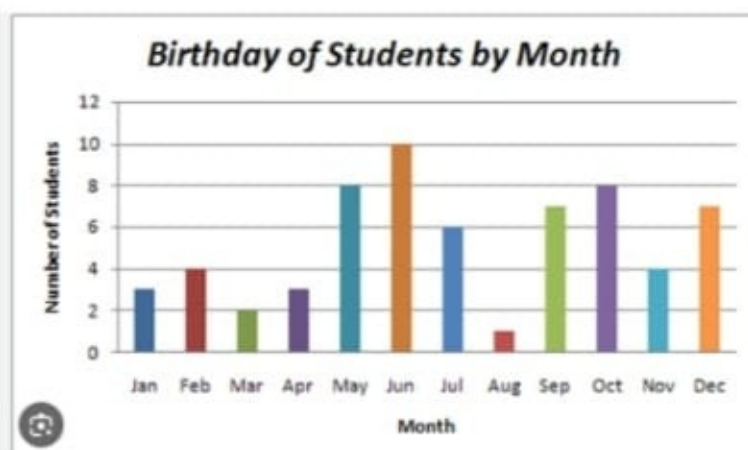
9. The waffle diagram show the percentage destination of tourism.



Complete the following sentences

- The most destination of tourism is
- The total people visit america are. . .

10. .



a. Show the table of favourite colors of children.

b. There are . . . students born on mei

c. The most popular birthday of students is . . .

d. The total of students are . . .