

# Credit Card Customer Report

Revenue

55M

Transaction Amount

45M

CSS

3.19

Income

576M

Client\_Num by Qtr

Week\_Start\_Date

All

4 3 2 1

>

>

Swipe

Online

Chip

M

F

Silver

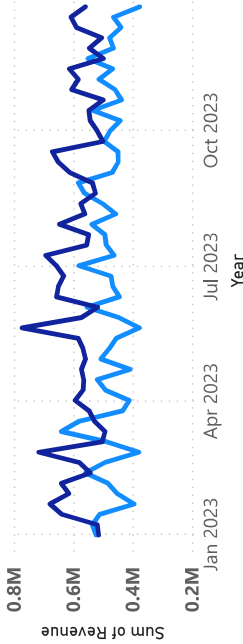
Blue

Gold

Platinum

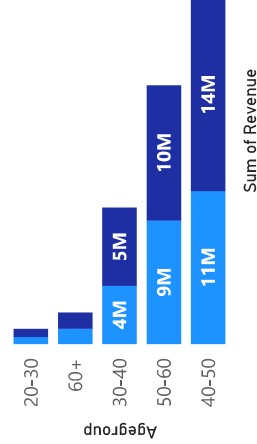
Revenue by Week

Gender ● F ● M



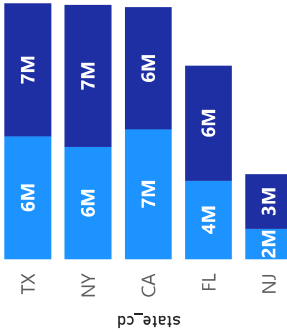
Revenue by Age Group

Gender ● F ● M



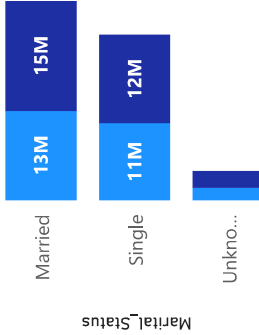
Revenue by Top 5 state

Gender ● F ● M



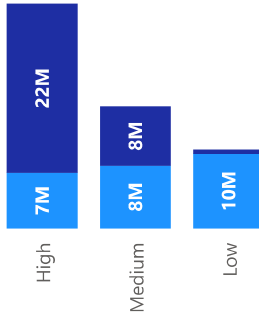
Revenue by Marital Status

Gend... ● F ● M



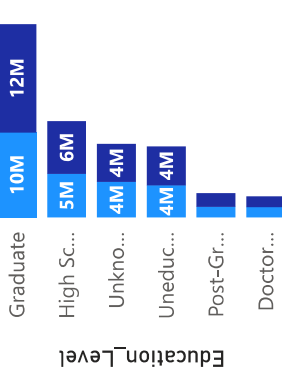
Revenue by Income Group

Gen... ● F ● M



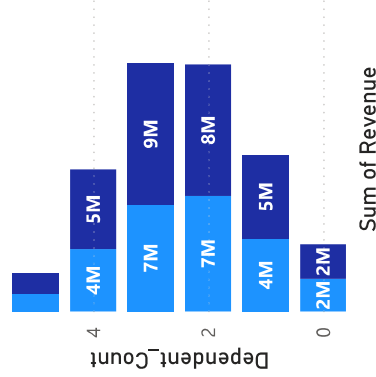
Revenue by education level

Gender ● F ● M



Revenue by Dependent Count

Gender ● F ● M



Customer\_Job Sum of Revenue Sum of Income Sum of Interest\_Earned

Blue-collar	69,04,279	72262158	95280
Businessman	1,73,87,832	186959919	253939
Govt	81,11,701	88773989	116001
Retirees	45,35,184	48675030	63035
Selfemployed	82,61,758	75313288	111974
White-collar	1,01,14,656	103930055	144107
Total	5,53,15,410	575914439	784338