

HR Attrition Analysis

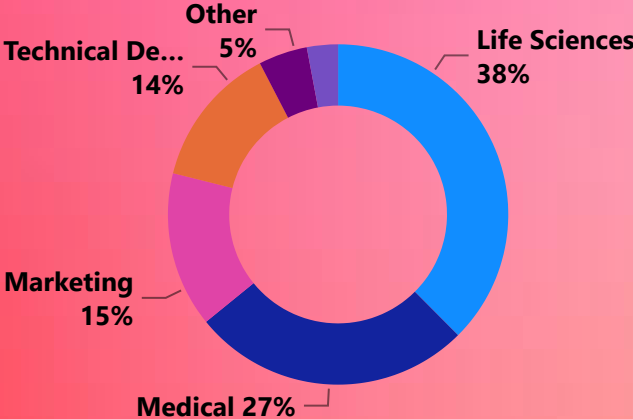
Human Resources

Research & Development

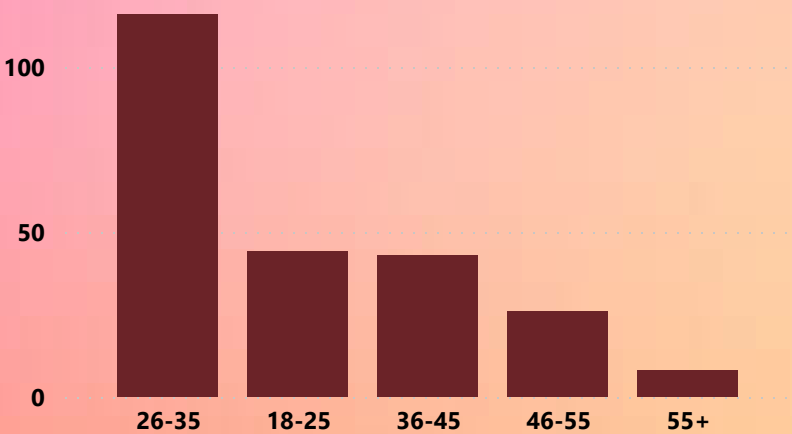
Sales

Total Employee	Attrition	Attrition Rate	Avg Age	Avg Salary	Avg Years	Avg Years	Avg Years
1473	237	16.1%	37	6.5K	7.0	884	589

Attrition by EducationField

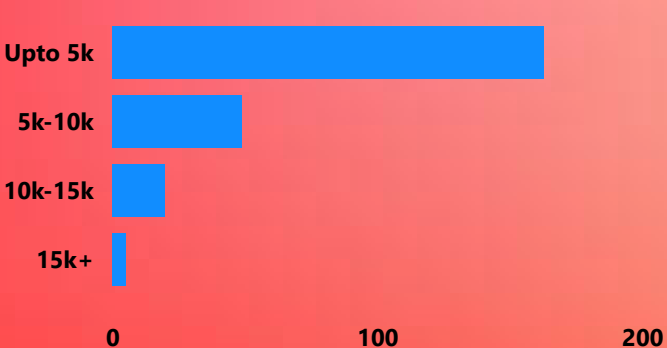


Attrition by AgeGroup

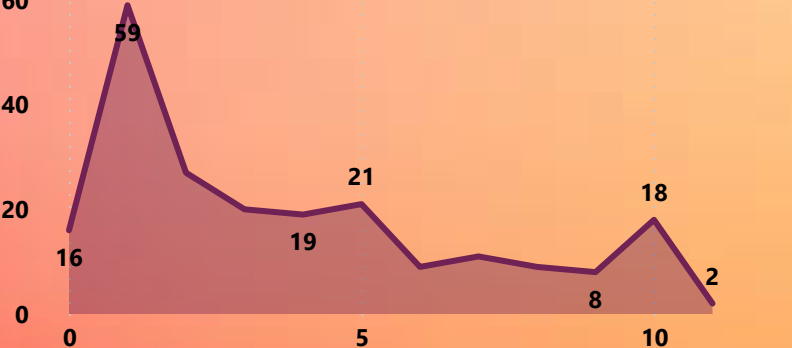


JobRole	1	2	3	4	Total
Sales Representative	7	10	9	7	33
Sales Executive	16	9	18	14	57
Research Scientist	13	10	15	9	47
Research Director	0	1	1	0	2
Manufacturing Director	2	2	4	2	10
Manager	1	2	1	1	5
Laboratory Technician	20	8	21	13	62
Human Resources	5	2	3	2	12
Healthcare Representative	2	2	1	4	9
Total	66	46	73	52	237

Attrition by Salary Slab



Attrition by Years At Company



Attrition by Job Role

