

Filter Panel

Outlet Location Type
All

Outlet Size
All

Item Type
All

\$1.20M

TOTAL SALES



\$141

AVG SALES



8523

NO. OF ITEMS



3.9

AVG RATING



Total Sales

Avg Sales

No. of Items

Avg rating

Fat Content

Low Fat Regular

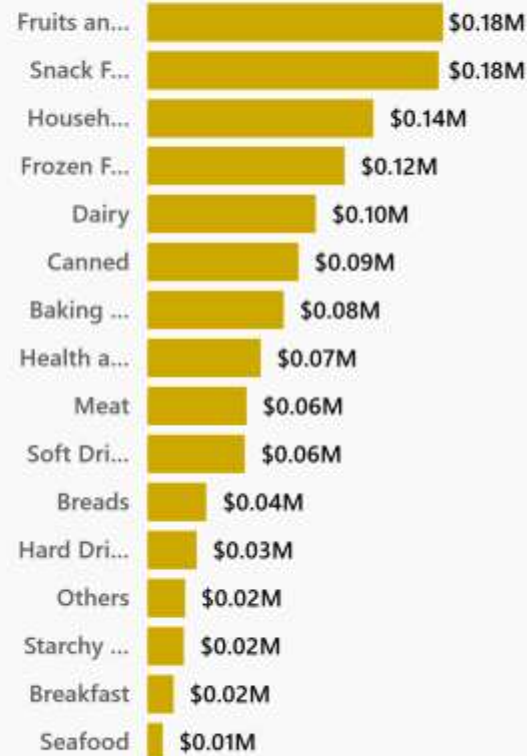


Fat by Outlate

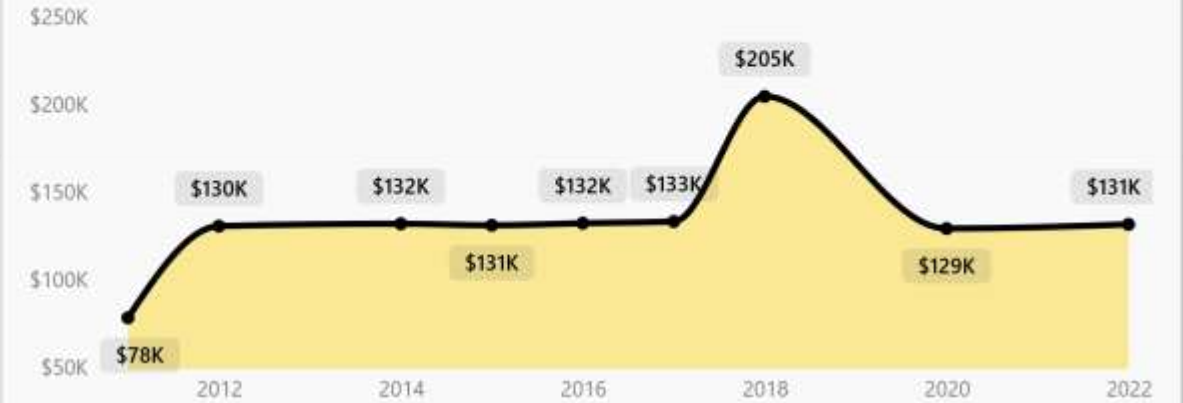
Low Fat Regular



Item Type

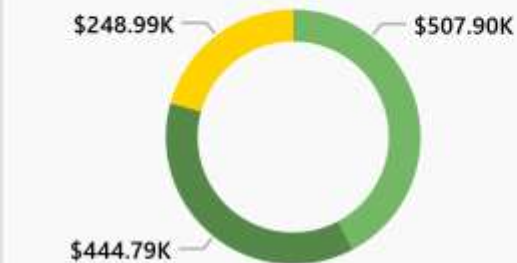


Outlet Establishment

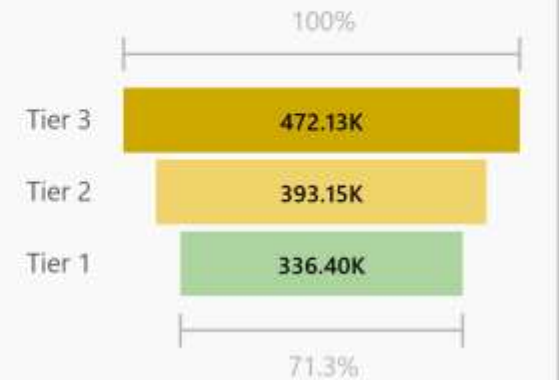


Outlate Size

Medium Small High



Outlate Location



Outlet Type	Total Sales	No. of Items	Avg Sales	Avg rating	Item Visibility
Grocery Store	\$151.94K	1083	\$140	3.9	0.10
Supermarket Type1	\$787.55K	5577	\$141	3.9	0.06
Supermarket Type2	\$131.48K	928	\$142	3.9	0.06
Supermarket Type3	\$130.71K	935	\$140	3.9	0.06