



HOSPITAL DASHBOARD

MONTHLY VIEW

Year

2024

Month Name

Jan

No. of Patients

513



Avg Wait Time

36.3 Min



Patient Satisfaction Score

4.96



No. of Patients Referred

214



Patient Admission Status

| Admission Status | Patients | % of Total |
|------------------|----------|------------|
| Admitted | 269 | 52.44% |
| Not Admitted | 244 | 47.56% |



% of Patients Seen Within 30 Min


197 (38.4%)



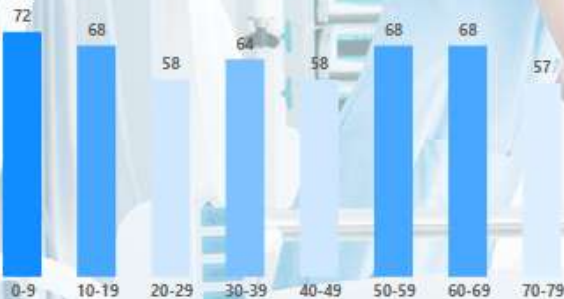
316 (61.6%)

Target Missed
Within Target

No of Patients by Day and Hour



No of Patients by Age Group



No. of Patients by Gender

241 (46.98%)



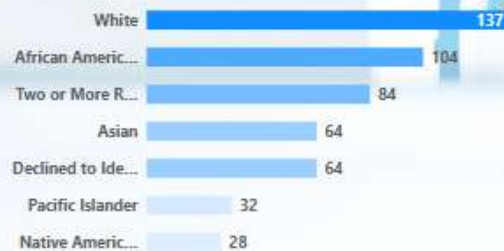
272 (53.02%)

Male
Female

No of Patients by Department Referral



No. of Patients Race



Monthly View

Consolidated View

Patient Details

| Hours | Mon | Tue | Wed | Thu | Fri | Sat | Sun |
|-------|-----|-----|-----|-----|-----|-----|-----|
| 23-24 | 11 | 10 | 5 | 5 | 9 | 7 | 3 |
| 21-22 | 8 | 9 | 4 | 4 | 7 | 2 | 4 |
| 19-20 | 8 | 5 | 3 | 6 | 5 | 4 | 5 |
| 17-18 | 9 | 9 | 9 | 7 | 7 | 3 | 4 |
| 15-16 | 6 | 4 | 5 | 6 | 2 | 4 | 9 |
| 13-14 | 8 | 5 | 10 | 5 | 1 | 7 | 4 |
| 11-12 | 10 | 7 | 10 | 8 | 5 | 7 | 10 |
| 09-10 | 7 | 5 | 11 | 6 | 6 | 11 | 9 |
| 07-08 | 7 | 4 | 4 | 4 | 4 | 4 | 3 |
| 05-06 | 12 | 5 | 6 | 4 | 4 | 3 | 10 |
| 03-04 | 5 | 7 | 5 | 10 | 3 | 5 | 8 |
| 00-02 | 4 | 2 | 5 | 5 | 6 | 11 | 3 |



HOSPITAL DASHBOARD

CONSOLIDATED VIEW

01-04-2023 14-04-2024

No. of Patients

5996



Avg Wait Time

35.3 Min



Patient Satisfaction Score

5.01



No. of Patients Referred

2494



Patient Admission Status

| Admission Status | Patients | % of Total |
|------------------|----------|------------|
| Admitted | 2998 | 50.00% |
| Not Admitted | 2998 | 50.00% |

% of Patients Seen Within 30 Min

2K (41.06%)

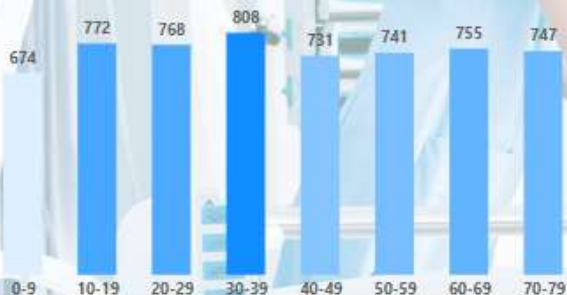


Target Missed

Within Target

4K (58.94%)

No. of Patients by Age Group



No. of Patients by Gender

0K (0.25%)

3K (48.45%)



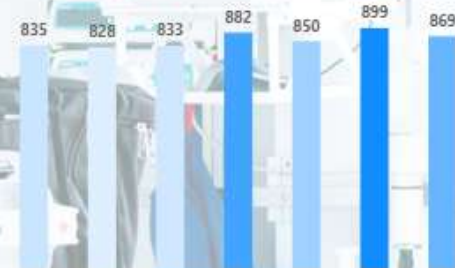
Male

Female

Not Confirmed

3K (51.3%)

No. of Patients by Day and Hour



| Hours | Mon | Tue | Wed | Thu | Fri | Sat | Sun |
|-------|-----|-----|-----|-----|-----|-----|-----|
| 23-24 | 69 | 78 | 69 | 71 | 80 | 77 | 68 |
| 21-22 | 68 | 68 | 63 | 77 | 61 | 72 | 85 |
| 19-20 | 77 | 52 | 64 | 75 | 81 | 65 | 70 |
| 17-18 | 67 | 73 | 74 | 76 | 61 | 64 | 62 |
| 15-16 | 64 | 58 | 75 | 81 | 60 | 72 | 87 |
| 13-14 | 71 | 72 | 76 | 68 | 75 | 89 | 66 |
| 11-12 | 75 | 73 | 65 | 69 | 83 | 71 | 72 |
| 09-10 | 77 | 70 | 68 | 77 | 65 | 87 | 72 |
| 07-08 | 58 | 69 | 74 | 77 | 76 | 67 | 69 |
| 05-06 | 81 | 74 | 72 | 71 | 61 | 74 | 78 |
| 03-04 | 63 | 75 | 61 | 75 | 68 | 81 | 62 |
| 00-02 | 65 | 66 | 72 | 65 | 79 | 80 | 78 |

Monthly View

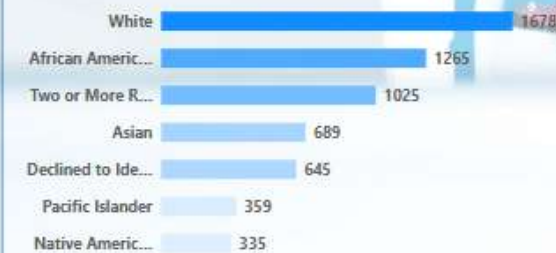
Consolidated View

Patient Details

No. of Patients by Department Referral



No. of Patients Race





HOSPITAL DASHBOARD

PATIENT DETAILS

01-04-2023 30-10-2024



| Patient Id | Patient Name | Patient Gender | Patient Age | Patient Admin Date | Patient Race | Patient Waittime | Department Referral | Admission Status |
|-------------|---------------|----------------|-------------|--------------------|-------------------------------|------------------|---------------------|------------------|
| 111-50-6779 | E Enrigo | Female | 40 | 06 August 2023 | African American | 51 | Cardiology | Not Admitted |
| 113-42-6171 | Q Karadzas | Female | 10 | 21 August 2023 | Declined to Identify | 52 | Cardiology | Admitted |
| 114-45-5732 | I Isham | Female | 43 | 17 October 2024 | White | 18 | Cardiology | Admitted |
| 115-32-2532 | P Bowker | Male | 31 | 16 February 2024 | White | 29 | Cardiology | Admitted |
| 118-32-9062 | A Mattosoff | Female | 33 | 12 June 2023 | White | 16 | Cardiology | Admitted |
| 121-51-9644 | P O'Sullivan | Female | 27 | 29 August 2023 | White | 20 | Cardiology | Not Admitted |
| 124-08-6381 | W Keyworth | Male | 67 | 15 June 2024 | Declined to Identify | 29 | Cardiology | Admitted |
| 125-71-2639 | G O'Neill | Female | 51 | 21 October 2023 | African American | 33 | Cardiology | Admitted |
| 138-04-7377 | A O'Dyvoy | Male | 61 | 09 March 2024 | White | 45 | Cardiology | Not Admitted |
| 139-14-2557 | Y Janks | Male | 24 | 13 April 2023 | Native American/Alaska Native | 18 | Cardiology | Admitted |
| 142-87-7640 | P Shallcross | Female | 41 | 14 September 2024 | Asian | 20 | Cardiology | Not Admitted |
| 145-40-1045 | V Prangle | Female | 12 | 05 June 2023 | African American | 44 | Cardiology | Admitted |
| 151-12-1817 | R Murrhaupt | Female | 17 | 19 March 2024 | Asian | 58 | Cardiology | Admitted |
| 151-80-2492 | L MacSwayde | Male | 7 | 04 May 2024 | Asian | 44 | Cardiology | Admitted |
| 152-63-9780 | D MacNeil | Female | 54 | 09 October 2024 | African American | 13 | Cardiology | Admitted |
| 154-03-1861 | Q Martt | Female | 57 | 25 April 2024 | White | 55 | Cardiology | Not Admitted |
| 154-08-4257 | X Coventon | Female | 59 | 02 August 2023 | White | 13 | Cardiology | Not Admitted |
| 159-55-1671 | T Merryfield | Female | 50 | 26 April 2024 | African American | 26 | Cardiology | Admitted |
| 166-10-4126 | M Nockalls | Female | 71 | 12 March 2024 | Declined to Identify | 28 | Cardiology | Admitted |
| 175-49-8550 | B Nisot | Female | 63 | 01 January 2024 | Pacific Islander | 36 | Cardiology | Admitted |
| 176-32-3686 | N Brimson | Male | 26 | 08 April 2023 | White | 10 | Cardiology | Not Admitted |
| 182-89-0226 | R Lothlorien | Female | 74 | 12 April 2023 | African American | 26 | Cardiology | Not Admitted |
| 183-15-3162 | H Finby | Male | 75 | 30 September 2023 | White | 23 | Cardiology | Admitted |
| 185-10-7325 | I Sibery | Female | 59 | 11 July 2024 | Native American/Alaska Native | 21 | Cardiology | Admitted |
| 192-05-5593 | Q Borges | Female | 33 | 18 May 2024 | African American | 55 | Cardiology | Not Admitted |
| 195-51-1109 | D Earpe | Male | 63 | 30 June 2024 | White | 60 | Cardiology | Not Admitted |
| 205-05-3780 | L McColl | Male | 21 | 25 July 2023 | Asian | 52 | Cardiology | Not Admitted |
| 205-08-4156 | Q Tschirasche | Male | 20 | 14 Januarv 2024 | White | 30 | Cardioloav | Admitted |

Monthly View

Consolidated View

Patient Details