



UBER



Overall



Vehicle Type



Revenue



Cancellation



Ratings

Date

03-07-2024



25-07-2024



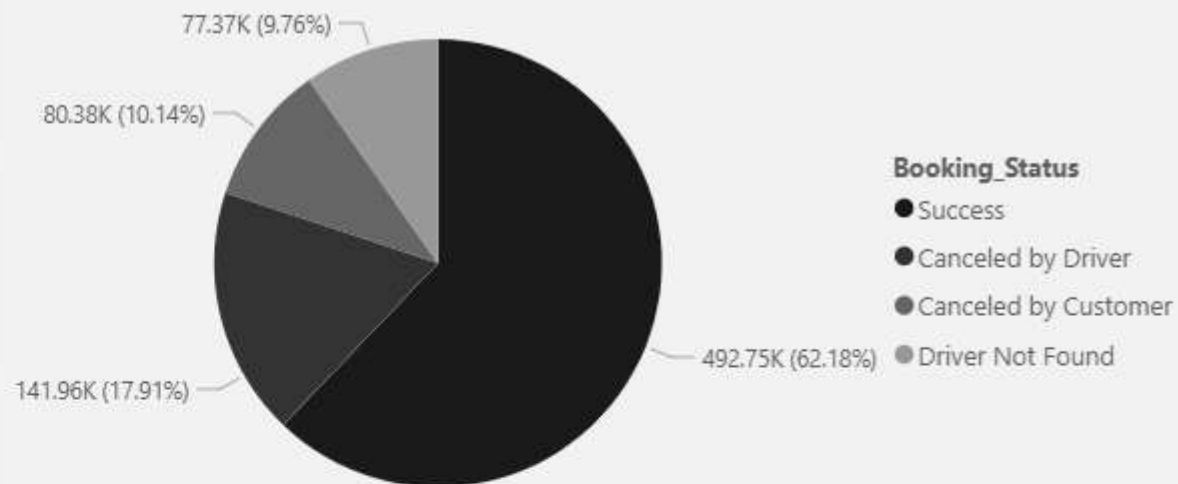
Total Bookings

792.46K

Total Booking Value

268M

Booking Status Breakdown



Rider Volume Over Time





UBER



Overall



Vehicle Type



Revenue



Cancellation



Ratings

03-07-2024



25-07-2024



Vehicle Type	Total Booking Value	Success Booking Value	Avg. Distance Travelled	Total Distance Travelled
 Prime Sedan	63M	39M	25	2M
 Prime SUV	61M	38M	25	2M
 Prime Plus	62M	39M	25	2M
 Mini	60M	37M	25	2M
 Auto	62M	38M	10	702K
 Bike	62M	38M	25	2M
 E-Bike	63M	39M	25	2M



UBER



Overall



Vehicle Type



Revenue

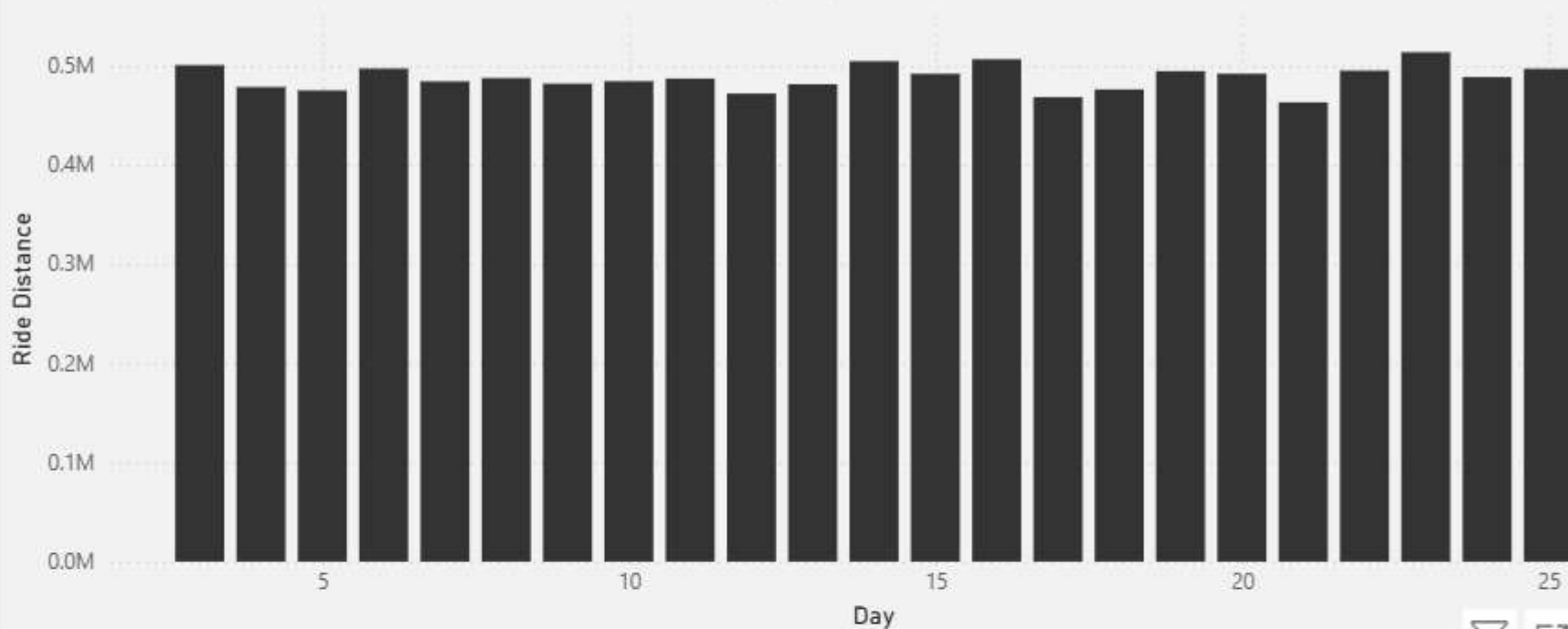


Cancellation



Ratings

Revenue by Payment Method



Date

03-07-2024



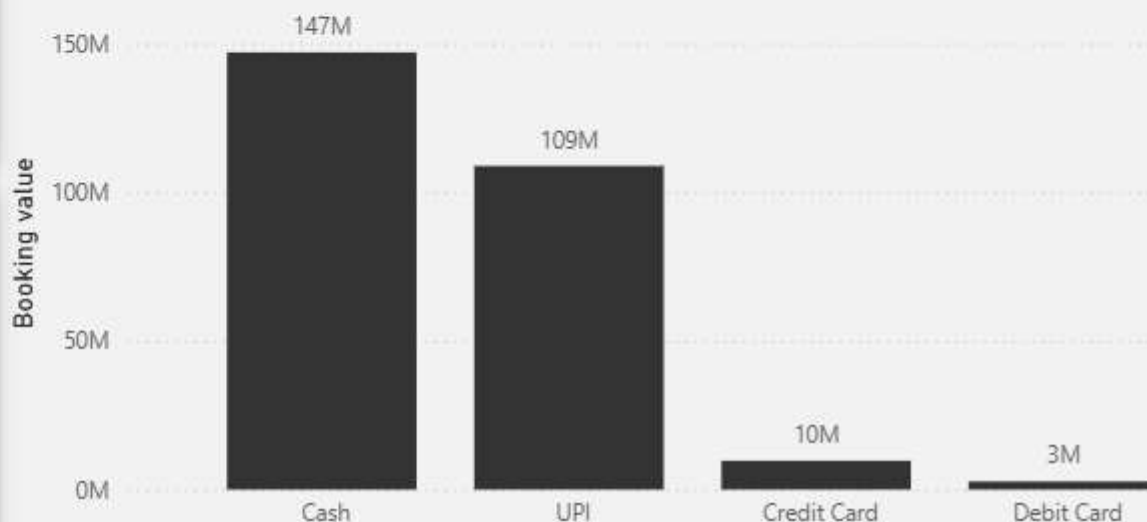
25-07-2024



Top 5 Customers

Customer_ID	Sum of Booking_Value
CID933539	77365
CID635848	69664
CID792698	66855
CID889014	65590
CID995196	57202
Total	336676

Revenue by Payment Method





UBER



Overall



Vehicle Type



Revenue



Cancellation



Ratings

Date

03-07-2024



25-07-2024



Total Bookings

792.46K

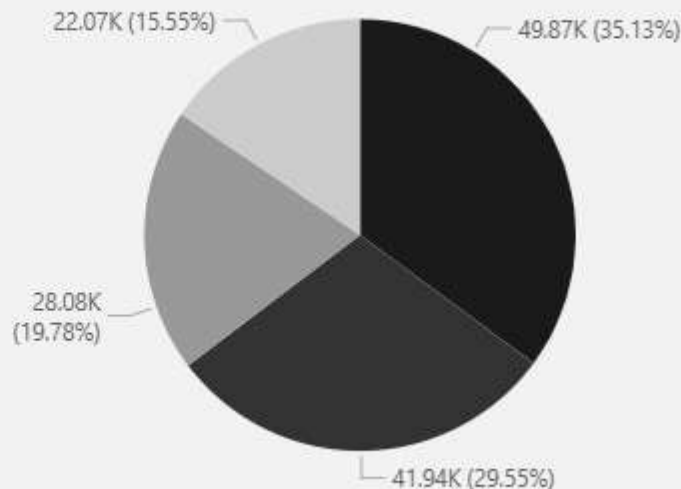
Success Bookings

492.75K

Canceled Bookings

222.34K

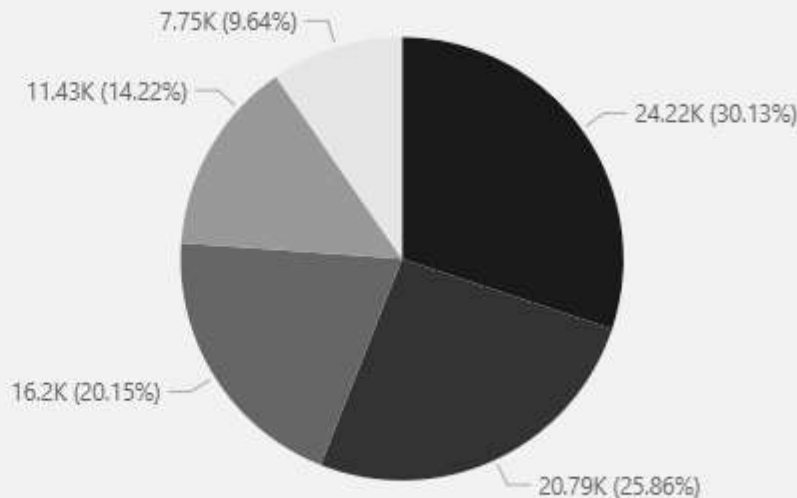
Canceled Ride by Drivers



Canceled_Rides_by_Driver

- Personal & Car related issue
- Customer related issue
- Customer was coughing/sick
- More than permitted people...

Canceled Ride by Customers



Canceled_Rides_by_Customer

- Driver is not moving toward...
- Driver asked to cancel
- Change of plans
- AC is Not working
- Wrong Address



Overall



Vehicle Type



Revenue



Cancellation



Ratings

Date

03-07-2024



25-07-2024



Driver Ratings

Prime Sedan	Prime SUV	Prime Plus	Mini	Auto	Bike	E-Bike
3.99	4.01	4.00	3.99	4.00	3.98	4.01

Customer Ratings

Prime Sedan	Prime SUV	Prime Plus	Mini	Auto	Bike	E-Bike
4.00	4.00	4.01	3.99	4.00	3.99	3.98