

BANKING DATA ANALYSIS

VIRENDRA
BACHHAV

account_type

All

state

All

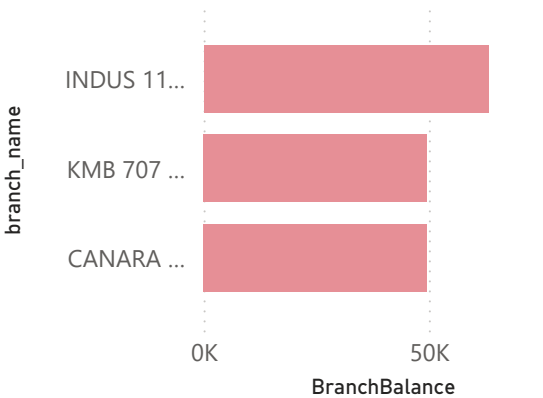
Total Account Balance

1.01M

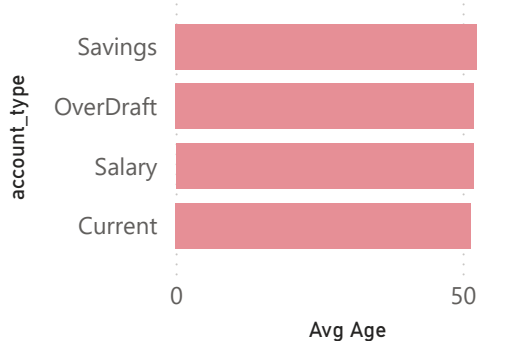
Average Balance for New Accounts

5.27K

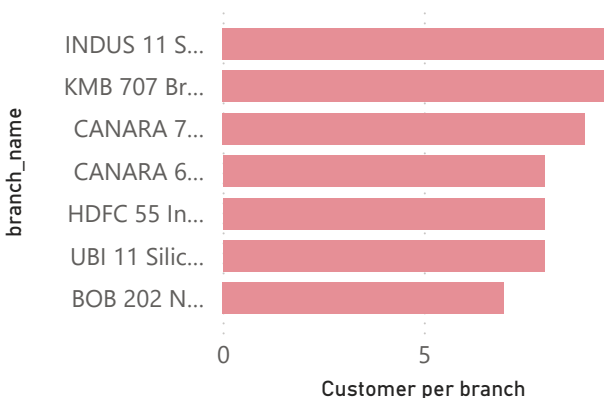
Top 3 Brances by Balance



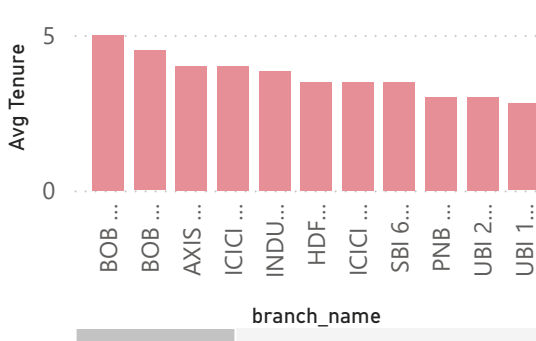
Average Age by Account Type



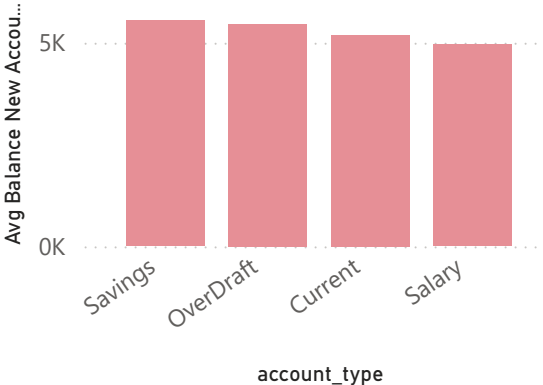
Branch With Most Customer



Average tenure of employees by branch



Average Balance Per Account Type



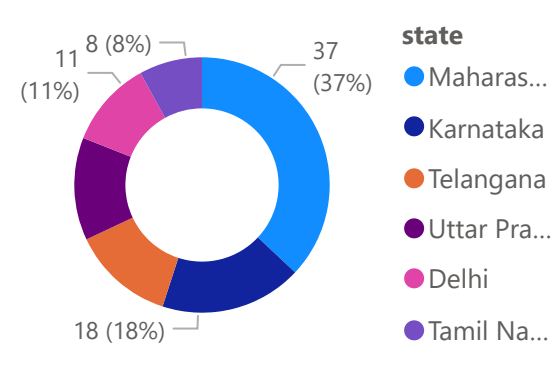
Branch Profitability

branch_name	Branch Profitability
AXIS 12 Green Avenue	29,531.40
AXIS 404 Connaught Place	18,830.95
AXIS 707 Brigade Road	30,449.88
BOB 101 Residency Road	19,859.84
BOB 11 Silicon Valley	16,465.89
BOB 123 MG Road	35,411.57
BOB 202 Nehru Place	27,369.64
BOB 78 Royal Street	41,918.56
CANARA 606 Juhu Beach	47,111.11
Total	
1,011,905.66	

Branches with Balance > \$8,000

branch_name	High Branch Blance
INDUS 11 Silicon Valley	63242
KMB 707 Brigade Road	49615
CANARA 707 Brigade Road	49568
CANARA 606 Juhu Beach	47111
INDUS 123 MG Road	42622
BOB 78 Royal Street	41919
ICICI 55 Info Park	41790
Total	
1011906	

Customer Distribution by State



BANKING DATA ANALYSIS

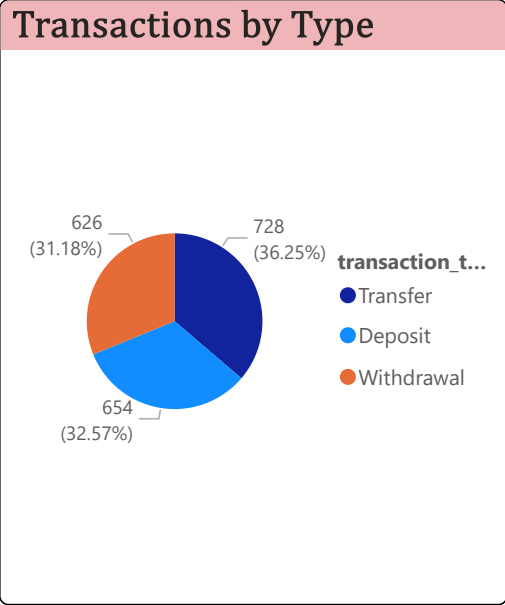
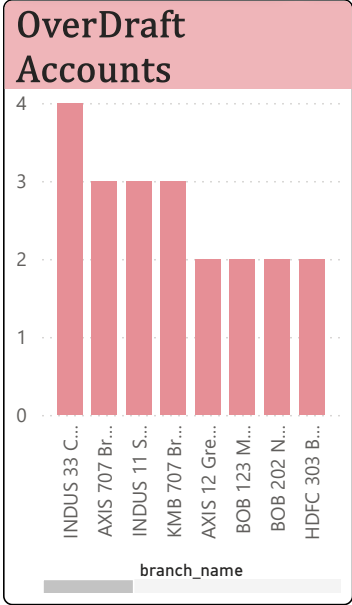
account_type

All

state

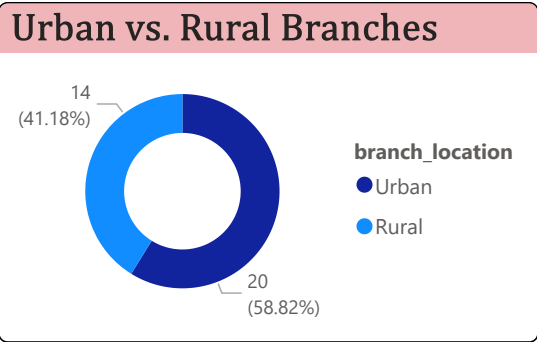
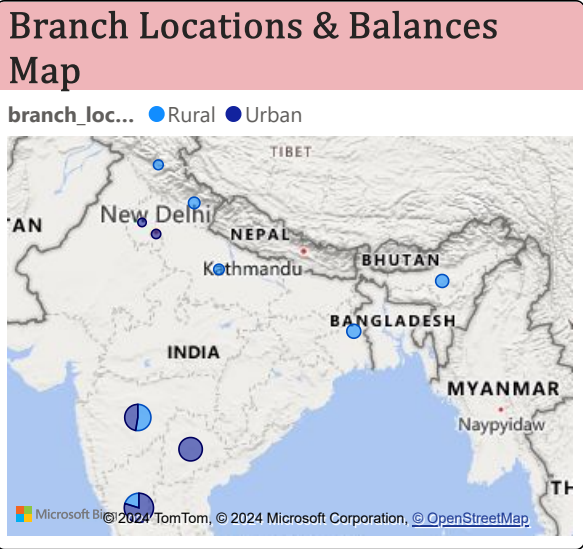
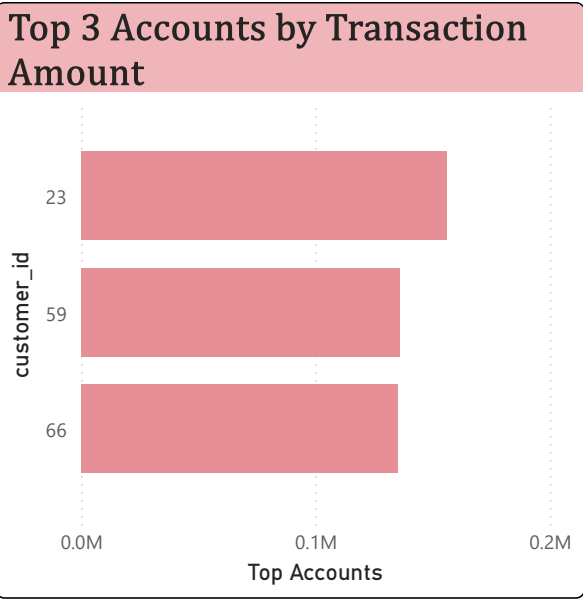
All

VIRENDRA
BACHHAV



Top 3 Customers by Transactions & Balance

customer_id	Top Customers by Transactions	Top Customers by Balance
36	72,678.03	26,053.94
48	53,235.14	24,611.95
Total	195,881.78	73,837.56



Branches with More Than Two Employees

branch_name	Employees in Branch
UBI 456 Park Street	5
UBI 12 Green Avenue	5
UBI 11 Silicon Valley	3
SBI 606 Juhu Beach	4
Total	92

