

COFFEE SHOP SALES

Sales

Month

Jan 2023



Jan 2023

Mon Tue Wed Thu Fri Sat Sun

2	3	4	5	6	7	8
9	10	11	12	13	14	15
16	17	18	19	20	21	22
23	24	25	26	27	28	29
30	31					

Hover on the visual to see details

Sales by Weekday / Weekend

Weekend
\$23K (28.36%)

\$82K

Total Sales

Weekday
\$59K (71.64%)

Sales by Store Location

Hell's Kitchen | \$27.82K

+inf vs LM

Astoria | \$27.31K

+inf vs LM

Lower Manhattan | \$26.54K

+inf vs LM

Total Sales

\$82K

+inf vs LM

Total Orders

17314

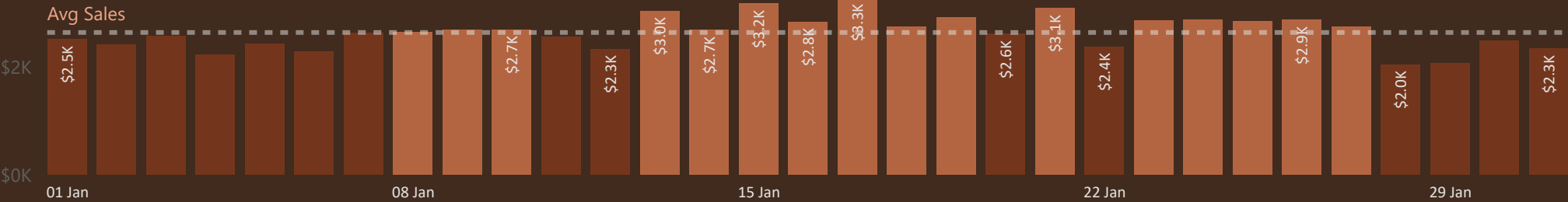
+inf vs LM

Total Quantity Sold

24870

+inf vs LM

Sales Trend Over the Period



Sales by Product Category

Coffee | \$31.26K

+inf

Tea | \$22.62K

+inf

Bakery | \$9.54K

+inf

Drinking Chocolate | \$8.34K

+inf

Coffee beans | \$5.25K

...

Branded | \$1.89K

Loose Tea | \$1.29K

Flavours | \$0.97K

Packaged Chocolate | \$0.52K

Sales by Product Category

Barista Espresso | \$10.46K

+inf

Brewed Chai tea | \$8.76K

+inf

Hot chocolate | \$8.34K

+inf

Gourmet brewed coffee | \$8.07K

+inf

Brewed Black tea | \$5.54K

+inf

Brewed herbal tea | \$5.44K

+inf

Organic brewed coffee | \$4.61K

+inf

Premium brewed coffee | \$4.53K

+inf

Scone | \$4.35K

+inf

Drip coffee | \$3.58K

+inf

Sales by Days | Hours

	\$13K	\$14K	\$10K	\$11K	\$11K	\$10K	\$13K	
Hour	Mon	Tue	Wed	Thu	Fri	Sat	Sun	Total
6	\$0K	\$1K	\$1K	\$1K			\$0K	\$2K
7	\$1K	\$1K	\$1K	\$1K	\$1K	\$1K	\$1K	\$8K
8	\$2K	\$1K	\$1K	\$1K	\$2K	\$2K	\$1K	\$10K
9	\$2K	\$2K	\$1K	\$1K	\$1K	\$2K	\$2K	\$11K
10	\$2K	\$2K	\$1K	\$1K	\$1K	\$2K	\$1K	\$10K
11	\$1K	\$1K	\$1K	\$1K	\$0K	\$1K	\$1K	\$5K
12	\$1K	\$1K	\$1K	\$1K	\$1K	\$1K	\$1K	\$5K
13	\$1K	\$1K	\$1K	\$1K	\$0K	\$1K	\$1K	\$5K
14	\$1K	\$1K	\$1K	\$1K	\$1K	\$0K	\$1K	\$5K
15	\$1K	\$1K	\$1K	\$1K	\$1K	\$1K	\$1K	\$5K
16	\$1K	\$1K	\$1K	\$1K	\$1K	\$1K	\$1K	\$5K
17	\$1K	\$1K	\$1K	\$1K	\$1K	\$1K	\$1K	\$5K
18	\$1K	\$0K	\$0K	\$1K	\$1K	\$0K	\$1K	\$4K
19	\$0K	\$1K	\$0K	\$0K	\$0K	\$0K	\$1K	\$3K
20								\$0K

Total Sales

01 January 2023

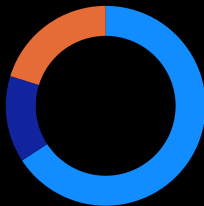
\$6,98,812

Total Orders

149116

Total Quantity Sold

214470



● Sales

● Orders

● Qty

▼ vs LM

Total Sales

Fri

Hour No: 12

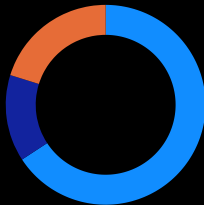
\$6,98,812

Total Orders

149116

Total Quantity Sold

214470



● Sales

● Orders

● Qty

▼ vs LM