

## FILTER PANEL

Outlet Location Type

All

Outlet Size

All

Item Type

All

**\$1.20M**

TOTAL SALES



**\$141**

AVERAGE SALES

**8523**

NO OF ITEMS



**3.9**

AVERAGE RATING



Total sales Average Sales No of items Avg rating

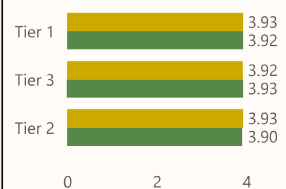
### FAT CONTENT

Low Fat Regular

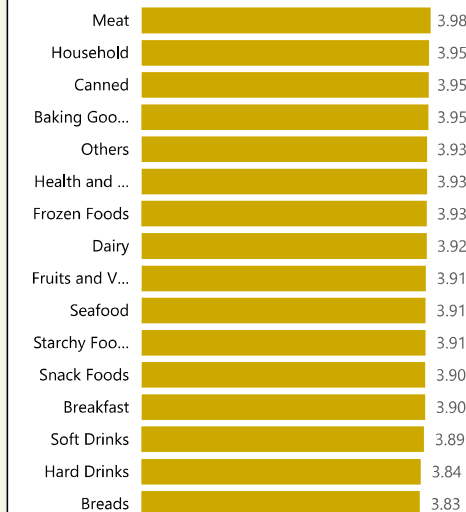


### FAT BY OUTLET

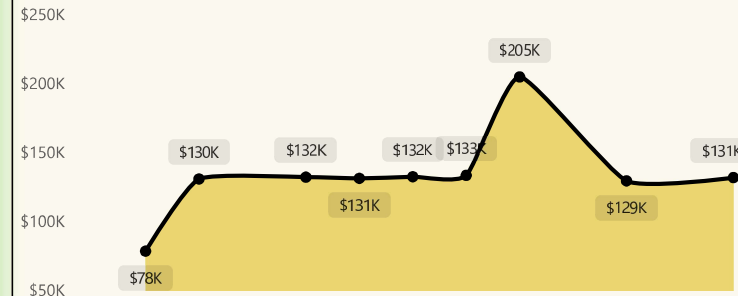
Low Fat Regular



### ITEM TYPE

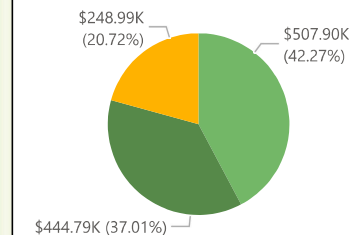


### OUTLET ESTABLISHMENT

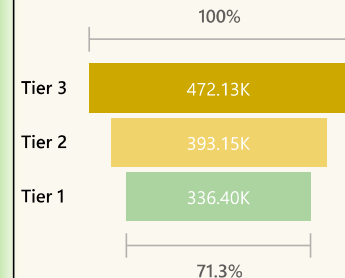


### OUTLET SIZE

Outlet ... Medium Small High



### OUTLET LOCATION



### OUTLET TYPE

Outlet Type	Total sales	No of items	Average Sales	Avg rating	Item Visibility
Supermarket Type2	\$131.48K	928	\$142	4	0.06
Grocery Store	\$151.94K	1083	\$140	4	0.10
Supermarket Type1	\$787.55K	5577	\$141	4	0.06
Supermarket Type3	\$130.71K	935	\$140	4	0.06