

CREDIT CARD TRANSACTION REPORT

Week_Start_Date

All

Q4

Q3

Q2

Q1

Silver

Blue

Gold

Platinum

Mid

Low

High

F

M

Revenue

55.3M

Total Transactions

44.5M

Interest Earned

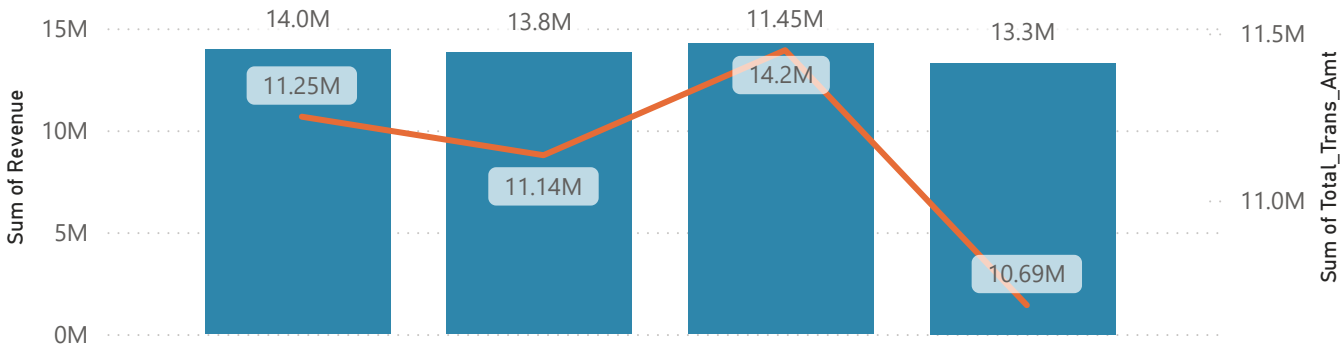
7.8M

Total Transactions Volume

655.7K

QTR Revenue & Total Trans Count

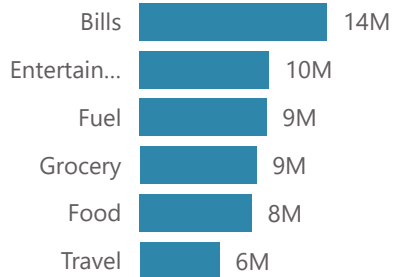
Sum of Revenue Sum of Total_Trans_Amt



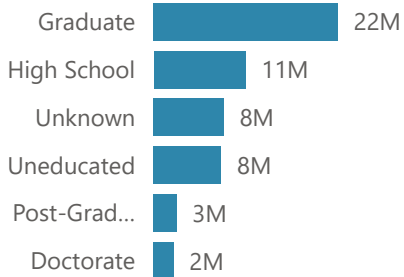
Card_Category Sum of Revenue Sum of Total_Trans_Amt Sum of Interest_Earned

Blue	46,139,397.74	36957875	6,495,887.74
Silver	5,586,332.28	4586746	812,081.28
Gold	2,454,072.16	2024078	373,784.16
Platinum	1,135,608.05	953314	161,629.05
Total	55,315,410.23	44522013	7,843,382.23

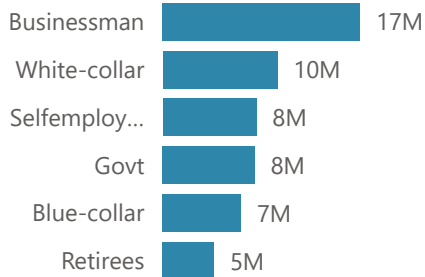
Sum of Revenue by Exp Type



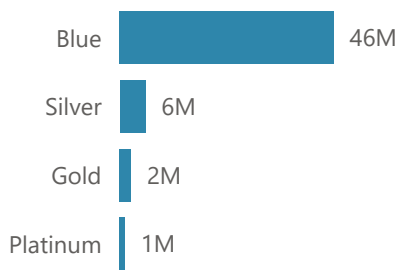
Sum of Revenue by Education_Level



Sum of Revenue by Customer_Job



Sum of Revenue by Card_Category



Sum of Revenue by Use Chip

