


AIRLINE PRICE PREDICTION ANALYSIS



TOTAL AIRLINES

6

TOTAL FLIGHTS

1561

AVG ECONOMY PRICE

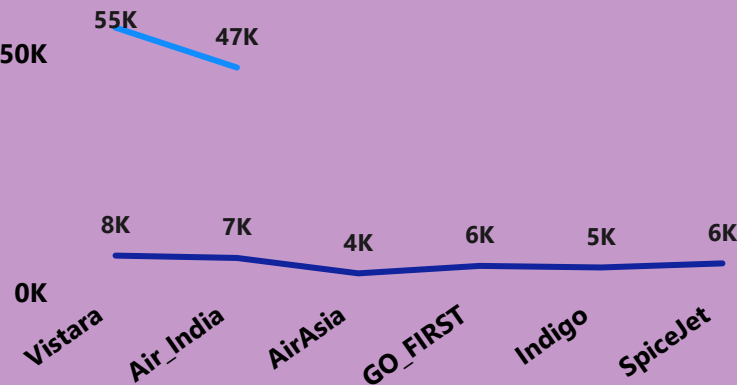
₹ 6.57K

AVG BUSINESS PRICE

₹ 52.54K

Avg Business and Economy Price by airline

● Avg Business Price ● Avg Economy Price



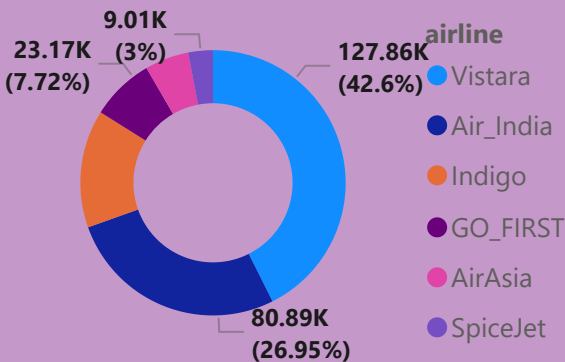
Change In Price (Departure VS Arrival)

departure_time	arrival_time	Average Price	Avg Business Price
Night	Evening	31,426	5
Early_Morning	Late_Night	29,638	5
Late_Night	Night	29,440	5
Evening	Morning	28,326	5
Night	Afternoon	28,115	5
Morning	Night	26,828	5
Afternoon	Morning	26,057	5
Early_Morning	Night	25,792	5
Niaht	Mornina	25,574	5
Total		20,890	5

Change In Price(Economy VS Business)

airline	Avg Economy Price	Avg Business Price
Vistara	7,807	55,477
Air_India	7,314	47,131
SpiceJet	6,179	
GO_FIRST	5,652	
Indigo	5,324	
AirAsia	4,091	
Total	6,572	52,540

Market Share Of Airlines



Change In Price (Source VS Destination)

destination_city	Bangalore	Chennai
source_city	Avg Economy Price	Avg Business Price
Bangalore		
Chennai	7,175	53,113
Delhi	6,176	48,576
Hyderabad	6,235	50,358
Kolkata	7,472	58,681
Mumbai	6,433	57,971
Total	6,618	53,833

Urgent Ticket Price (Economy VS Business)



GO TO
CHANGE
IN PRICE
DASHBOA
RD

Change In Price (Source VS Destination)

destination_city ▲ source_city	Bangalore		Chennai		Delhi		Hyderabad	
	Avg Economy Price	Avg Business Price	Avg Economy Price	Avg Business Price	Avg Economy Price	Avg Business Price	Avg Economy Price	Avg Business Price
Bangalore			7,106	52,437	6,125	48,144	6,360	50,399
Chennai	7,175	53,113			6,076	52,443	5,961	51,561
Delhi	6,176	48,576	6,102	52,032			6,031	44,451
Hyderabad	6,235	50,358	6,050	51,132	6,072	44,251		
Kolkata	7,472	58,681	8,012	56,503	7,161	55,047	7,489	54,731
Mumbai	6,433	57,971	6,421	55,703	5,889	43,846	5,775	51,591
Total	6,618	53,833	6,642	53,617	6,251	48,088	6,306	50,421

Change In Price (Departure VS Arrival)

departure_time	arrival_time	Average Price ▼	Avg Business Price	Avg Economy Price
Night	Evening	31,426	55,414	8,009
Early_Morning	Late_Night	29,638	53,981	8,051
Late_Night	Night	29,440	50,083	8,003
Evening	Morning	28,326	57,506	7,305
Night	Afternoon	28,115	54,242	7,266
Morning	Night	26,828	58,343	7,823
Afternoon	Morning	26,057	53,344	7,550
Early_Morning	Night	25,792	55,857	7,293
Night	Morning	25,574	55,439	6,388
Evening	Afternoon	25,570	51,673	7,442
Early_Morning	Evening	24,804	56,520	7,479
Evening	Evening	24,613	52,266	6,790
Morning	Late_Night	23,625	54,673	6,072
Morning	Early_Morning	22,626	45,425	6,709
Morning	Evening	21,637	56,586	7,492
Late_Night	Evening	21,217	50,119	7,669
Total		20,890	52,540	6,572

Change In Price(Economy VS Business)

airline	Avg Economy Price ▼	Avg Business Price
Vistara	7,807	55,477
Air_India	7,314	47,131
SpiceJet	6,179	
GO_FIRST	5,652	
Indigo	5,324	
AirAsia	4,091	
Total	6,572	52,540

GO TO
MAIN
DASHBO
ARD