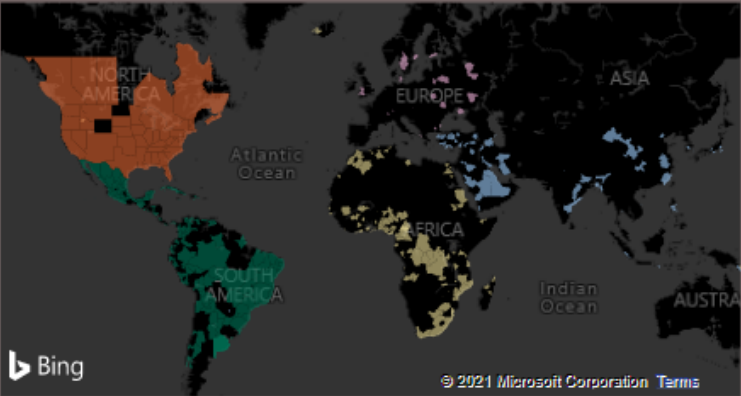


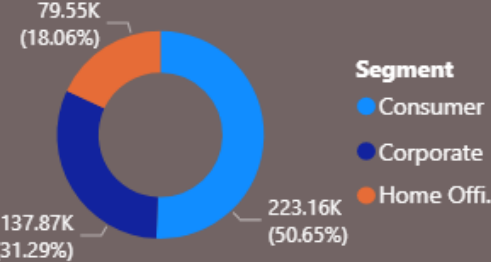
Global Superstore Sales

State and Market

Market ● Africa ● Asia Pacific ● Europe ● LATAM ● USCA



Shipping Cost by Segment



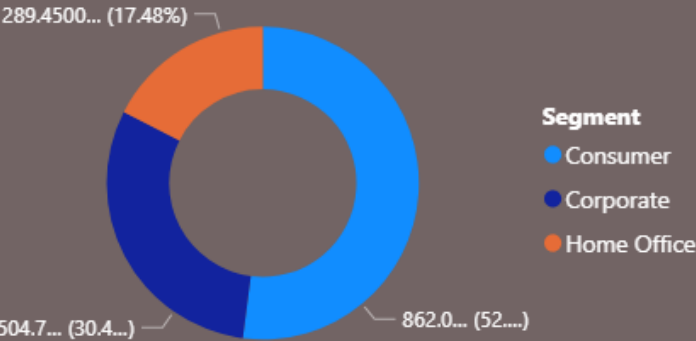
Sales

\$4.11M

Quantity



Discount by Segment



Avg. Delivery Days

4

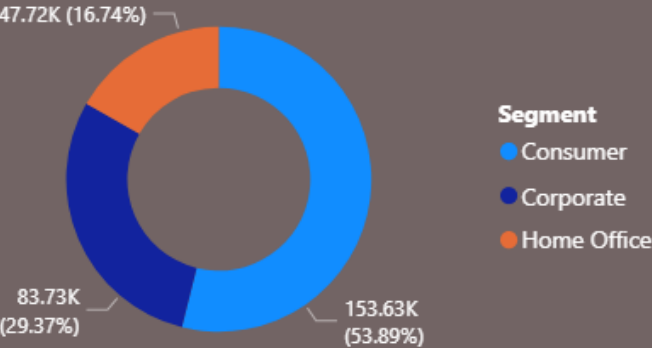
Returned Order

1079

Top 10 Customer

Category	Art Ferguson	Bart Watters	Cari Sayre	Greg Tran	Joe El
Furniture	\$13,248.758700000002	\$12,877.7006	\$15,620.293	\$15,690.046999999999	\$13,5
Bookcases	\$4,075.405	\$592.794	\$6,875.8259999999991	\$6,366.8150000000005	\$6,0
Chairs	\$4,570	\$3,109.6756000000005	\$5,647.0059999999994	\$8,948.085	\$4,
Furnishings	\$2,137.2327000000005	\$822.712	\$462.33300000000008	\$375.14699999999993	\$
Tables	\$2,466.121	\$8,352.519	\$2,635.128		\$2,
Total	\$13,248.758700000002	\$12,877.7006	\$15,620.293	\$15,690.046999999999	\$13,5

Profit by Segment



Global Superstore Sales

Year

2012

2013

2014

2015

Sales

\$1.58M

Quantity



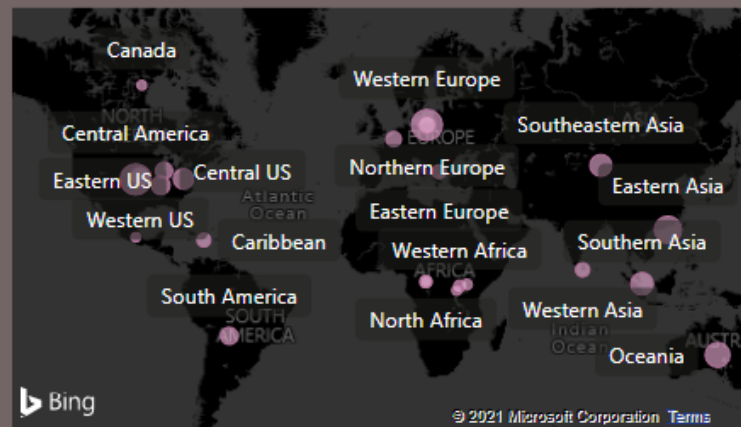
Returned Order

1079

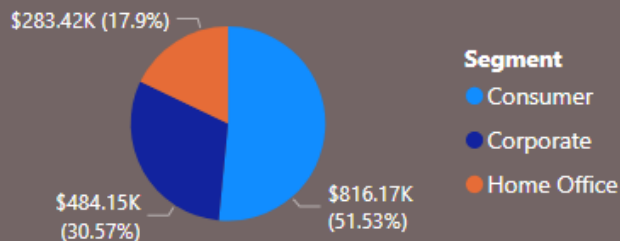
Avg. Delivery Days

4

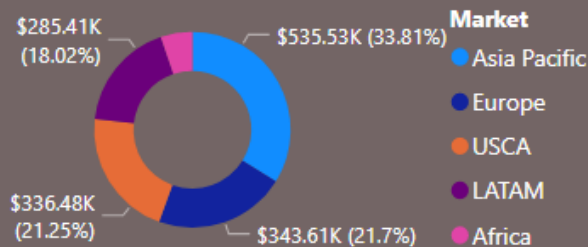
Sales by Region



Sales by Segment



Sales by Market



Profit

162.90K

Category

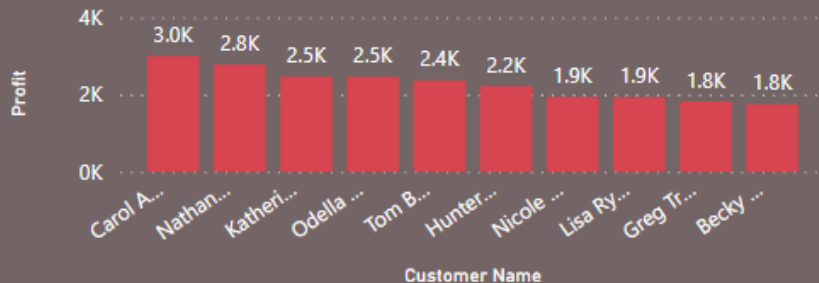
Category

- ☒ Furniture
- ☐ Office Supplies
- ☒ Technology

Discount

567.83

Top 10 Customer



Bottom 5 Product



Top 5 Product

