

Global Road Accident Dashboard

Accident C...

▼

All

▼

Road Type

▼

All

▼

Time of Day

▼

All

▼

Weather Condit...

▼

All

▼

Urban/Rural

▼

All

▼

Total Insurance Claim I India

0.1M

Total People Recovery

1.0M

Total No Of Injuries

1.3M


Total No Of Sport Death

0.3M

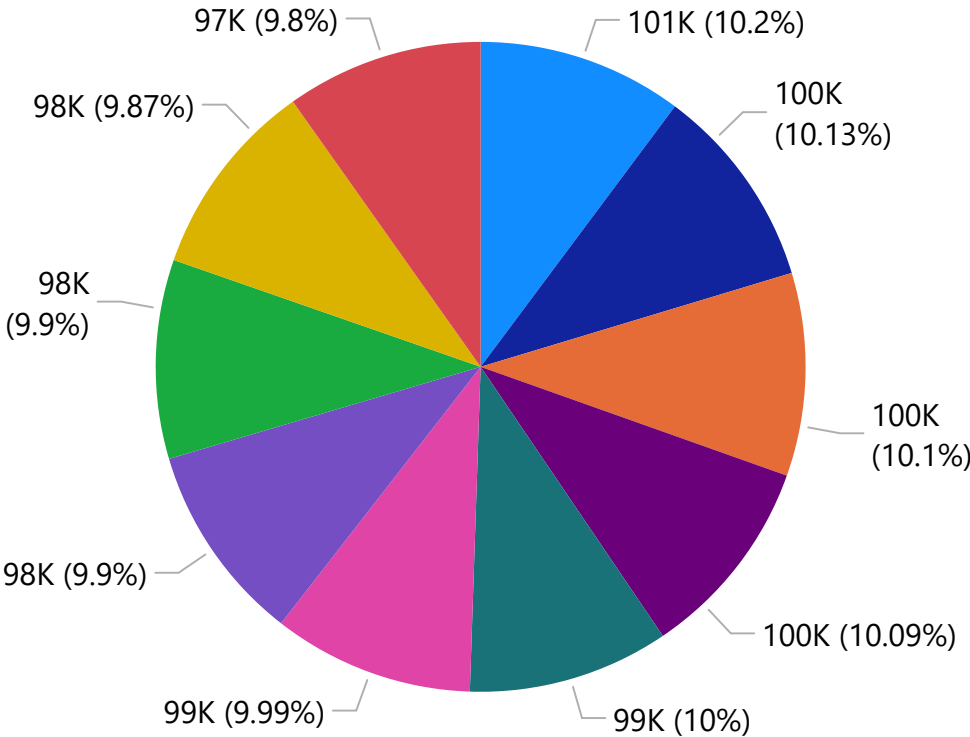
Total cost spent on road Anncident In India (2001 to 2024)

333.8M

Total Economic Loss by Country



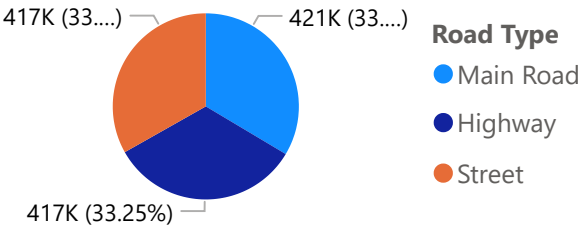
Total No Of Recovery People(%)



Country

- Brazil
- Germany
- Canada
- Australia
- India
- UK
- China
- USA
- Japan
- Russia

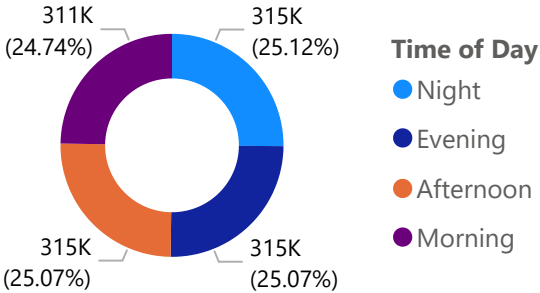
Sum of Number of Injuries by Road Type



Road Type

- Main Road
- Highway
- Street

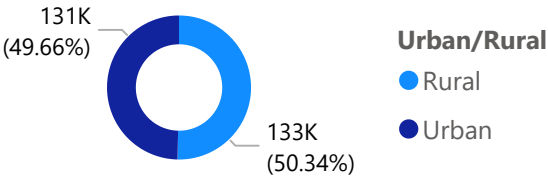
Sum of Number of Injuries by Time of Day



Time of Day

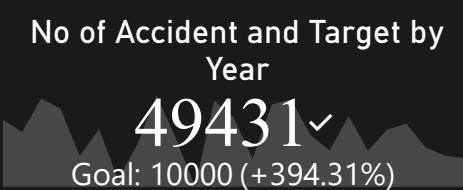
- Night
- Evening
- Afternoon
- Morning

Total Number of Sport Death by Urban/Rural

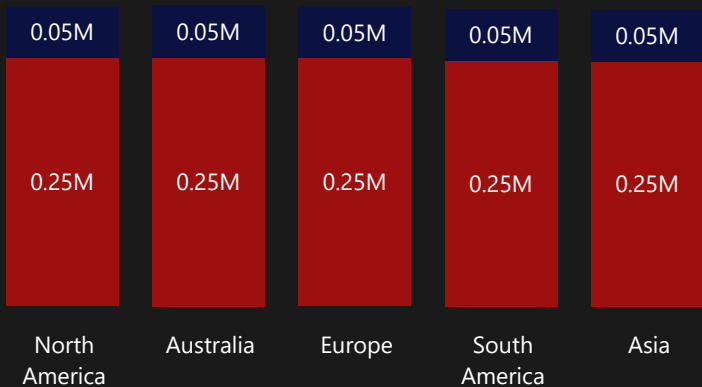


Urban/Rural

- Rural
- Urban

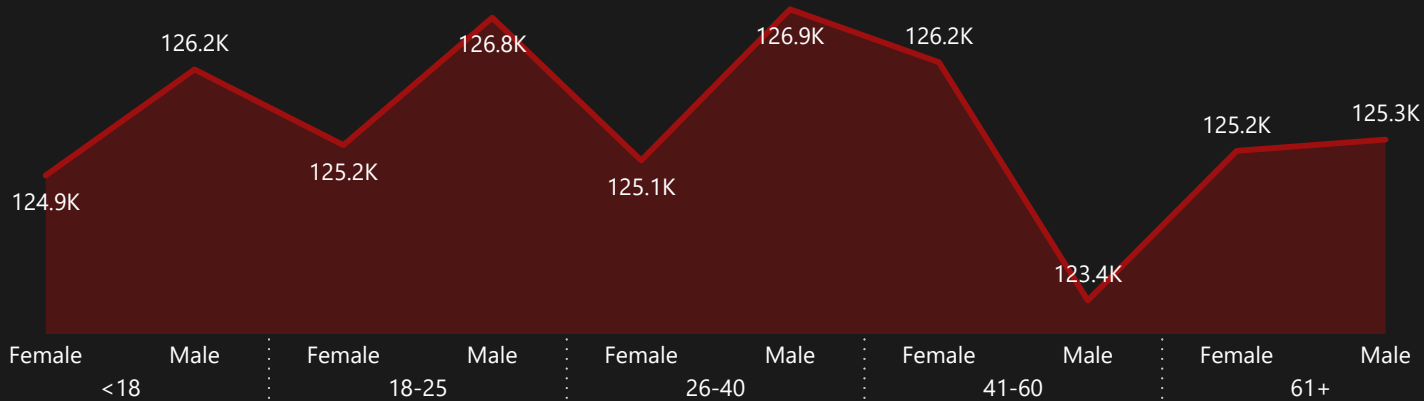


Sum of Number of Injuries and Sum of Number of Fatalities by Region



Year				
2000	2001	2002	2003	2004
2005	2006	2007	2008	2009
2010	2011	2012	2013	2014
2015	2016	2017	2018	2019
2020	2021	2022	2023	2024

Total Number of Injuries by Driver Age Group and Driver Gender



Total Number of Injuries and Total Number of Fatalities by Month

