

ROAD ACCIDENT ANALYSIS

Weather Condition

All

Road surface Condition

All

Total CY casualties

191.7K

-11.6%

Total CY Accidents

141.2K

-11.4%

CY Fatal casualties

1.5K

-35.6%

CY Serious casualties

18.5K

-14.4%

CY Slight casualties

121.2K

-10.5%

Casualties By Vehicle Type



Agricultural

994



Bike

33041



Bus

12533



Car

326033



Other

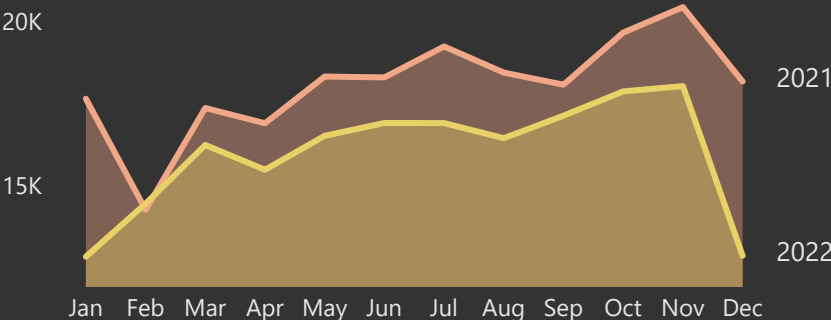
3245



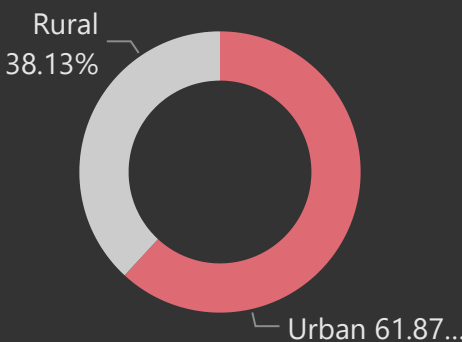
Van

32679

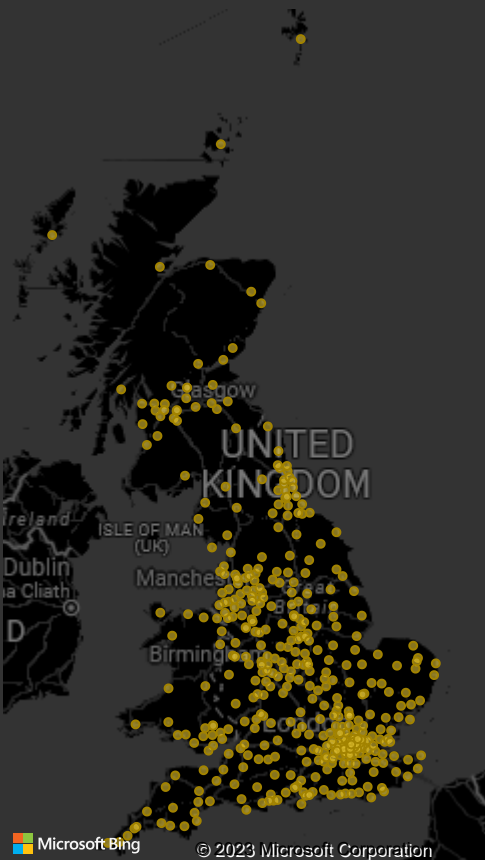
Casualties by monthly Trend



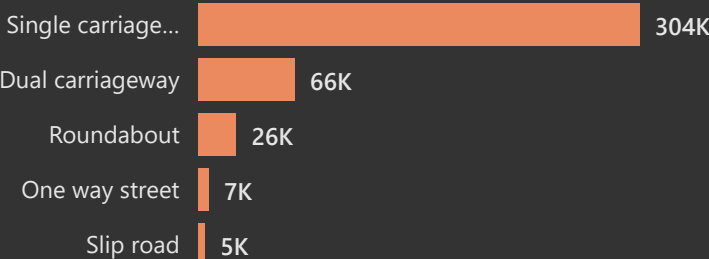
Casualties by Urban/Rural



Casualties By Location



Casualties By Road Type



Casualties by Light condition

