

Credit Card Transaction Report

Q4

Q3

Q2

Q1

Weeks

All

Revenue

55M

Total Interest

7.8M

Trans. Amnt

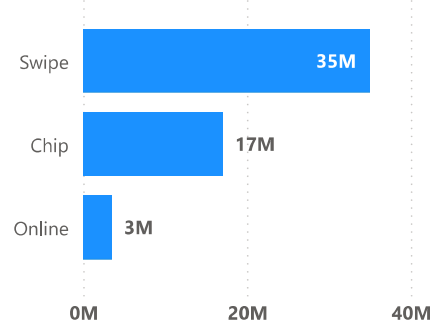
45M

Transaction Vol.

656K

| card_category | Sum of Revenue | Sum of total_trans_amnt | Sum of interest_earned |
|---------------|----------------|-------------------------|------------------------|
| Platinum | 1135608 | 953314 | 161,629.05 |
| Gold | 2454072 | 2024078 | 373,784.16 |
| Silver | 5586332 | 4586746 | 812,081.28 |
| Blue | 46139398 | 36957875 | 6,495,887.74 |
| Total | 55315410 | 44522013 | 7,843,382.23 |

Revenue by card chip



Silver

Blue

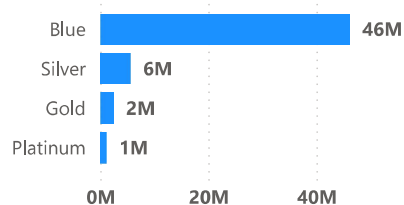
Gold

Platinum

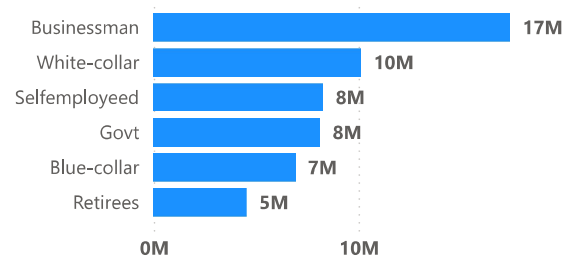
F

M

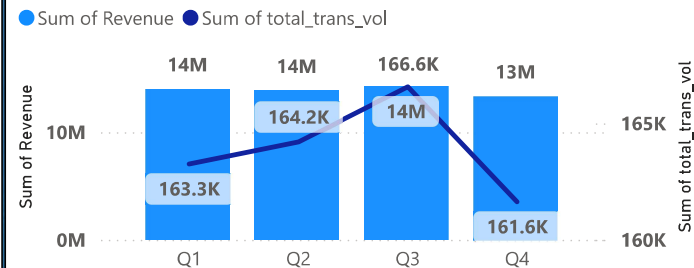
Revenue by card category



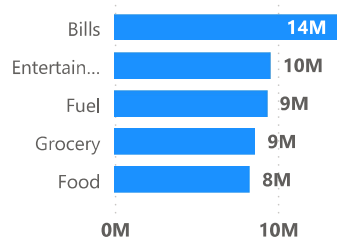
Revenue by customer job



QTR revenue and total transaction count



Revenue by Expenditure type



Revenue by Education level

