

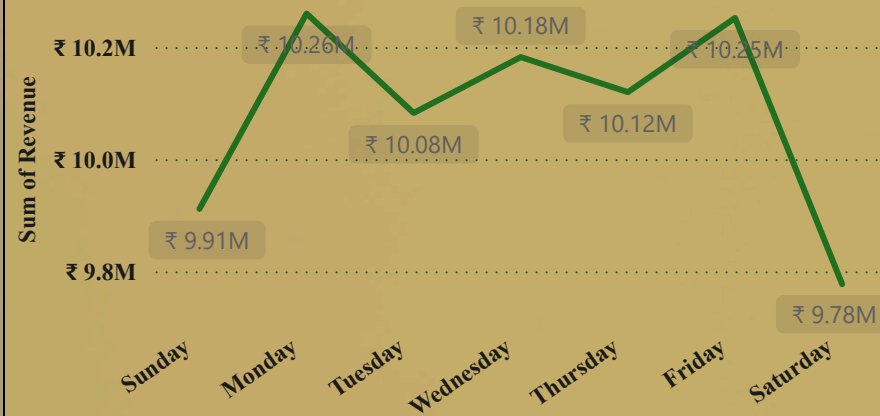


STARBUCKS SALES DASHBOARD

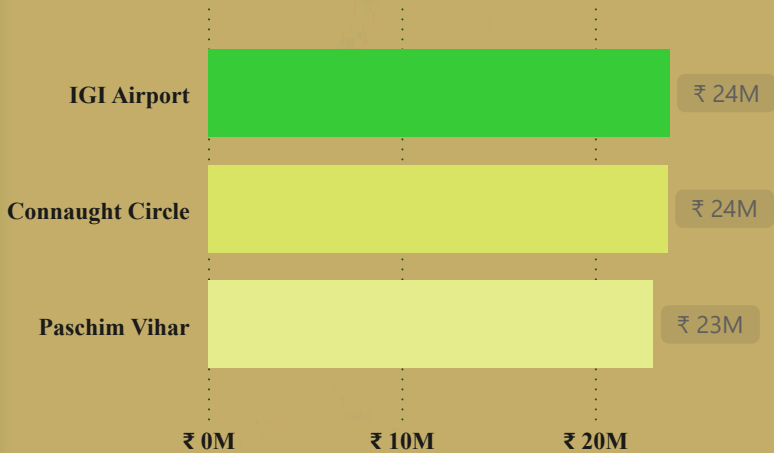
₹ 70.58M

Sum of Revenue

Sum of Revenue by Day



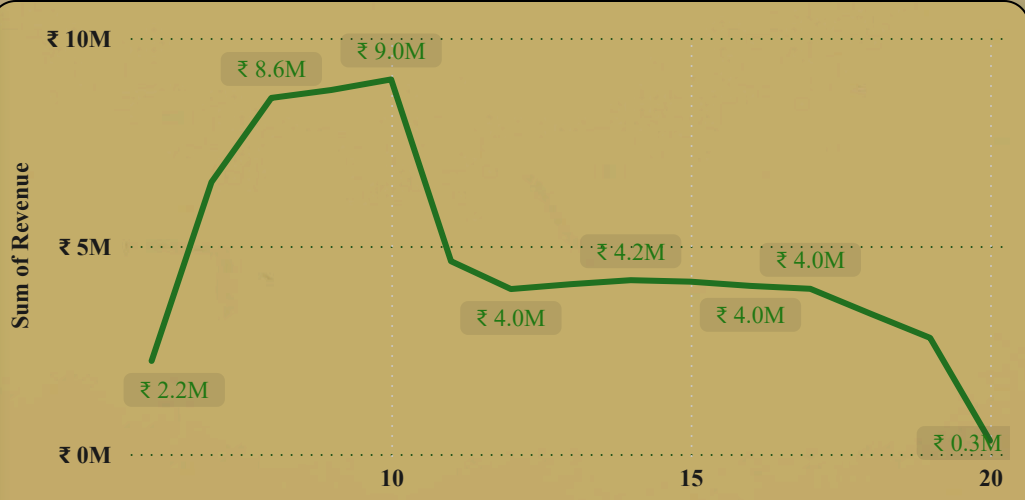
Sum of Revenue by store_location



Sum of transaction_qty by product_category



Sum of Revenue by Month



product_category	Sum of Revenue
Bakery	₹ 1,55,72,371.08
Branded	₹ 26,31,384.00
Coffee	₹ 2,33,25,661.80
Coffee beans	₹ 44,55,423.00
Drinking Chocolate	₹ 60,82,944.00
Flavours	₹ 7,06,339.20
Loose Tea	₹ 9,41,942.40
Packaged Chocolate	₹ 3,70,241.76
Tea	₹ 1,64,98,099.80
Total	₹ 7,05,84,407.04