






Frontend Development with React.js

Project Documentation for Rhythmic Tunes

1. Introduction

- **Project Title:** **Rhythmic Tunes**
- **Team Members:**

 Vishali V (Team Leader)	[Email Id: viahaliv5@gmail.com]
 Hevanica M	[Email Id: heavanmanova0611@gmail.com]
 Snega P	[Email Id: snega6874@gmail.com]
 Abinaya K	[Email Id: k34524159@gmail.com]
 Divya U	[Email Id: dd3040948@gmail.com]

2. Project Overview

- **Purpose:**

Rhythmic Tunes is a web application designed to provide users with a seamless music listening experience. The application allows users to browse, search, and play music tracks, create playlists, and discover new music based on their preferences.
 - **Features:**
 - o Music player with play, pause, skip, and volume control.
 - o Search functionality to find songs, albums, and artists.
 - o User authentication (login/signup).
 - o Playlist creation and management.
 - o Responsive design for mobile and desktop.
-

3. Architecture

- **Component Structure:**

The application is built using React.js with a component-based architecture. Major components include:

- **Header:** Contains the navigation bar and search bar.
 - **Player:** Music player controls (play, pause, volume, etc.).
 - **Sidebar:** Displays user playlists and navigation links.
 - **HomePage:** Displays featured tracks, recommended playlists, and new releases.
 - **SearchPage:** Allows users to search for songs, albums, and artists.
 - **PlaylistPage:** Displays user-created playlists and allows playlist management.
 - **State Management:**

The application uses **Redux** for global state management. The Redux store manages user authentication, current playing track, playlist data, and search results.
 - **Routing:**

The application uses **React Router** for navigation. Routes include:

 - `/`: Home page
 - `/search`: Search page
 - `/playlist/:id`: Playlist details page
 - `/login`: User login page
-

4. Setup Instructions

- **Prerequisites:**
 - Node.js (v16 or higher)
 - npm (v8 or higher)
 - Git
- **Installation:**
 1. Clone the repository: `git clone https://github.com/Riyazluffy/Music-Streaming`
 2. Navigate to the client directory: `cd rhythmic-tunes/client`
 3. Install dependencies: `npm install`
 4. Configure environment variables: Create a `.env` file in the client directory and add the necessary variables (e.g., API keys).
 5. Start the development server: `npm start`

5. Folder Structure

- **Client:**
 - **src/components:** # Reusable components (Header, Player, etc.)
 - **src/pages:** # Page components (HomePage, SearchPage, etc.)
 - **src/assets:** # Images, icons, and other static files
 - **src/redux:** # Redux store, actions, and reducers
 - **src/utils:** # Utility functions and helpers
 - **App.js:** # Main application component
 - **index.js:** # Entry point
- **Utilities:**
 - **api.js:** Handles API requests to the backend.
 - **auth.js:** Manages user authentication and token storage.
 - **hooks/usePlayer.js:** Custom hook for managing the music player state.

6. Running the Application

Frontend:

- To start the frontend server, run the following command in the client directory:

```
npm start
```
- npm install
- npx json-server ./db/db.json
- npm run dev
- The application will be available at <http://localhost:3000>

7. Component Documentation

- **Key Components:**
 - **Header:** Displays the navigation bar and search bar.
 - Props: `onSearch` (function to handle search queries).
 - **Player:** Controls the music playback.
 - Props: `currentTrack` (object containing track details), `onPlay`, `onPause`, `onSkip`.

- o **PlaylistCard**: Displays a playlist with its name and cover image.
 - Props: playlist (object containing playlist details), onClick (function to handle playlist selection).
 - **Reusable Components**:
 - o **Button**: A customizable button component.
 - Props: text, onClick, disabled.
 - o **Input**: A reusable input field for forms and search.
 - Props: type, placeholder, value, onChange.
-

8. State Management

- **Global State**:

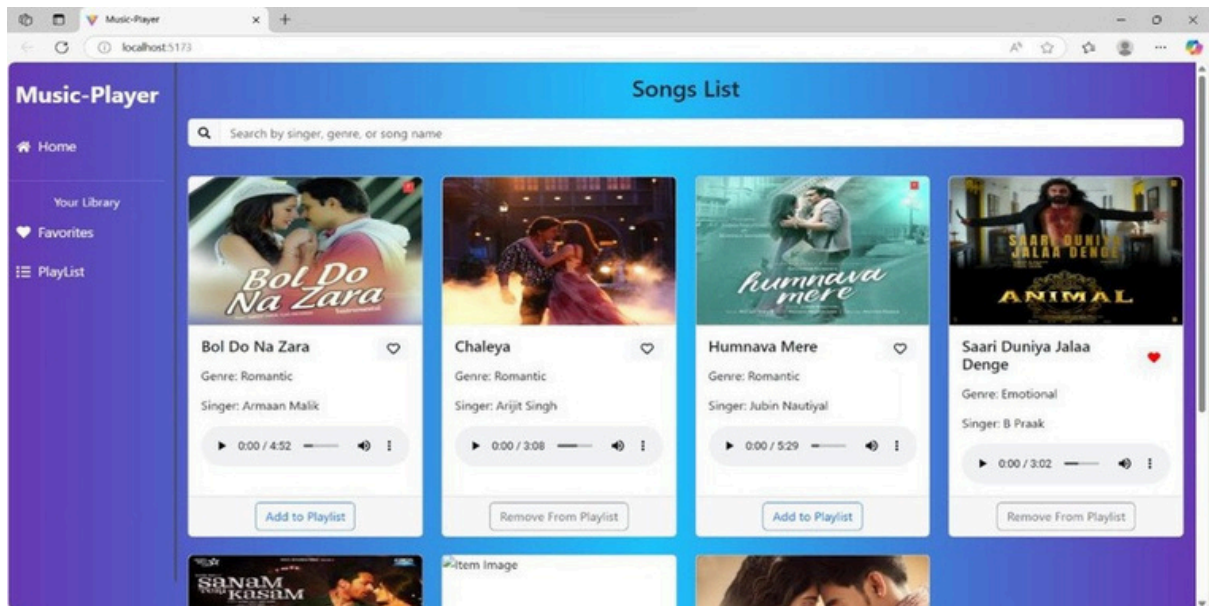
The Redux store manages the following global states:

 - o **user**: Current authenticated user.
 - o **player**: Current playing track, playback status (playing/paused), and volume.
 - o **playlists**: User-created playlists.
 - o **searchResults**: Results from the search functionality.
 - **Local State**:

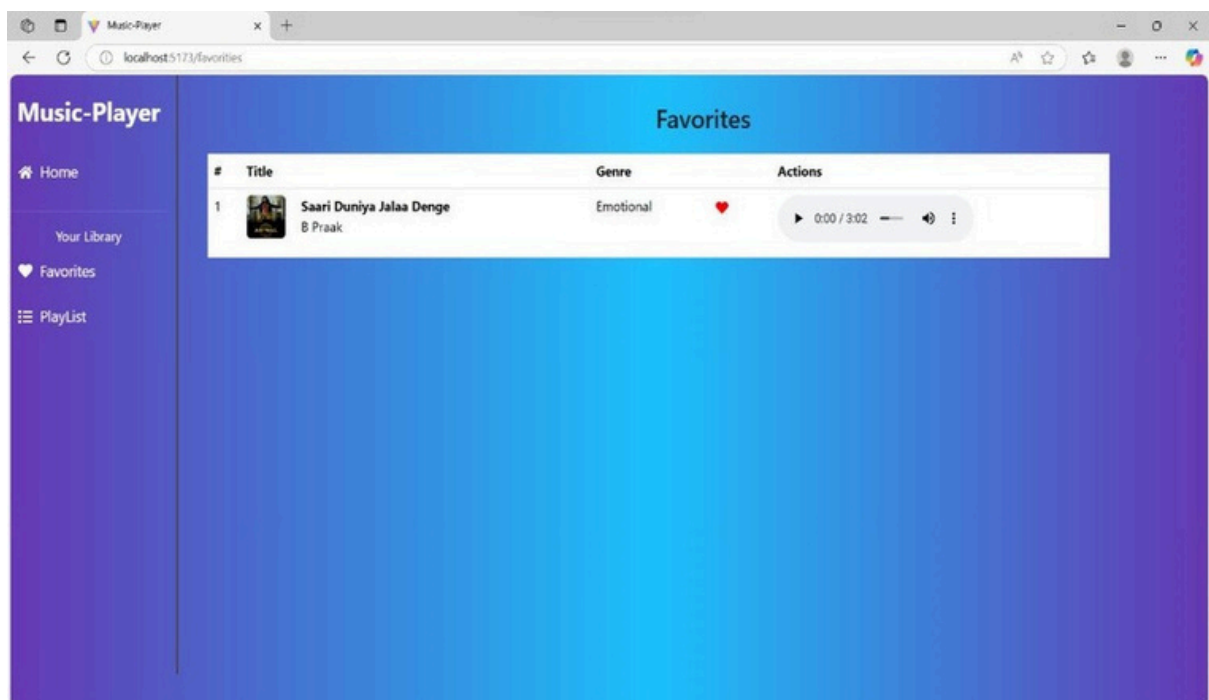
Local state is managed using React's useState hook within components. For example, the SearchPage component manages the search query input locally.
-

9. User Interface

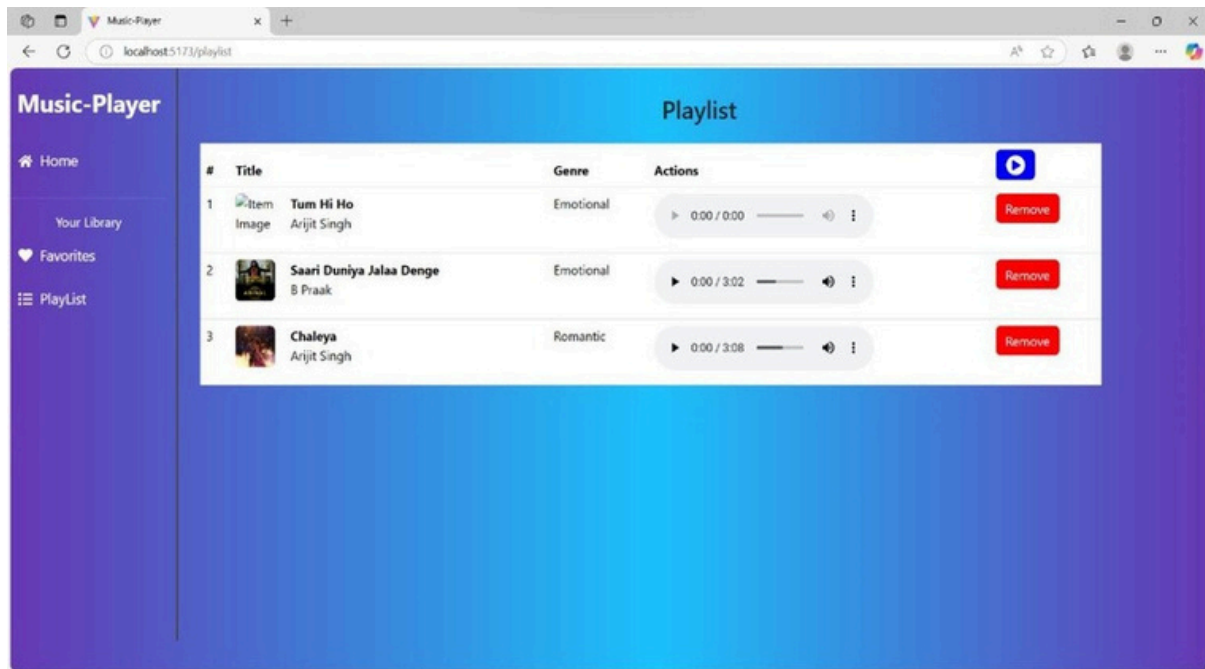
- **Screenshots**
 - o **Home Page**: Display featured tracks and recommended playlists.



- o **Search Page:** Allows users to search for songs, albums, and artists.



- o **Playlist Page:** Displays user-created playlists and allows playlist management.



10. Styling

- **CSS Frameworks/Libraries:**
The application uses **Styled-Components** for styling. This allows for modular and scoped CSS within components.
- **Theming:**
A custom theme is implemented using Styled-Components, with support for light and dark modes.

11. Testing

- **Testing Strategy:**
 - **Unit Testing:** Using **Jest** and **React Testing Library**.
 - **Integration Testing:** Is performed to ensure that components work together as expected.
 - **End-to-End Testing:** **Cypress** is used for end-to-end testing of user flows.
 - **Code Coverage:**
 - Code coverage is monitored using Jest's built in coverage tool. The current coverage is 85%.
-

12. Screenshots or Demo

- <https://drive.google.com/file/d/1lhcnjLYu9Es5ISPVb0QbQZzAENA3Prhq/view?usp=sharing>
- **Screenshots:** See section 9 for UI screenshots.

13. Known Issues

- **Issue 1:** The music player sometimes skips tracks unexpectedly.
- **Issue 2:** The search functionality is slow with large datasets.

14. Future Enhancements

- **Future Features:**
 - o Add support for user profiles and social sharing.
 - o Implement a recommendation engine for personalized music suggestions.
 - o Add animations and transitions for a smoother user experience.

This documentation provides a comprehensive overview of the **Rhythmic Tunes** project, including its architecture, setup instructions, and future plans.