

PRODUCT DASHBOARD

37K

Total Profit

5615

Total Quantitv

3

Total Cateadorv

17

Total Sub-Cate...

500

Count of Custa...

Month

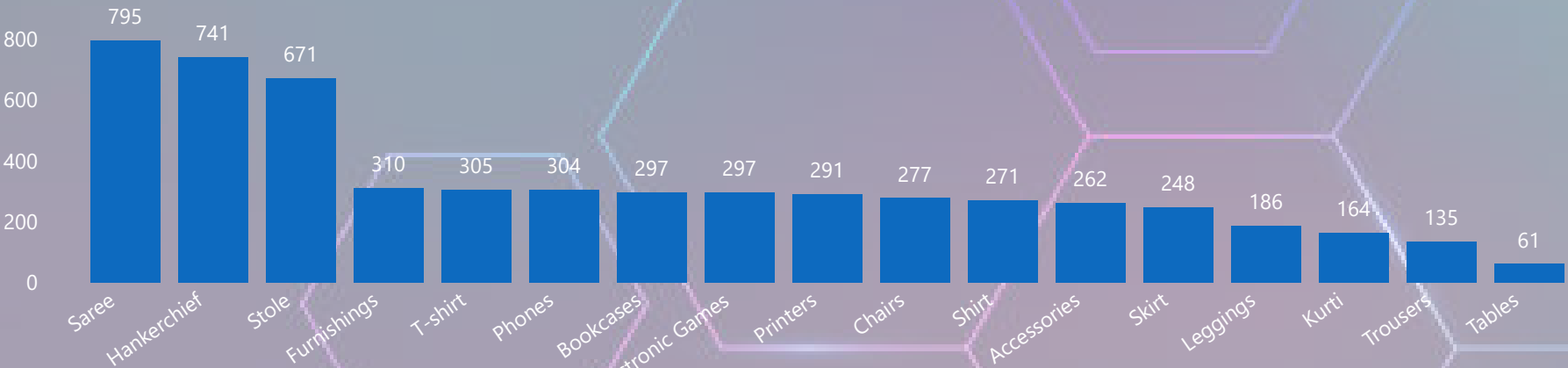
All

Clothing

Electronics

Furniture

Total Quantity by Sub-Category



State

Sum of Quantity

Madhya Pradesh

1227

Maharashtra

1091

Uttar Pradesh

387

Gujarat

328

Delhi

290

Total

3323

Sum of Quantity by Month



Quarter

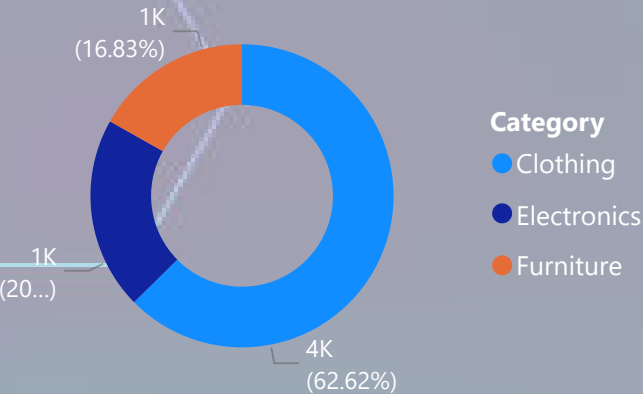
Qtr 1

Qtr 3

Qtr 2

Qtr 4

Sum of Quantity by Category



REVENUE DASHBOARD

438K

Revenue

5

Payment Mode

500

Total Customer

3

Product Category

PaymentMode

All

Month

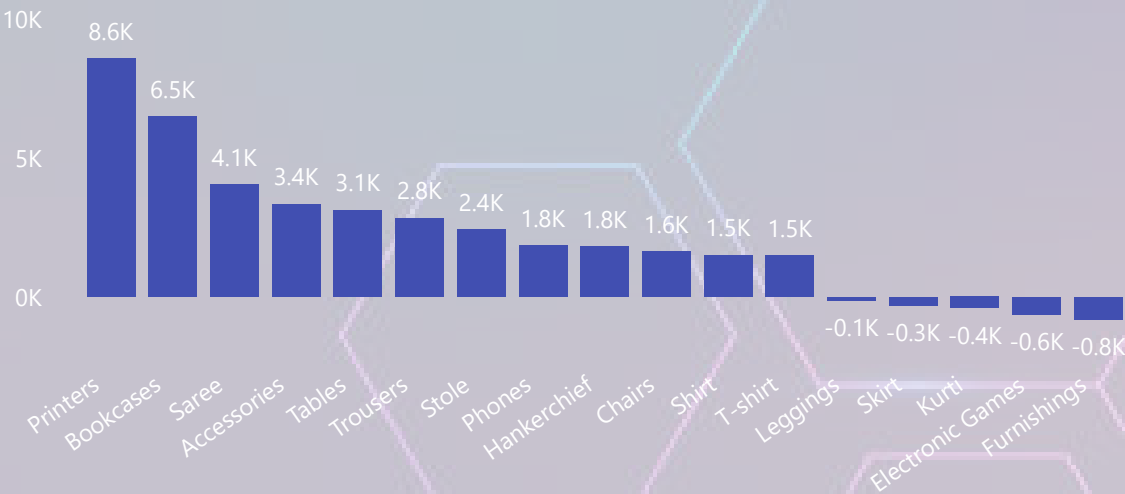
All

Clothing

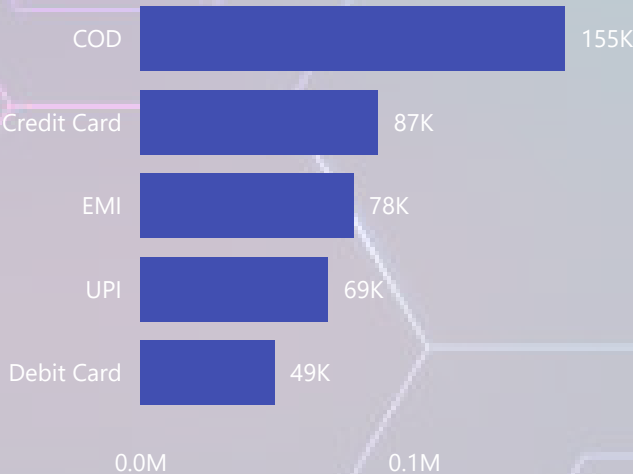
Electronics

Furniture

Revenue by Sub-Category



Revenue by PaymentMode




State	Sum of Profit
Madhya Pradesh	7382
Maharashtra	6963
Uttar Pradesh	3358
Gujarat	3001
Delhi	1958
Total	22662

Revenue by Month



Quarter



Revenue by Category

