

# CREDIT CARD TRANSCATION REPORT

Revenue  
**55M**

Total Interest  
**7.8M**

Amount  
**45M**

Count  
**656K**

Card_Category	Sum of Revenue	Sum of Total_Trans_Amt	Sum of Interest_Earned
Blue	4,61,39,397.74	36957875	6495888
Silver	55,86,332.28	4586746	812081
Gold	24,54,072.16	2024078	373784
Platinum	11,35,608.05	953314	161629
<b>Total</b>	<b>5,53,15,410.23</b>	<b>44522013</b>	<b>7843382</b>

Q2

Q3

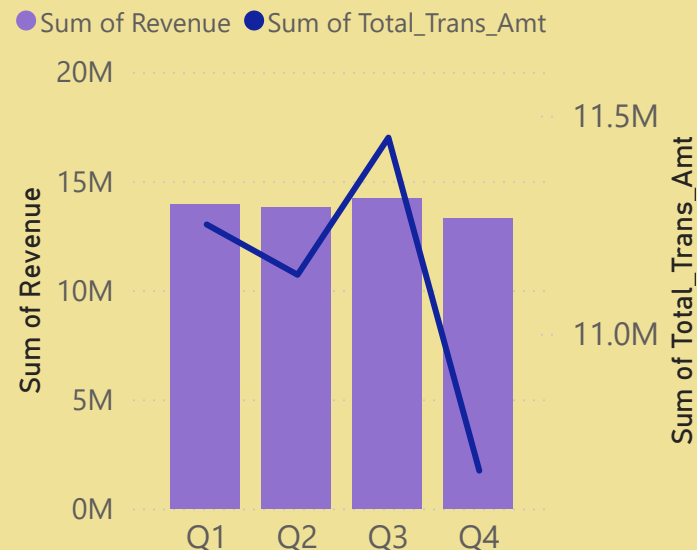
Q1

Q4

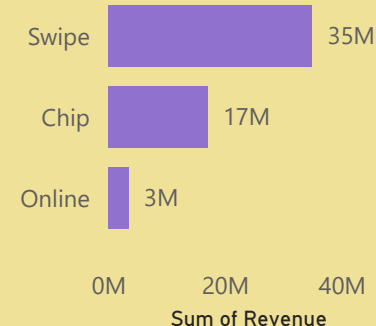
Week\_Start\_Date

All

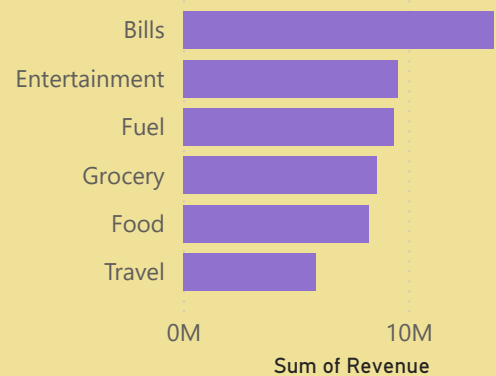
Revenue and Sum of Total\_Trans\_Amt by Qtr



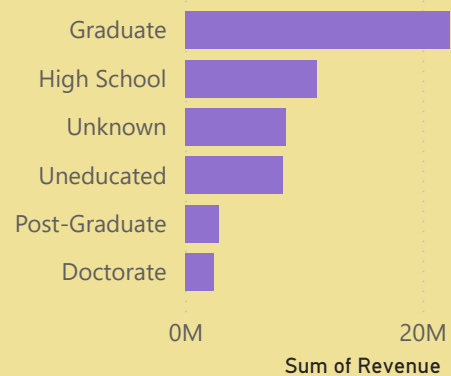
Revenue by Use Chip



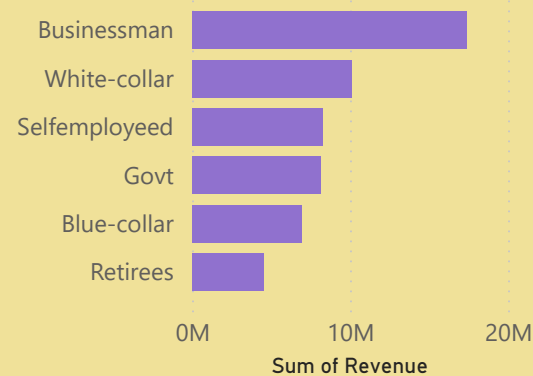
Revenue by Expenditure Type



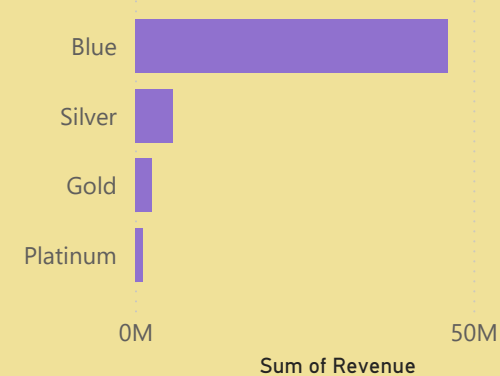
Revenue by Educational level



Revenue by Customer job



Revenue by Card Category





# CREDIT CARD CUSTOMER REPORT

Q2

Q3

Q1

Q4

Week\_Start\_Date

All

Revenue

55M

Total Interest

7.8M

Income

576M

CSS

3.19

Sum of Revenue by Gender

M

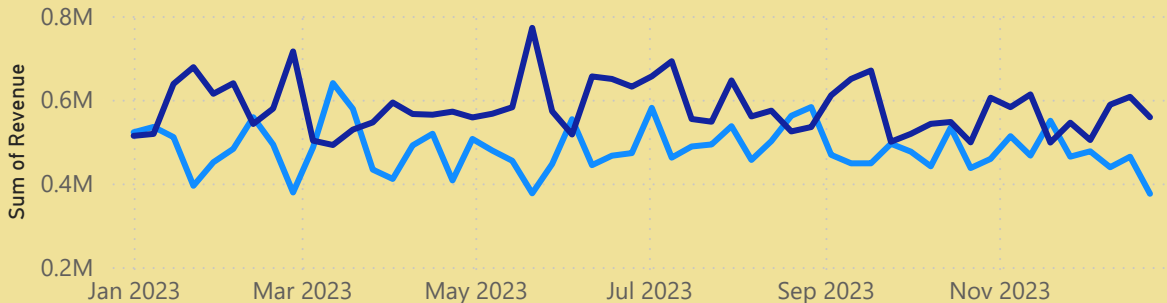
F

F

M

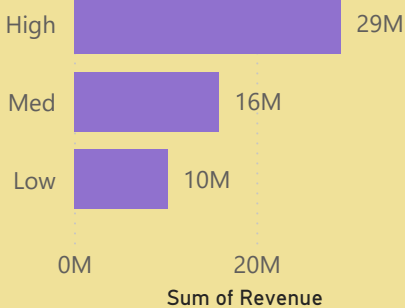
Sum of Revenue by Year, Month, Day and Gender

Gender ● F ● M



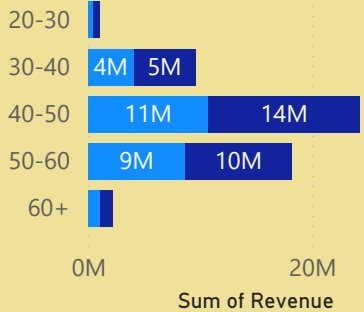
Customer_Job	Sum of Revenue	Sum of Interest_Earned	Sum of Income
Blue-collar	69,04,278.57	952801	72262158
Businessman	1,73,87,832.31	2539390	186959919
Govt	81,11,701.37	1160016	88773989
Retirees	45,35,184.24	630359	48675030
Selfemployed	82,61,757.81	1119742	75313288
<b>Total</b>	<b>5,53,15,410.23</b>	<b>7843382</b>	<b>575914439</b>

Revenue by Expenditure Type

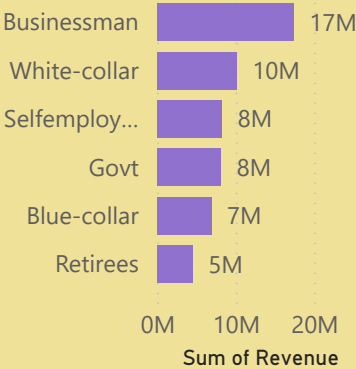


Revenue by Age group

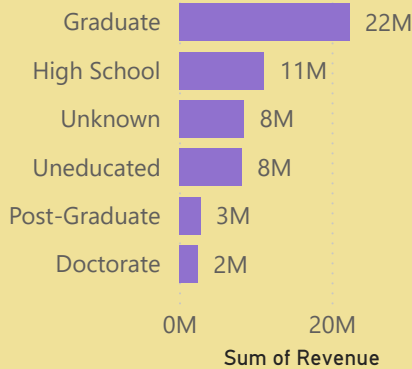
Gender ● F ● M



Revenue by Customer job



Revenue by Educational level



Revenue by Marital status

