

**Documentation  
of  
Fresh Bites Catering website.**

**Created by Vishnu Singh**

**Contact: 7903096712**

**Email id: kumarvishnu65834@gmail.com**

## Content

Topic		Page number
What is Fresh Bites Catering?	-----	3 to 4
website of Fresh Bites Catering for small business	-----	4
Homepage	-----	5
Services	-----	6
Contact Us	-----	7
Candidate Expectations	-----	8 to 10

# What is Fresh Bites Catering?

Fresh Bites Catering is a small business based in the heart of the city, providing delicious and fresh catering services to clients in the local area. Our team of experienced chefs and caterers are passionate about providing high-quality food options that are tailored to our clients' specific needs and preferences.

## **Our Services:**

### **Event Catering:**

We offer full-service catering for events of all sizes, from small parties and gatherings to large corporate events and weddings. Our experienced team will work with you to create a custom menu that fits your event's theme and budget, incorporating unique and delicious flavours that are sure to impress your guests.

We take care of everything, from food preparation and delivery to setting up and cleaning up. Our team is always professional and friendly, ensuring that your event runs smoothly and seamlessly.

### **Meal Delivery:**

For those who want fresh and healthy meals delivered straight to their doorstep, we offer meal delivery services. Our menu changes weekly, featuring a variety of cuisine styles and dietary options to choose from, including vegan, gluten-free, and paleo options.

Our meals are prepared using high-quality ingredients and are always fresh and delicious. We believe that healthy eating should never compromise on flavour, and our meals are a testament to that philosophy.

### **Wedding Catering:**

We understand how important your special day is, and we offer custom wedding catering services to make sure your guests are well-fed and satisfied. We can create a custom menu that fits your theme and budget, incorporating unique and delicious flavours that are sure to impress your guests.

We can provide full-service catering, including food preparation, delivery, and set up, or we can simply provide the food and let you take care of the rest. Our team is always professional and friendly, ensuring that your day is as perfect as possible.

### **Private Parties:**

Whether it's a birthday party or a holiday gathering, Fresh Bites Catering can provide fresh and delicious food options for your private parties. We'll work with you to create a custom menu that fits your party's theme and budget, incorporating unique and delicious flavours that are sure to impress your guests.

We take care of everything, from food preparation and delivery to setting up and cleaning up. Our team is always professional and friendly, ensuring that your party runs smoothly and seamlessly.

**Conclusion:**

At Fresh Bites Catering, we believe that food is more than just fuel for the body; it's an experience that should be enjoyed and savoured. We take pride in providing our clients with fresh and delicious food options that are tailored to their specific needs, and we look forward to working with you to make your next event or gathering a success.

**This is a website of Fresh Bites Catering for small business.**

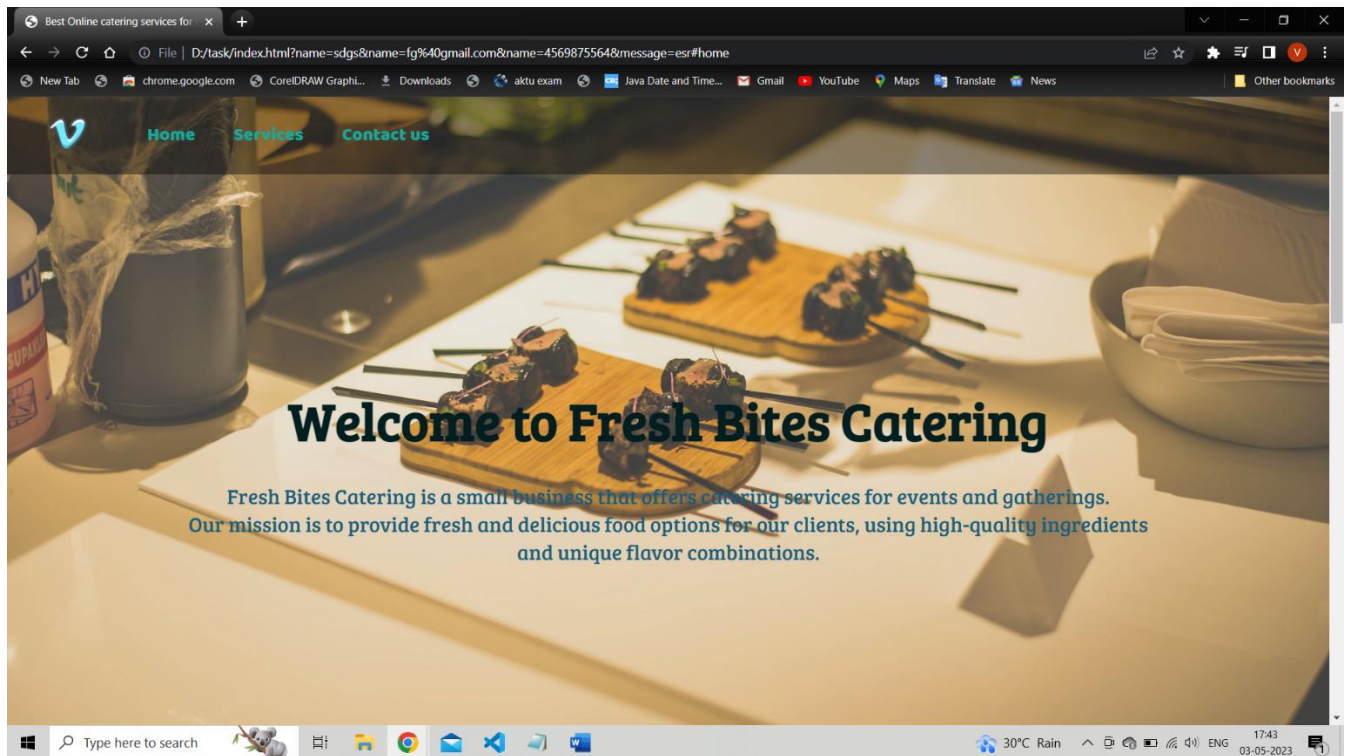
The website should include the following pages:

- Home page: A landing page that provides an overview of the business and its services
- Contact us: A page that includes a form for visitors to send inquiries or requests for more information

**Technology:**

using HTML, CSS and also use some photos.

## Home Page

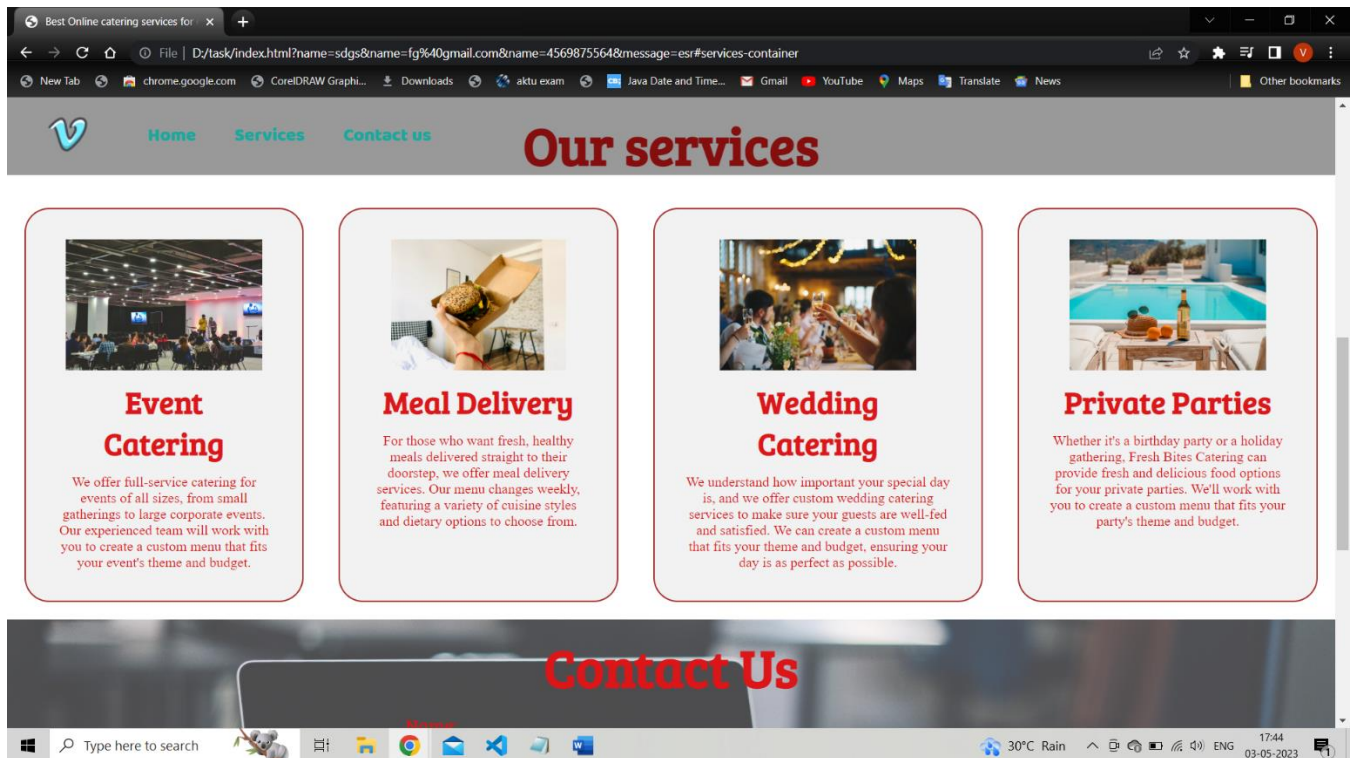


This is a home page.

It has three buttons:

1. Home
2. Services
3. Contact us
4. In home page describing the Fresh Bites Catering

## Services:

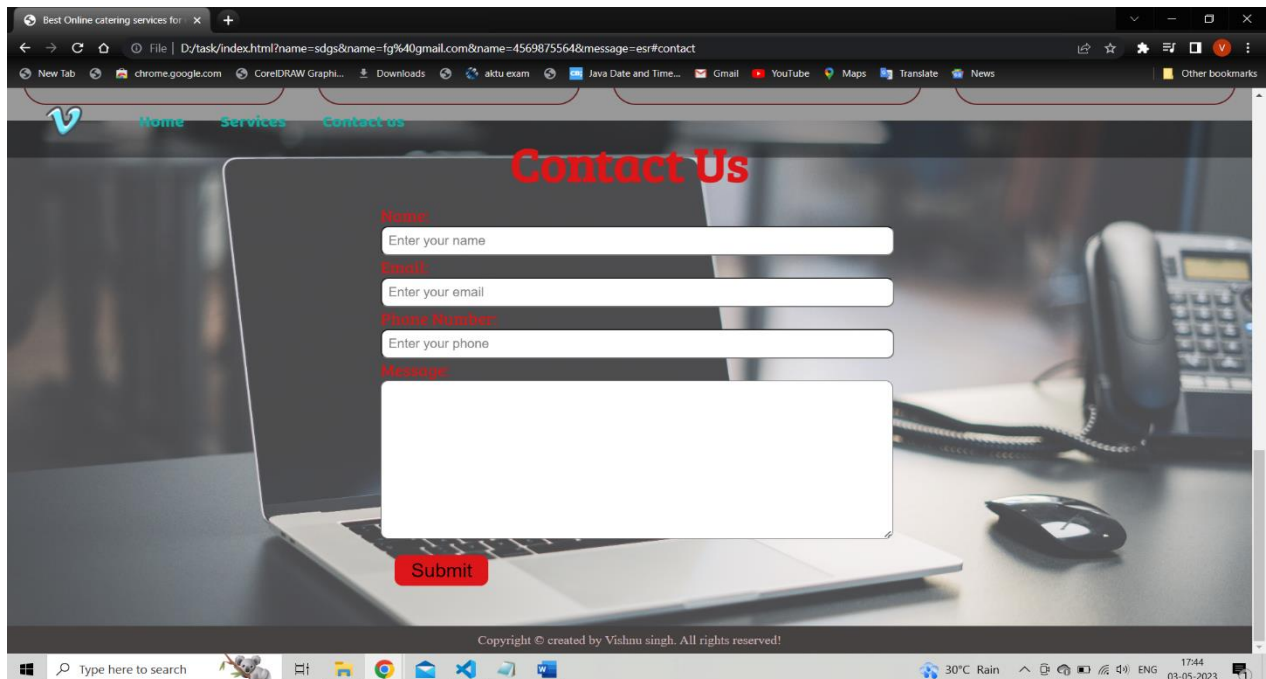


This is a service page.

In this page we see our services like

- Event catering
- Meal Delivering
- Wedding Catering
- Private parties

## Contact us:



This is a contact page.

In this page we included the form for visitors to send inquiries or requests for more Information.

## Candidate Expectations

To execute the process for deploying a website while answering the following questions in the document file.

### 1.Can you describe the process you followed to design and develop the website for the fictional small business?

Ans:-

- **Understanding the Client's Needs:**  
The first step in designing and developing a website for a small business is to understand the client's needs and requirements. This involves meeting with the client to discuss their goals for the website, the target audience, and the functionality that they require.
- **Planning and Research:**  
Once the client's needs have been identified, the next step is to plan and research the website's design and functionality. This involves creating a site map and wireframes to plan out the website's layout and functionality.
- **Design:**  
Once the planning and research phase is complete, the designer will move on to the design phase. This involves creating a visual design for the website that aligns with the client's brand and goals.
- **Development:**  
Once the design has been finalized, the website development phase begins. This involves building the website using programming languages such as HTML, CSS, and JavaScript.
- **Deployment:**  
Once completed the development then deploy all instructions.

### 2.What programming languages and technologies did you use to build the website?

Ans:

Languages: - HTML, CSS, visual studio code



### **3. How did you ensure that the website was responsive and mobile-friendly?**

Ans:

Mobile-first Design:

One approach to ensure that a website is responsive and mobile-friendly is to use a mobile-first design approach. This involves designing the website for mobile devices first and then scaling up to larger screens.

By starting with the smallest screen size, the designer can ensure that the website is optimized for smaller devices and that it scales up gracefully to larger screens.

Use of Responsive Design Techniques:

Another common approach to ensure that a website is responsive and mobile-friendly is to use responsive design techniques. This involves using flexible grids, images, and media queries to adjust the layout and content of the website based on the size of the screen.

### **4. Did you face any challenges during the development process, and if so, how did you address them?**

Ans:

During the development process I faced the issues on photos for hd qualities and some coding line some time give error then I solved through open source like google , YouTube and GFG.

### **5. Can you provide examples of how you used responsive design techniques to make the website look and function correctly on different devices and screen sizes?**

Ans:

Responsive web design is an approach that focuses on a website user's environment. The user's environment will depend on which device they have connected to the internet.

There are many device characteristics that provide opportunities for user-centric focus. Some of these include:

network connection

screen size

type of interaction (touch screens, track pads)

graphic resolution.

Before responsive web design was popular, many companies managed an entirely separate website

that received traffic forwarded based on the user-agent.

But in responsive web design the server always sends the same HTML code to all devices, and CSS is used to alter the rendering of the page on the device.

Regardless of the two strategies above, the first step in creating a website for phone or tablet is to ensure the browser knows the intention. This is where the viewport meta tag comes into play.

**6. Can you share any lessons learned or best practices that you followed during the development process?**

**Ans:**

- Need team.
- Communicate clearly.
- Give Praise Often
- Knowledge or understanding
- Time management
- Patience
- Recover
- Documentations