


Home - Security Labs

https://securitylabs.veracode.com

VERACODE



INNOVATIVE FINANCE: HACKING FINANCE TO CHANGE THE WORLD ISSUING ORGANIZATION: COURSERA ISSUE DATE: OCTOBER 2020 & MACHINE LEARNING FOR ALL ISSUING ORGANIZATION: COURSERA ISSUE DATE: MAY 2020 &

Vishnu Panicker


the ability to create user accounts for your whole team, consider purchasing a subscription to Security Labs Enterprise.

Security Labs

Choose a topic on the right to dive into a new set of labs, or pick up where you last left off.

All Time

30 Days

Leader	Points	Last active
 Vishnupanicker	0	12/12/2021

You have no assigned labs!

Contact your team administrator to get started.


[Privacy Policy](#) [Support](#)

walkthrough - Security Labs

+

← → ↻ 🏠 🔒 https://securitylabs.veracode.com/lesson/walkthrough 🔍 ⭐ 📌 👤 ...

VERACODE



INNOVATIVE FINANCE: HACKING FINANCE TO CHANGE THE WORLD ISSUING ORGANIZATION: COURSERA ISSUE DATE: OCTOBER 2020 & MACHINE LEARNING FOR ALL ISSUING ORGANIZATION: COURSERA ISSUE DATE: MAY 2020 & the ability to create user accounts for your whole team, consider purchasing a subscription to Security Labs Enterprise.

Vishnu Panicker




walkthrough

0 of 1

Demo lesson

Type **1s** to see files and folders in the current directory.

Next

Loading...

~\$ pwd
/home/whitehat
~\$ cd
~\$ 1s
bash: 1s: command not found
~\$ 1s
~\$


Customize content - Security Labs

Introduction to Bash 1 - Security Labs

logTrax - Stats

← → ↺ 🔒 https://securitylabs.veracode.com/team/customize 🔍 ⚙️ ☆ 🌐 👤 ...

VERACODE



INNOVATIVE FINANCE: HACKING FINANCE TO CHANGE THE WORLD ISSUING ORGANIZATION: COURSERA ISSUE DATE: OCTOBER 2020 & MACHINE LEARNING FOR ALL ISSUING ORGANIZATION: COURSERA ISSUE DATE: MAY 2020 &


Vishnu Panicker ▾

Basic terminal usage

Introduction to Bash 1

Customize


Preview

 Shell commands to navigate around directories and modify files.

Introduction to Bash 2

Customize


Preview

 Navigate files and folders more efficiently, and search for file contents.

Introduction to Bash 3

Customize

Preview


 Preview the contents of files; create new folders and move files around.

Intermediate terminal usage

Encrypting, encoding and hashing

Customize

Preview

 Common encoding patterns, cryptographic techniques, and command line tools.

Nano for text editing

Basic terminal usage

Introduction to Bash 1

[Customize](#)

[Preview](#)



Shell commands to navigate around directories and modify files.


Customize content - Security Labs

Introduction to Bash 1 - Security Labs

LogTrax - Stats

https://securitylabs.veracode.com/lesson/introduction-to-bash-1

VERACODE



INNOVATIVE FINANCE: HACKING FINANCE TO CHANGE THE WORLD ISSUING ORGANIZATION: COURSERA ISSUE DATE: OCTOBER 2020 & MACHINE LEARNING FOR ALL ISSUING ORGANIZATION: COURSERA ISSUE DATE: MAY 2020 &

Vishnu Panicker

Introduction to Bash 1

5 of 5



Display text and write to files

Use `echo hi` to display the text "hi" in the terminal.

The "redirection operator" `>` can redirect output to a new location. Run `echo hi > file3` to write the text "hi" into file3. Use `cat file3` to read back the contents of the file, which should display hi.

Previous

Next



Terminal

Code Editor

Loading...
Cleaning up previous session...

```
~$ pwd
/home/whitehat
~$ ls
~$ ls-a
bash: ls-a: command not found
~$ ls -a
.  .. .bash_logout .bashrc .profile .secret .vimrc
~$ ls .secret/
file1 file2
~$ cd .secret/
~/secret$ pwd
/home/whitehat/.secret
~/secret$ ls
file1 file2
~/secret$ cat file1
hello!
~/secret$ touch file3
~/secret$ rm file2
```

Cleaning up previous session...

```
~$ pwd
/home/whitehat
~$ ls
~$ ls-a
bash: ls-a: command not found
~$ ls -a
.  ..  .bash_logout  .bashrc  .profile  .secret  .vimrc
~$ ls .secret/
file1  file2
~$ cd .secret/
~/secret$ pwd
/home/whitehat/.secret
~/secret$ ls
file1  file2
~/secret$ cat file1
hello!
~/secret$ touch file3
~/secret$ rm file2
~/secret$ ls
file1  file3
~/secret$ echo hi
hi
~/secret$ >
bash: syntax error near unexpected token `newline'
~/secret$ echo hi > file3
~/secret$ cat file3
hi
~/secret$
```

Introduction to Bash 2

[Customize](#)[Preview](#)

Navigate files and folders more efficiently, and search for file contents.

```
loading...
~$ ls -a
. .. .bash_logout .bashrc .profile .vimrc folder1 folder2
~$ cd .
~$ cd folder1
~/folder1$ cd ..
~$ pwd
/home/whitehat
~$ cd .
~$ pwd
/home/whitehat
~$ ..
bash: ..: command not found
~$ cd .
~$ cd ../folder2
bash: cd: ../folder2: No such file or directory
~$ cd
~$ cd ../folder2
bash: cd: ../folder2: No such file or directory
~$ ..
bash: ..: command not found
~$ cd
~$ cd .
~$ cd ../folder2
bash: cd: ../folder2: No such file or directory
~$ cd ../folder2 .
bash: cd: too many arguments
~$ cd
~$ cd ../folder2
bash: cd: ../folder2: No such file or directory
```




```
~$ cd ../folder2 .
bash: cd: too many arguments
~$ cd
~$ cd ../folder2
bash: cd: ../folder2: No such file or directory
~$ ../../..
bash: ../../.: Is a directory
~$ ls
folder1 folder2
~$ ls-a
bash: ls-a: command not found
~$ ls -a
. .. .bash_logout .bashrc .profile .vimrc folder1 folder2
~$ ls -a -1
.
..
.bash_logout
.bashrc
.profile
.vimrc
folder1
folder2
~$ ls -1 -a
.
..
.bash_logout
.bashrc
.profile
.vimrc
folder1
```

```
folder1
folder2
~$ ls -l -a
.
..
.bash_logout
.bashrc
.profile
.vimrc
folder1
folder2
~$ ls -la
total 40
drwxr-xr-x 1 whitehat whitehat 4096 Dec 12 05:48 .
drwxr-xr-x 1 root     root     4096 Nov 16 2020 ..
-rw-r--r-- 1 whitehat whitehat 220 Apr 18 2019 .bash_logout
-rw-r--r-- 1 whitehat whitehat 3604 Nov 16 2020 .bashrc
-rw-r--r-- 1 whitehat whitehat 807 Apr 18 2019 .profile
-rw-r--r-- 1 whitehat whitehat 106 Nov 16 2020 .vimrc
drwxr-xr-x 2 whitehat whitehat 4096 Dec 12 05:48 folder1
drwxr-xr-x 2 whitehat whitehat 4096 Dec 12 05:48 folder2
~$ ls -al
total 40
drwxr-xr-x 1 whitehat whitehat 4096 Dec 12 05:48 .
drwxr-xr-x 1 root     root     4096 Nov 16 2020 ..
-rw-r--r-- 1 whitehat whitehat 220 Apr 18 2019 .bash_logout
-rw-r--r-- 1 whitehat whitehat 3604 Nov 16 2020 .bashrc
-rw-r--r-- 1 whitehat whitehat 807 Apr 18 2019 .profile
-rw-r--r-- 1 whitehat whitehat 106 Nov 16 2020 .vimrc
drwxr-xr-x 2 whitehat whitehat 4096 Dec 12 05:48 folder1
```

```
folder1 folder2
~$ ls -l
folder1
folder2
~$ ls -l
folder1
folder2
~$ a
bash: a: command not found
~$ 1
bash: 1: command not found
~$ ls
folder1 folder2
~$ ls -l
folder1
folder2
~$ ls -al
total 40
drwxr-xr-x 1 whitehat whitehat 4096 Dec 12 05:48 .
drwxr-xr-x 1 root root 4096 Nov 16 2020 ..
-rw-r--r-- 1 whitehat whitehat 220 Apr 18 2019 .bash_logout
-rw-r--r-- 1 whitehat whitehat 3604 Nov 16 2020 .bashrc
-rw-r--r-- 1 whitehat whitehat 807 Apr 18 2019 .profile
-rw-r--r-- 1 whitehat whitehat 106 Nov 16 2020 .vimrc
drwxr-xr-x 2 whitehat whitehat 4096 Dec 12 05:48 folder1
drwxr-xr-x 2 whitehat whitehat 4096 Dec 12 05:48 folder2
~$ ls -l
folder1
folder2
~$ Finish
```

[Customize](#) [Preview](#)  [Warning: this and others may be missing, and even on the console.](#)

Introduction to Bash 3

[Customize](#) [Preview](#)  [Preview the contents of files; create new folders and move files around.](#)

Intermediate terminal usage

```
Loading...
~$ cat archives/file1
Here is one line of text.
This is another one.
THIS ONE IS LOUD!
This line doesn't use the same 'O' word.
Another one.
And another.
And another...
And another.....
And another.....
And another.....
This is the last one.
~$ head archives/file1
Here is one line of text.
This is another one.
THIS ONE IS LOUD!
This line doesn't use the same 'O' word.
Another one.
And another.
And another...
And another.....
And another.....
And another.....
~$ head -n3 archives/file1
Here is one line of text.
This is another one.
THIS ONE IS LOUD!
~$ grep one archives/file1
Here is one line of text.
```

```
This is another one.  
THIS ONE IS LOUD!  
Another one.  
This is the last one.  
~$ mkdir posts  
~$ ls  
archives  posts  
~$ grep  
Usage: grep [OPTION]... PATTERNS [FILE]...  
Try 'grep --help' for more information.  
~$ ls | grep posts  
posts  
~$ ls | grep notreal  
~$ ls  
archives  posts  
~$ ls | grep notreal  
~$ cp  
cp: missing file operand  
Try 'cp --help' for more information.  
~$ mv  
mv: missing file operand  
Try 'mv --help' for more information.  
~$ cp archives/fole1 posts/file1  
cp: cannot stat 'archives/fole1': No such file or directory  
~$ cp archives/file1 posts/file1  
~$ ^C  
~$ ls  
archives  posts  
~$ cat  
mv archives/file1 posts/file2
```