



Bank Loan Dashboard & Analysis

SUMMARY

OVERVIEW

DETAILS

Purpose

All

Grade

All

Verification Status

All

Total Loan
Applications

38.6K

MTD
4.3K

MoM
6.9%

Total Funded
Amount

\$435.8M

MTD
\$54.0M

MoM
13.0%

Total Amount
Recieved

\$473.1M

MTD
\$58.1M

MoM
15.8%

Avg Intrest Rate

12.0%

MTD
12.4%

MoM
3.5%

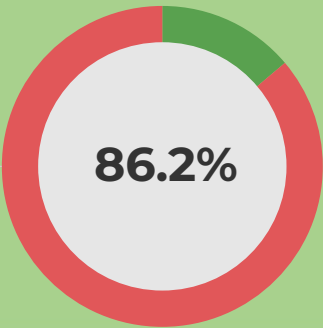
Avg DTI

13.3%

MTD
13.7%

MoM
2.7%

Good Loans Issued



Good Loan
Applications

33.2K

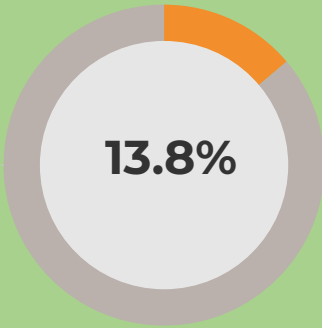
Good Loan Funded
Amount

\$370.2M

Good Loan Amount
Recieved

\$435.8M

Bad Loans Issued



Bad Loan Applications

5.33K

Bad Loan Funded
Amount

\$65.5M

Bad Loan Amount
Recieved

\$37.3M

LOAN STATUS

Loan Status	Total Loan Applications	Total Amount Recieved	Total Funded Amount	MTD Total Funded Amou..	MTD Total Amount Recie..	Avg DTI	Avg Intrest Rate
Charged Off	5,333.00	\$37.3M	\$65.5M	8,732,775	\$5.3M	14.0%	13.9%
Current	1,098.00	\$24.2M	\$18.9M	3,946,625	\$4.9M	14.7%	15.1%
Fully Paid	32,145.00	\$411.6M	\$351.4M	41,302,025	\$47.8M	13.2%	11.6%
Grand Total	38,576.00	\$473.1M	\$435.8M	53,981,425	\$58.1M	13.3%	12.0%



SUMMARY

OVERVIEW

DETAILS

Select Measure
Total Funded Amount

Purpose
All

Grade
All

Verification Status
All

Bank Loan Dashboard & Analysis

Total Loan
Applications

38.6K

MTD
4.3K

MoM
6.9%

Total Funded
Amount

\$435.8M

MTD
\$54.0M

MoM
13.0%

Total Amount
Recieved

\$473.1M

MTD
\$58.1M

MoM
15.8%

Avg Intrest Rate

12.0%

MTD
12.4%

MoM
3.5%

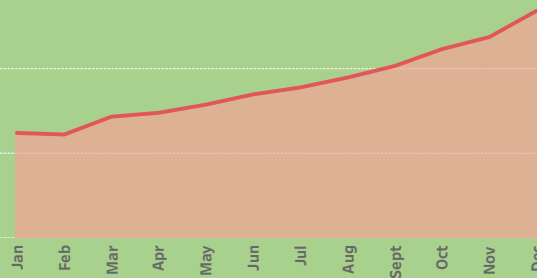
Avg DTI

13.3%

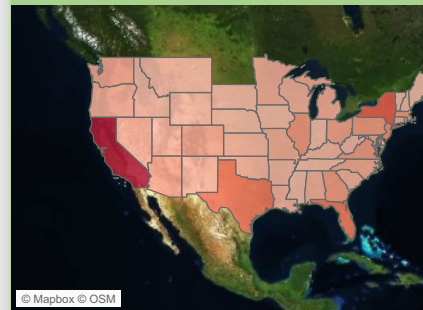
MTD
13.7%

MoM
2.7%

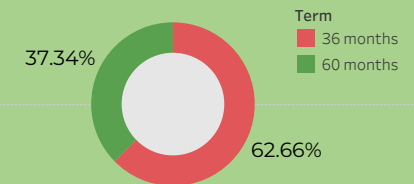
Total Funded Amount by Month



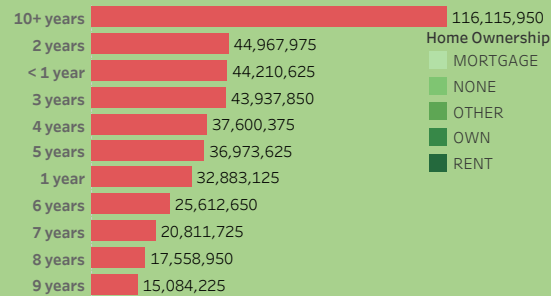
Total Funded Amount by State



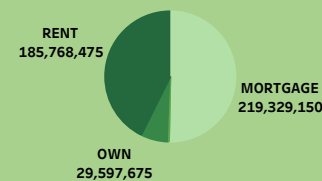
Total Funded Amount by Term



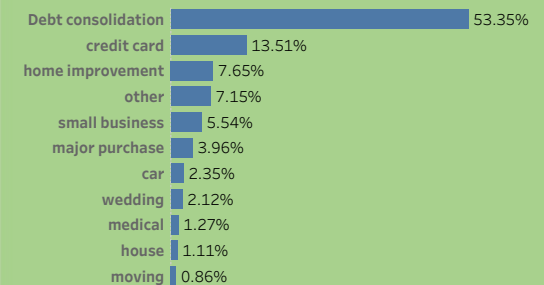
Total Funded Amount by Emp Length



Total Funded Amount by
Home Ownership



Total Funded Amount by Purpose





SUMMARY

OVERVIEW

DETAILS

Purpose
All

Grade
All

Verification Status
All

Bank Loan Dashboard & Analysis

Total Loan
Applications

38.6K

MTD

4.3K

MoM

6.9%

Total Funded
Amount

\$435.8M

MTD

\$54.0M

MoM

13.0%

Total Amount
Recieved

\$473.1M

MTD

\$58.1M

MoM

15.8%

Avg Intrest Rate

12.0%

MTD

12.4%

MoM

3.5%

Avg DTI

13.3%

MTD

13.7%

MoM

2.7%

DETAILS TABLE

Id	Purpose	Home Own..	Grade	Sub Grade	Year of Iss..	Loan Amount	Int Rate	Installment	Total Payment
54734	Debt consolidation	RENT	B	B4	2021	25,000	11.9%	829	29,330
55742	credit card	RENT	B	B5	2021	7,000	10.7%	228	8,216
57245	Debt consolidation	OWN	C	C2	2021	1,200	13.1%	41	1,458
57416	Debt consolidation	RENT	C	C3	2021	10,800	13.6%	367	13,208
58915	Debt consolidation	RENT	B	B3	2021	7,500	10.1%	162	5,844
59006	credit card	MORTGAGE	C	C5	2021	3,000	14.3%	103	3,705
61390	credit card	MORTGAGE	A	A5	2021	4,000	7.9%	125	4,452
61419	Debt consolidation	RENT	D	D2	2021	5,600	15.0%	194	6,475
62102	Debt consolidation	RENT	B	B1	2021	3,200	9.9%	103	3,414
65426	car	MORTGAGE	B	B1	2021	4,000	11.1%	131	2,755
65640	home improvement	MORTGAGE	C	C2	2021	5,000	11.3%	87	3,154
66431	Debt consolidation	RENT	B	B5	2021	2,525	12.2%	84	3,028
66749	Debt consolidation	MORTGAGE	C	C4	2021	10,625	13.5%	360	12,975
66943	Debt consolidation	RENT	B	B4	2021	2,800	11.5%	62	3,144
66964	Debt consolidation	MORTGAGE	D	D3	2021	7,500	13.2%	254	9,129
67503	Debt consolidation	MORTGAGE	A	A4	2021	10,000	8.6%	316	11,280
68163	small business	MORTGAGE	A	A3	2021	3,000	7.1%	93	3,342
68381	Debt consolidation	RENT	A	A5	2021	6,625	8.6%	210	7,542
68817	major purchase	MORTGAGE	C	C1	2021	10,000	11.0%	328	11,709
68926	moving	RENT	D	D2	2021	2,300	13.2%	78	2,797
69001	credit card	MORTGAGE	A	A5	2021	15,000	8.9%	477	17,136
69124	Debt consolidation	MORTGAGE	B	B4	2021	18,000	10.4%	584	21,028
69168	major purchase	RENT	E	E4	2021	5,000	15.1%	174	6,251
69251	other	MORTGAGE	A	A3	2021	6,000	8.0%	188	6,784
69550	Debt consolidation	RENT	D	D3	2021	11,200	15.3%	268	15,924