

ROAD ACCIDENT ANALYSIS

Road Surface Conditions

All

Weather Conditions

All

Total CY Casualties

195.7K

-11.9%

Total CY Accident

144.4K

-11.7%

CY Fatal Casualties

2.9K

-33.3%

CY Serious Casualties

27.0K

-16.2%

CY Slight Casualties

165.8K

-10.6%

Casualties by Vehicles Type



Agricultural

399



Bike

15610



Bus

6573



Car

155804



Others

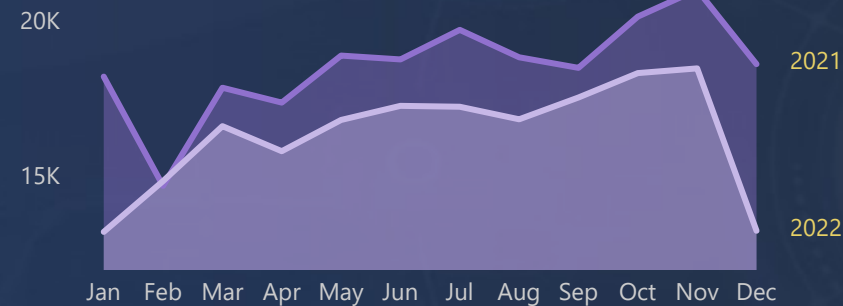
1446



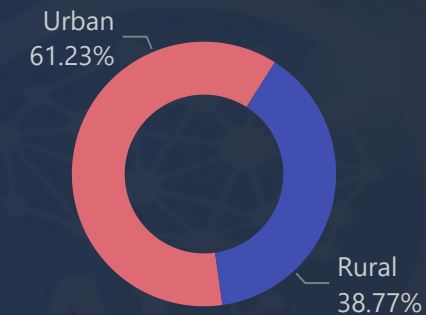
Van

15905

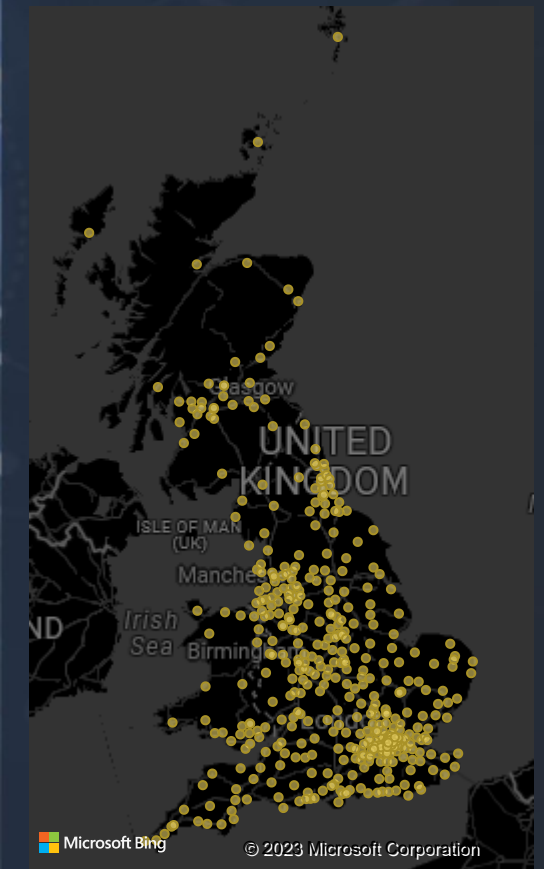
CY Casualties vs PY Casualties by Month Trend



Casualties by Urban / Rural



Casualties by Location



CY Casualties by Road_Type



Casualties by Light cond

