



Quick setup — if you've done this kind of thing before

 Set up in Desktop or **HTTPS** **SSH** `https://github.com/VitorPRibeiro/corsoHtml5ECss3Parte1.git` 

Get started by [creating a new file](#) or [uploading an existing file](#). We recommend every repository include a [README](#), [LICENSE](#), and [.gitignore](#).

...or create a new repository on the command line

```
echo "# cursoHtml5ECss3Parte1" >> README.md
git init
git add README.md
git commit -m "first commit"
git remote add origin https://github.com/VitorPRibeiro/corsoHtml5ECss3Parte1.git
git push -u origin master
```



...or push an existing repository from the command line


```
git remote add origin https://github.com/VitorPRibeiro/corsoHtml5ECss3Parte1.git
git push -u origin master
```



...or import code from another repository

You can initialize this repository with code from a Subversion, Mercurial, or TFS project.

[Import code](#)

 **ProTip!** Use the URL for this page when adding GitHub as a remote.