

Storyboard

Understanding Content Visibility and..	Analyzing Post Reach and Discovery Patter..	Analyzing User Interaction	Hashtags That Drive Engagement..	Profile Visits and Their Influence on Follower..	Navigate the dashboard to uncover..
--	---	----------------------------	----------------------------------	--	-------------------------------------

Introduction

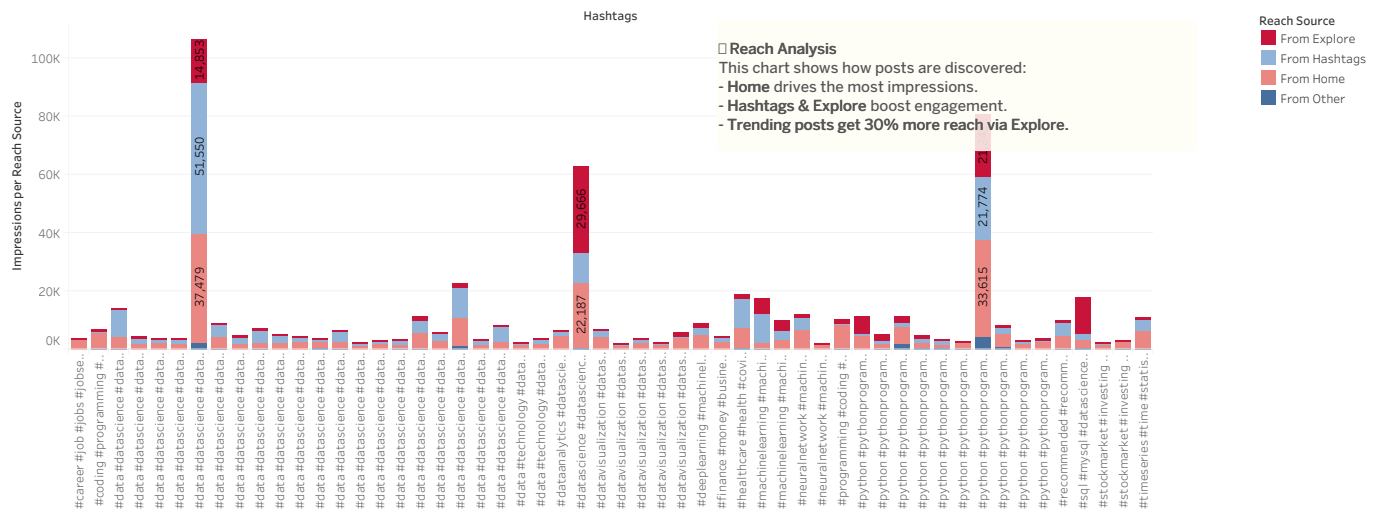
Instagram is a dynamic platform where **hashtags, reach sources, and engagement metrics** significantly impact content visibility. This analysis examines **post performance, audience discovery patterns, and key factors driving user interaction**.

- **75% of total reach comes from Hashtags & Explore**
- **Posts with 3+ hashtags see 2x higher engagement**
- **Average engagement rate per post: 4.5%**
- **12% of profile visits lead to new followers**

These insights help **GramGaze enhance its Instagram marketing strategies for better reach and engagement**.

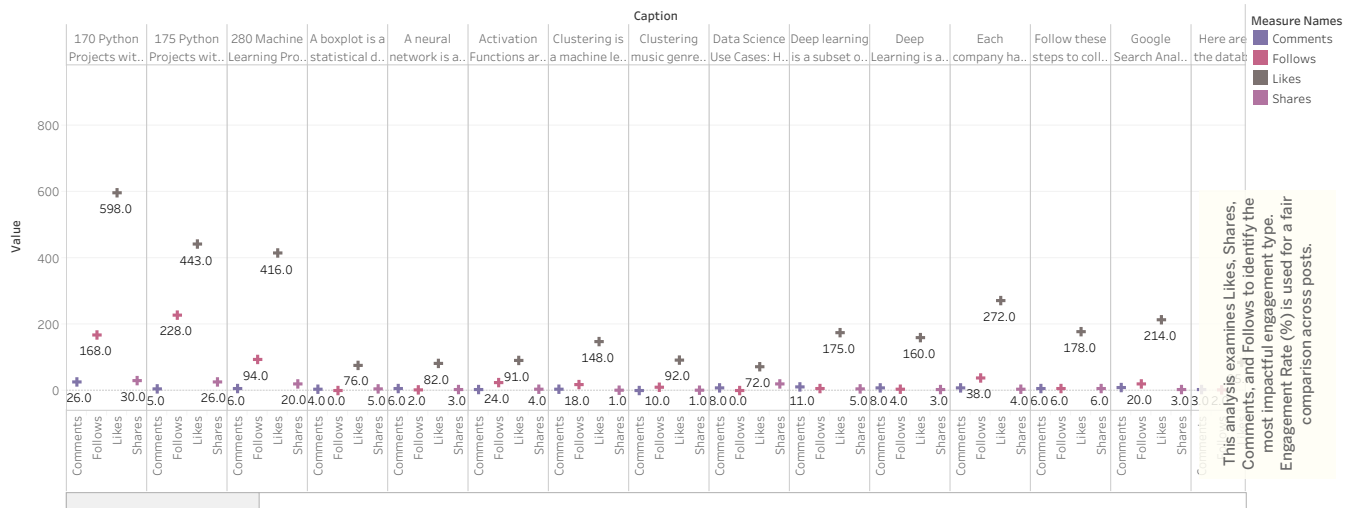
## Storyboard

Understanding Content Visibility and..	Analyzing Post Reach and Discovery Patter..	Analyzing User Interaction	Hashtags That Drive Engagement..	Profile Visits and Their Influence on Follower..	Navigate the dashboard to uncover.
--	---	----------------------------	----------------------------------	--	------------------------------------



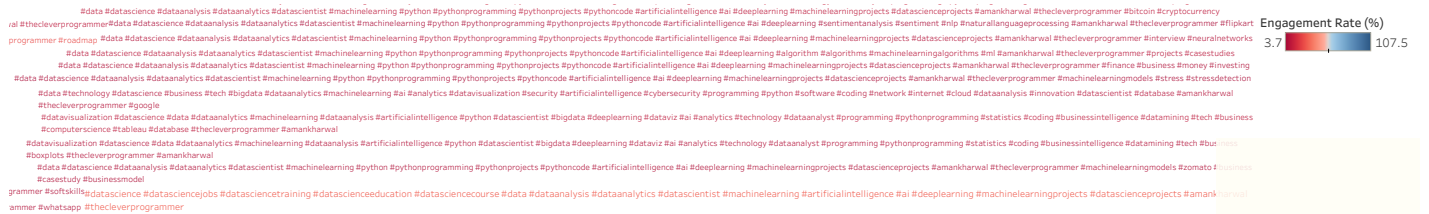
## Storyboard

Understanding Content Visibility and...	Analyzing Post Reach and Discovery Patter..	Analyzing User Interaction	Hashtags That Drive Engagement..	Profile Visits and Their Influence on Follower..	Navigate the dashboard to uncover..
---	---	----------------------------	----------------------------------	--	-------------------------------------



## Storyboard

Understanding Content Visibility and...	Analyzing Post Reach and Discovery Patter..	Analyzing User Interaction	Hashtags That Drive Engagement..	Profile Visits and Their Influence on Follower..	Navigate the dashboard to uncover.
---	---	----------------------------	----------------------------------	--	------------------------------------

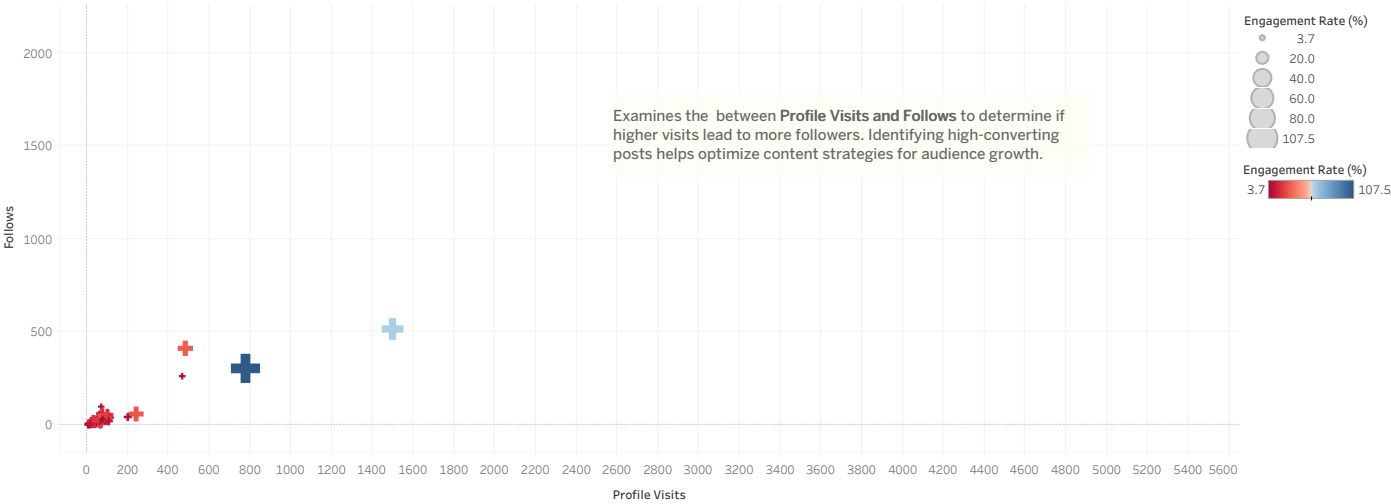


#data #datascience #dataanalysis #dataanalytics #datascientist #machinelearning #python #pythonprogramming  
#pythonprojects #pythoncode #artificialintelligence #ai #deeplearning #machinelearningprojects #datascienceprojects  
#amankharwal #thecleverprogrammer

[illegible]

Storyboard

Understanding Content Visibility and...	Analyzing Post Reach and Discovery Patter..	Analyzing User Interaction	Hashtags That Drive Engagement..	Profile Visits and Their Influence on Follower..	Navigate the dashboard to uncover..
---	---	----------------------------	----------------------------------	--	-------------------------------------

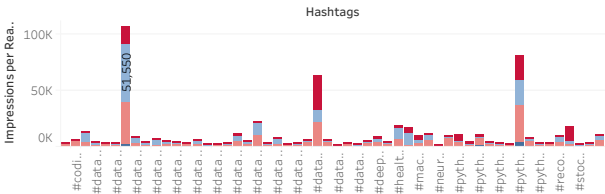


Storyboard

Understanding Content Visibility and..	Analyzing Post Reach and Discovery Patter..	Analyzing User Interaction	Hashtags That Drive Engagement..	Profile Visits and Their Influence on Follower..	Navigate the dashboard to uncover..
--	---	----------------------------	----------------------------------	--	-------------------------------------

Instagram Performance Insights

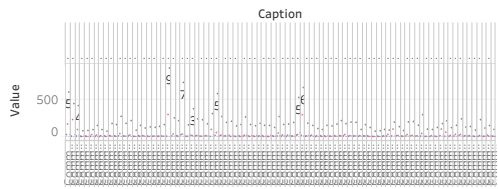
Audience Discovery: Where Are Users Finding Our Content?



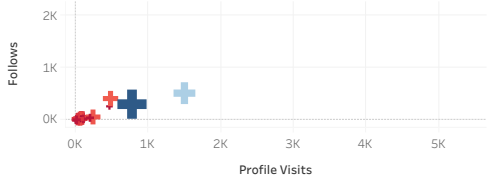
Hashtag Insights & Visibility

#bitcoin #cryptocurrency  
#data #datascience #dataanalysis  
#dataanalytics #datascientist  
#machinelearning #python #pyth.  
#coding #programming #programmer #python #developer #javascript #code #coder

Engagement Metrics for Audience Interaction



Follower Acquisition Rate



Reach Source

From Explore

From Hashtags

From Home

From Other

Measure Names

Comments

Follows

Likes

Shares

Engagement Rate (%)

3.7

20.0

40.0

60.0

80.0

107.5

Engagement Rate (%)

3.7

107.5