

# SUPERSTORE SALES DASHBOARD

TOTAL SALES

2.30M

PROFIT

286.40K

DISCOUNT


1.56K

QUANTITY

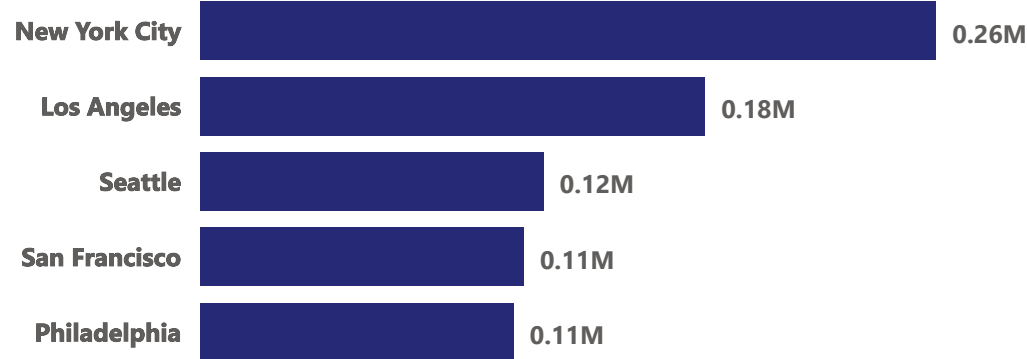
38K

## Sales by Month and Year

Year ● 2014 ● 2015 ● 2016 ● 2017



## Top 5 Sales by City



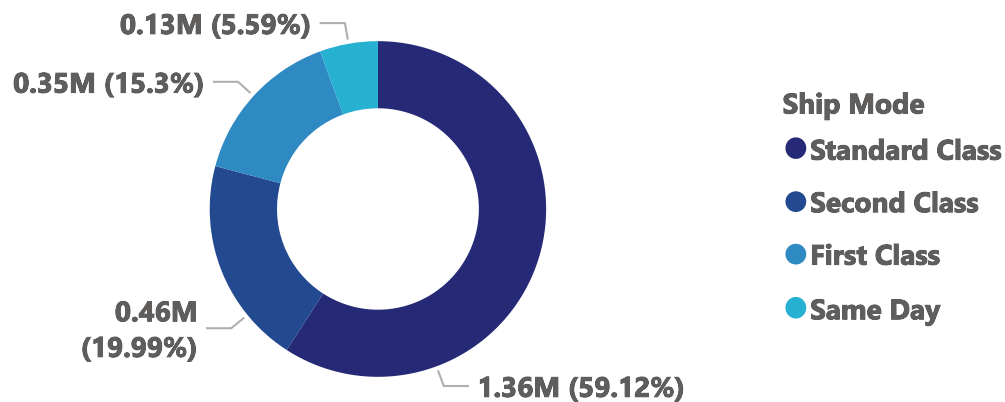
Segment

- ☐ Consumer
- ☐ Corporate
- ☐ Home Office

Month

All

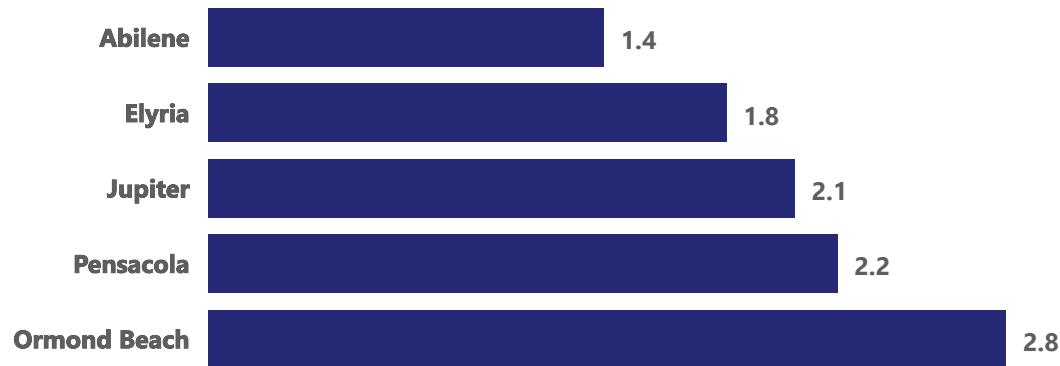
## Sales by Ship Mode



Ship Mode

- Standard Class
- Second Class
- First Class
- Same Day

## Bottom 5 Sales by City



Year

- ☐ 2014
- ☐ 2015
- ☐ 2016
- ☐ 2017