



# Fastag Fraud Detection

Lane\_...

Express  
Regular

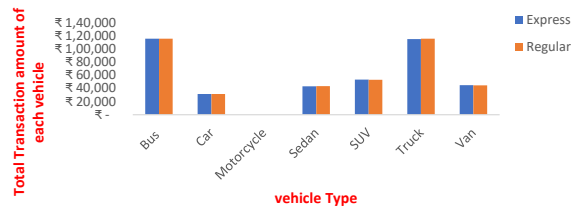
Date

1/1/2023  
1/10/2...  
1/11/2...  
1/12/2...

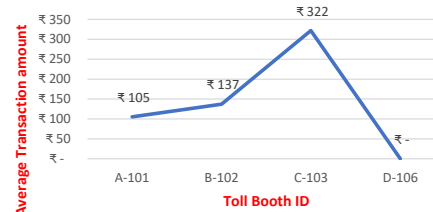
Vehicl...

Bus  
Car  
Motorc...  
Sedan  
SUV  
Truck

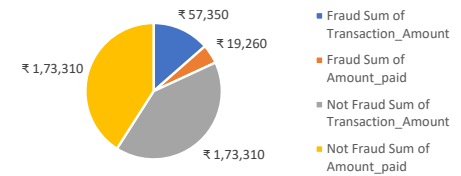
Lane wise Total Transaction of Each Vehicle



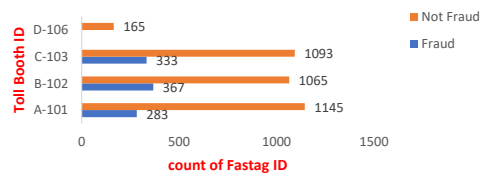
Peak of Transaction in Toll Booth



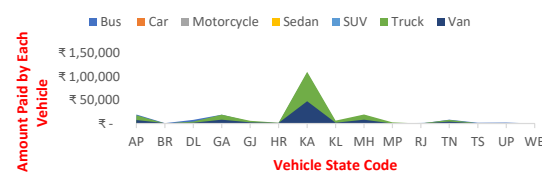
Fraudulent activity of each vehicles by revenue



Count of FastagID by Fraud Indicator



State code & Amount Paid by each vehicle



Average Vehicle Speed

