



Covid - 19 India Dashboard

All

1.34bn

Total Population

44.68M

Confirmed Cases

530.6K

Confirmed death

44.14M

Recovered Cases

15.60K

Active cases

98.8%

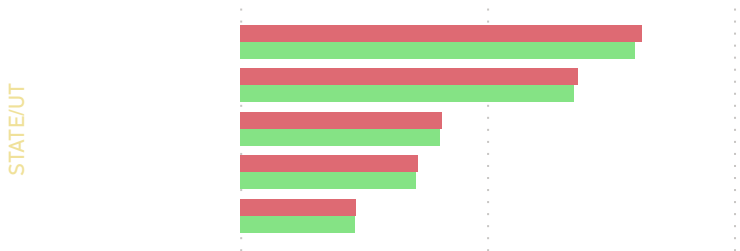
Recovery rate

1.19%

Mortality Rate

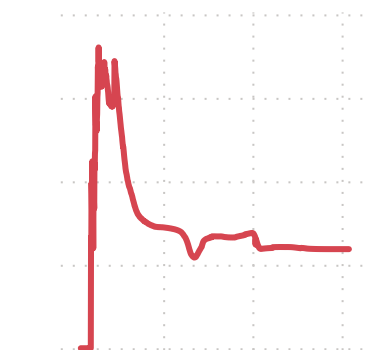
Confirmed Cases and Recovered Cases by STATE/UT

Confirmed Cases Recovered Cases



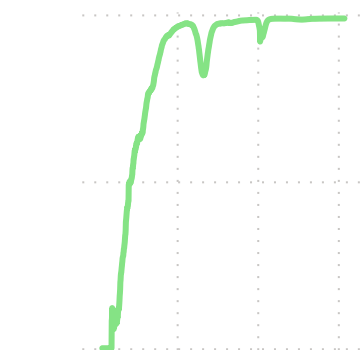
Confirmed Cases and Recovered Cases

Mortality Rate by Date



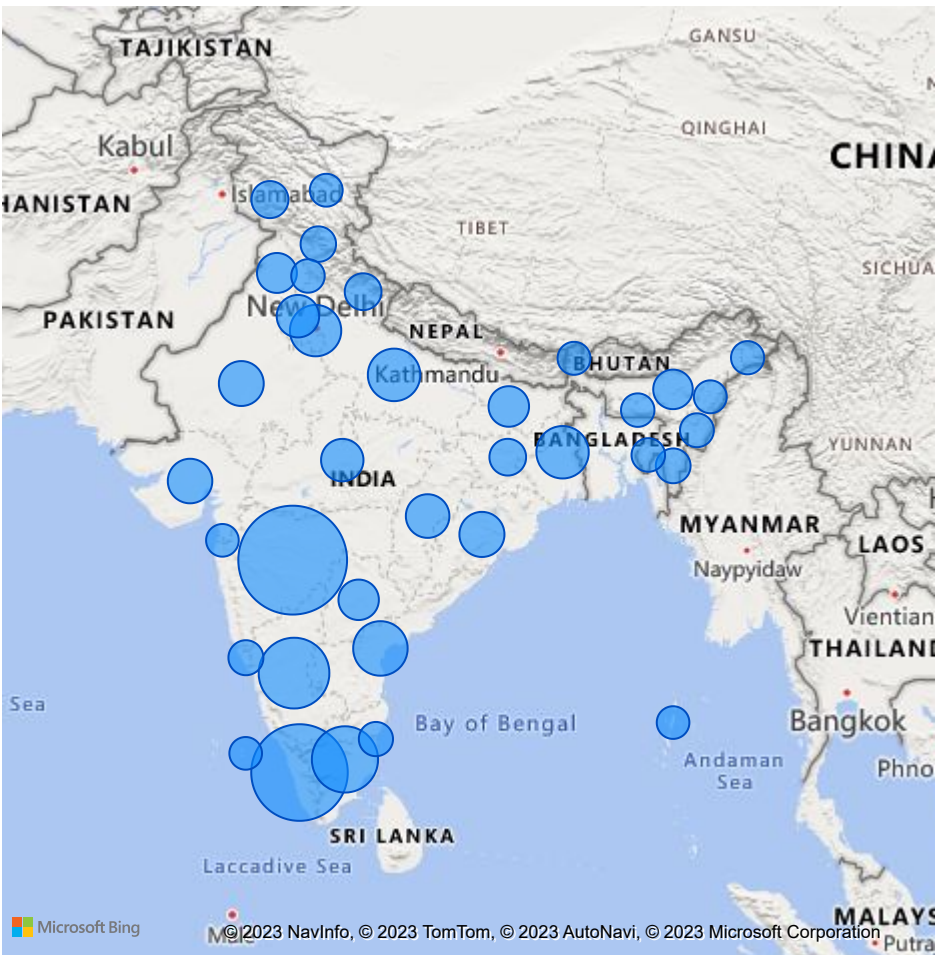
Date

Recovery rate by Date



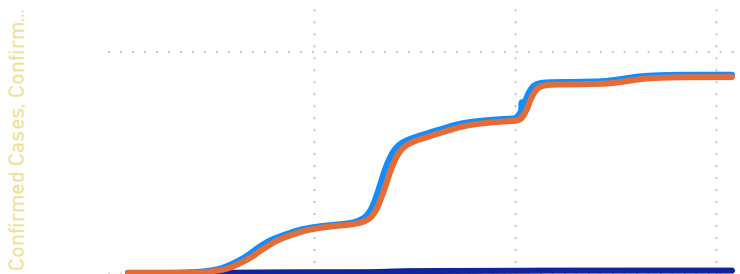
Date

Confirmed Cases Count



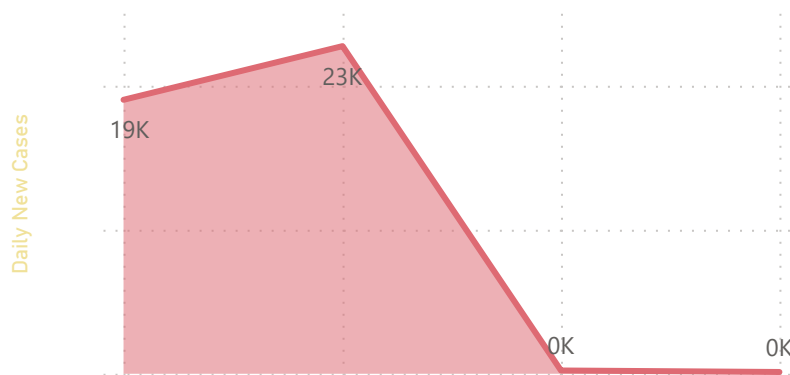
Confirmed Cases, Confirmed death and Recovered Cases by Date

Confirmed Cases Confirmed death Recovered Cases



Date

Daily New Cases by Year

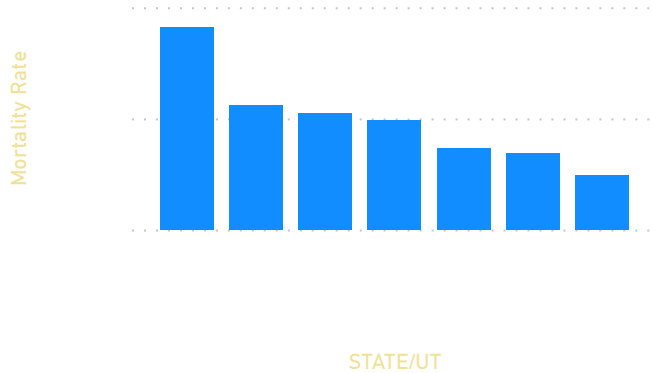


Year

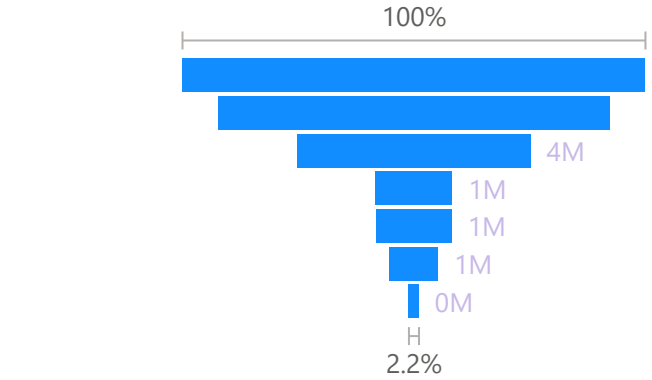


State Wise Analysis

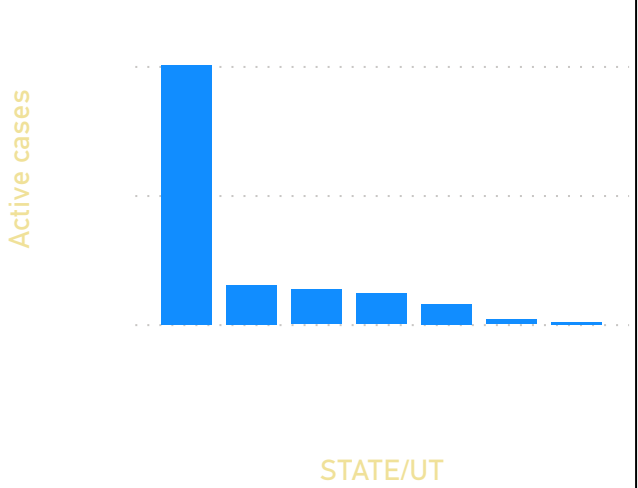
Mortality Rate by STATE/UT



Recovered Cases by STATE/UT



Active cases by STATE/UT



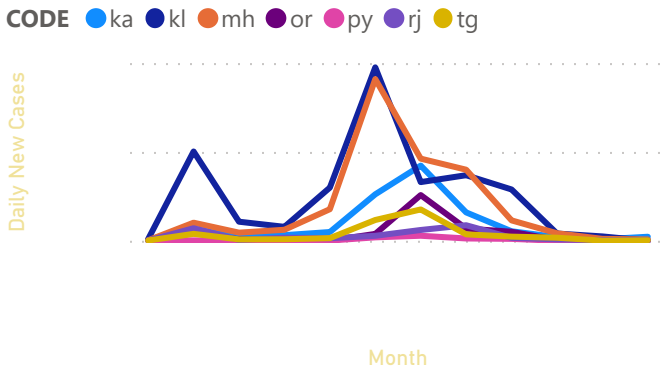
3.33%

Infection Rate

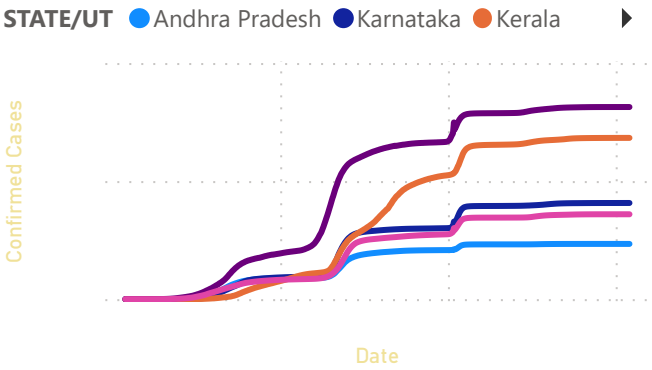
44.68M

Confirmed Cases

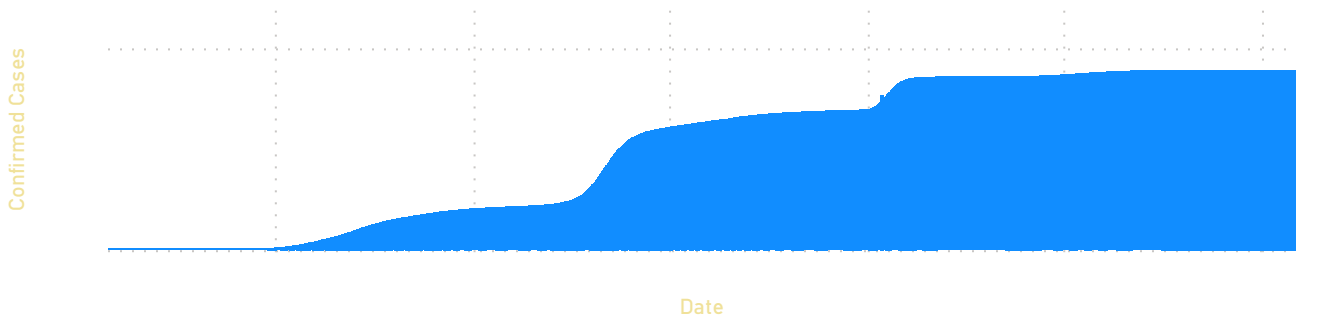
Daily New Cases by Month and CODE



Confirmed Cases by Date and STATE/UT



Confirmed Cases by Date



STATE/UT	Daily New Cases	Confirmed Cases	Confirmed death	Mortality Rate
Maharashtra	11	8137144	148421	1.82%
Kerala	39	6829753	71586	1.05%
Karnataka	26	4072907	40267	0.99%
Tamil Nadu	4	3594659	38049	1.06%
Delhi	3	2007377	26522	1.32%
Uttar Pradesh	2	2128167	23636	1.11%
West Bengal	5	2118752	21532	1.02%
Punjab	4	785586	20513	2.61%
Andhra Pradesh	0	2339084	14733	0.63%
Chhattisgarh	0	1177777	14146	1.20%
Bihar	0	851414	12303	1.45%
Gujarat	2	1277654	11046	0.86%
Madhya Pradesh	0	1054938	10777	1.02%
Haryana	1	1056677	10714	1.01%
Total	124	44684163	530616	1.19%

44.68M

Confirmed Cases

530.6K

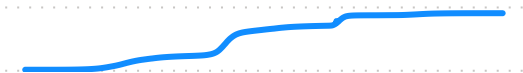
Confirmed death

44.14M

Recovered Cases

Confirmed Cases by Date

Confir...



Mortality Rate by Date

Mortality Rate

