

\$1,79,09,232

Total Revenue

63,81,172

Total Qty Sold

2,60,096

Transactions

Total Revenue by Manager

\$9M

(48.56%)

\$9M

(51.44%)

Gabriel Azevedo

Victor Castro

Sales Dashboard

DashboardSalesperson Details

Total Revenue by Channel

\$3M (17.39%)

\$9M (48.56%)

\$6M (34.05%)

RetailDistributorOnline

Revenue vs Total Budget

JanFebMarAprMayJunJulAugSepOctNovDec

Total RevenueTotal Budget

Choose Rank5

SelectBottomTop

SelectToRankProductNameProductGroupSalesperson

Dynamic Ranking

Bottom-5 ProductGroup Selected

Energy Drink47K

Red Wine45K

Cassava starch39K

Tea8K

Tomato Sauce2K

0K20K40K

Ranking

Supervisor	Total Revenue	%	Total Qty Sold	%
Diego Araujo	\$63,15,114	35.26%	23,38,878	100.00%
Carla Ferreira	\$47,07,403	26.28%	16,41,630	70.19%
Leonardo Cardoso	\$16,07,712	8.98%	6,97,248	29.81%
Diogo Carvalho	\$60,98,516	34.05%	21,16,049	100.00%
Julio Lima	\$33,01,482	18.43%	11,67,999	55.20%
Gustavo Gomes	\$24,47,136	13.66%	7,93,217	37.49%
Estevan Souza	\$3,49,897	1.95%	1,54,833	7.32%
Sofia Ribeiro	\$31,13,650	17.39%	14,46,501	100.00%
Emily Rocha	\$15,60,528	8.71%	4,30,123	100.00%
Fernando Silva	\$8,21,425	4.59%	49,621	100.00%
Total	\$1,79,09,232	100.00%	63,81,172	100.00%

Manager Filter

Gabriel Azevedo

Victor Castro

Supervisor Filter

Diego Araujo

Diogo Carvalho

Emily Rocha








Fernando Silva

Sofia Ribeiro

Full Sales-Person Transactional Records

Dashboard

Salesperson Details

.	Salesperson	Total Transactions	Total Qty Sold	Total Revenue
	Carla Ferreira	60,642	16,41,630	\$47,07,403
	Julio Lima	51,765	11,67,999	\$33,01,482
	Gustavo Gomes	33,265	7,93,217	\$24,47,136
	Felipe Goncalves	31,508	7,95,119	\$16,76,337
	Leonardo Cardoso	22,571	6,97,248	\$16,07,712
	Julia Silva	15,012	3,17,887	\$6,52,073
	Mateus Costa	12,922	3,33,495	\$7,85,241
Total		2,60,096	63,81,172	\$1,79,09,232