

## Sales Dashboard

DashBoard

Salesperson\_Details



\$10,215K

Total Revenue



\$3,865K

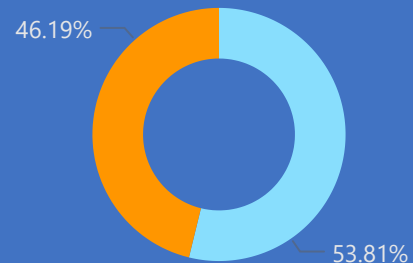
Qty Sold



154K

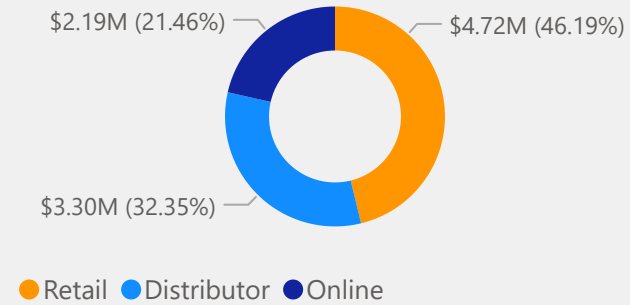
#Transaction

### Total Revenue by Manager



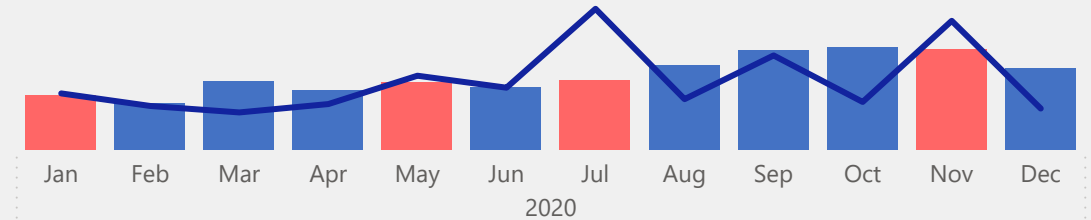
● Gabriel Azevedo ● Victor Castro

### Total Revenue by Channel



### Total Revenue vs Budget

● Total Revenue ● Total Budget



4

Revenue

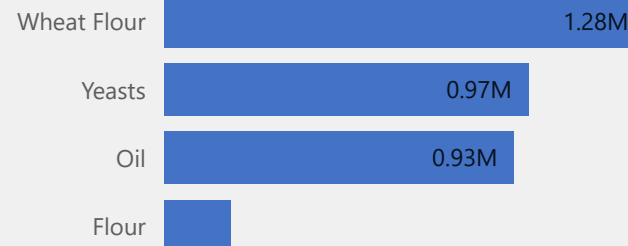
Unit Sold

Top

Bottom

#Transaction

### Top 4 Product Category by Qty Sold



### Supervisor

Supervisor	Total Revenue	Rev_Pct	Qty Sold	Qty_Pct
Diego Araujo	\$3,279,911.78	32.11%	\$1,285,904	33.27%
Carla Ferreira	\$2,379,583.21	23.30%	\$860,765	22.27%
Leonardo Cardoso	\$900,328.57	8.81%	\$425,139	11.00%
Diogo Carvalho	\$3,304,888.06	32.35%	\$1,197,175	30.98%
Estevan Souza	\$275,557.45	2.70%	\$123,280	3.19%
Gustavo Gomes	\$1,258,451.12	12.32%	\$427,337	11.06%
Julio Lima	\$1,770,879.49	17.34%	\$646,558	16.73%
Emily Rocha	\$885,855.48	8.67%	\$313,207	8.10%
Gustavo Barros	\$565,360.34	5.53%	\$269,625	6.98%
Isabella Sousa	\$310,323.53	3.04%	\$43,222	1.12%
Julieta Gomes	\$10,171.61	0.10%	\$360	0.01%
Total	\$10,214,809.43	100.00%	\$3,864,838	100.00%

Manager

Gabriel Azevedo

Victor Castro

Supervisor

Diego Araujo

Diogo Carvalho

Emily Rocha










Fernando Silva

Sofia Ribeiro

Full Salesperson Details

DashBoard

Salesperson\_Details

Salesperson	Total Revenue	Qty Sold	#Transaction
 Carla Ferreira	\$4,707,402.55	\$1,641,630	60,642
 Estevan Souza	\$349,897.22	\$154,833	6,555
 Felipe Goncalves	\$1,676,337.10	\$795,119	31,508
 Gustavo Barros	\$664,172.30	\$311,120	12,098
 Gustavo Gomes	\$2,447,136.24	\$793,217	33,265
 Isabella Sousa	\$870,301.84	\$117,568	7,033
 Julia Silva	\$652,072.53	\$317,887	15,012
 Julieta Gomes	\$26,053.51	\$1,435	215
 Julio Lima	\$3,301,482.32	\$1,167,999	51,765