

Credit Card Customer Report

Total Revenue

55.4M

Total Interest

7.9M

Total Income

577M

CSS

3.19

Revenue vs Gender



Q4

Q3

Q2

Q1

Week_Start_Date

All VIVEK BORGHAIN

Low

Mid

High

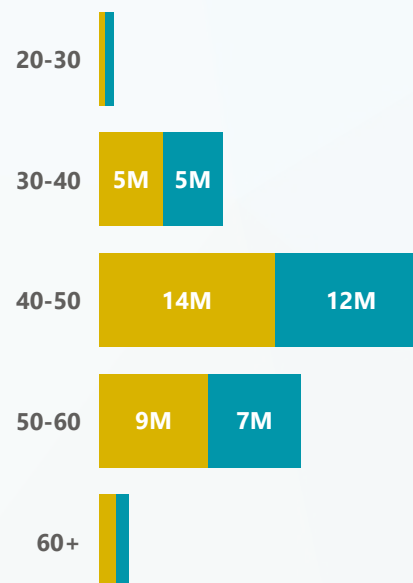
Platinum

Gold

Silver

Blue

Age Group

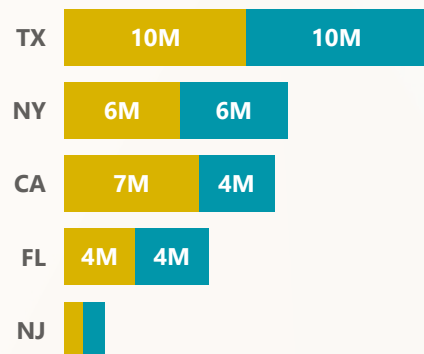


F
29.6M

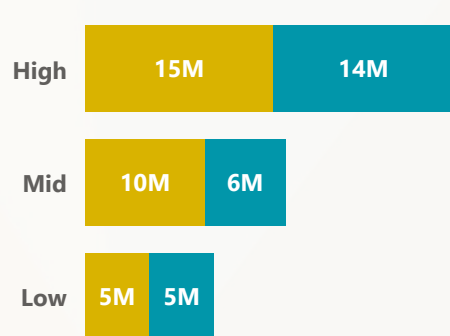
M
25.8M

Customer_Job	Revenue	Sum of Total_Trans_Amt	Sum of Income
Selfemployed	1,39,89,258.0	11224983	7,54,35,370
Businessman	1,06,38,013.0	8595931	18,72,92,178
Blue-collar	86,71,904.0	6994023	7,24,63,375
Govt	85,07,474.0	6830372	8,88,56,996
White-collar	83,23,136.0	6713203	10,41,40,130
Retirees	52,81,088.0	4241670	4,87,34,360
Total	5,54,10,873.0	44600182	57,69,22,409

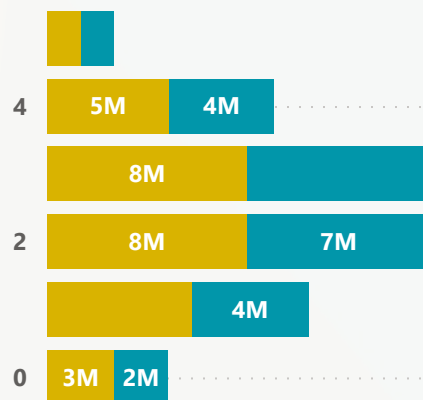
Top 5 States



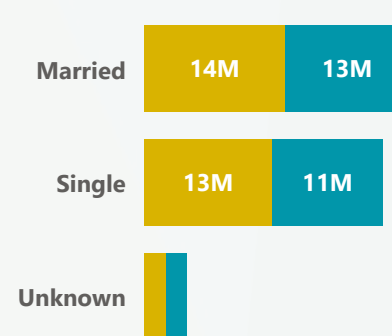
Salary Group



Dependent Count



Marital Status



Education Level

