



Pizza Sales Analysis 2015



21K

Total Count

817.86K

Total Revenue

38.31

Average Order Value

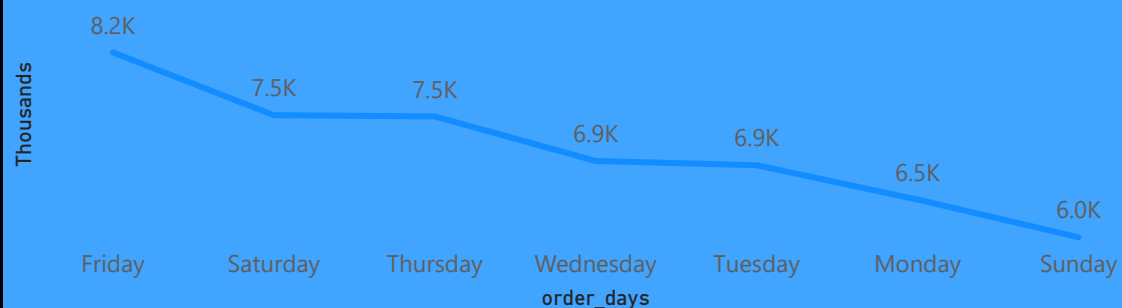
50K

Total pizza Sold

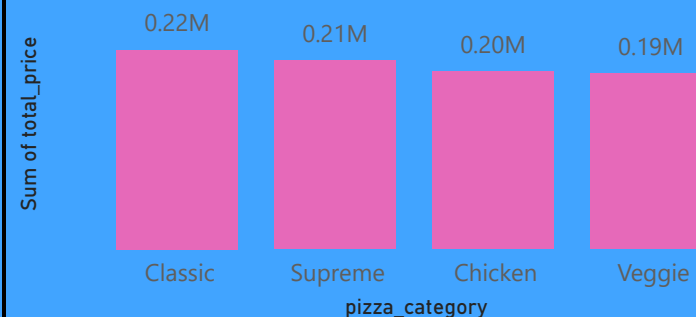
2

Average pizza Sold

Order Analysis by days



Sales analysis by category




Categories

Select all

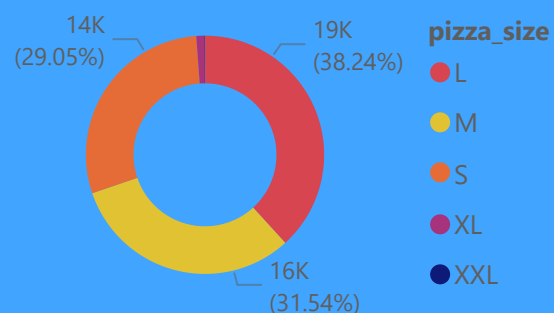
Chicken

Classic

Sales Analysis by size



Order Analysis by Size



Top 5 Pizzas

The Pepperoni Pizza

2418

The Thai Chicken Pizza

2371

Bottom 5 Pizzas

The Brie Carre Pizza

490

The Calabrese Pizza

937

The Mediterranean Pizza