

Credit Card Transaction Report

Revenue

55M

Total Interest

7.8M

Transaction
Amount

44.5M

Transaction
Count

655.7K

Q4

Q3

Q2

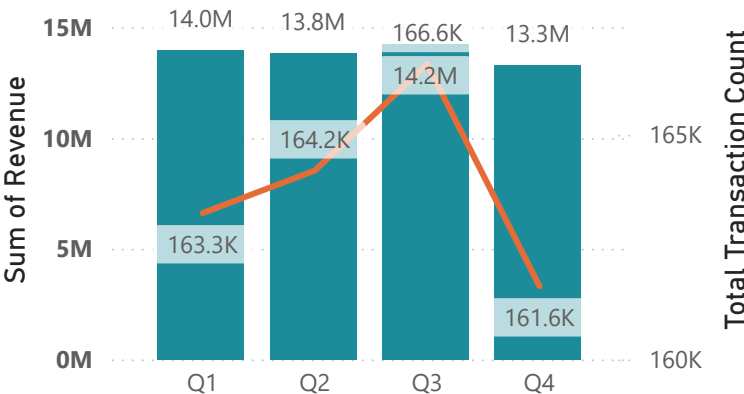
Q1

Week Start Date

All

Quarter Revenue and Total Transaction Count

Sum of Revenue Total Transaction Count



F

M

Silver

Blue

Gold

Platinum

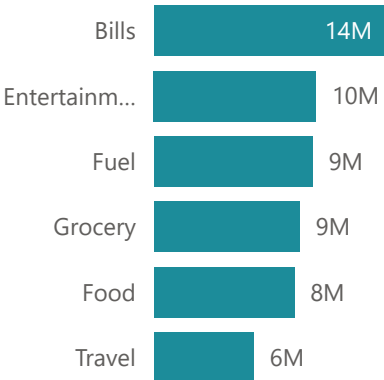
Med

Low

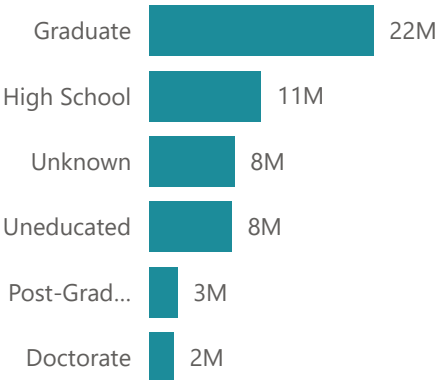
High

Card Category	Sum of Revenue	Transaction Amount	Interest Earned
Blue	46139398	36957875	6495888
Silver	5586332	4586746	812081
Gold	2454072	2024078	373784
Platinum	1135608	953314	161629
Total	55315410	44522013	7843382

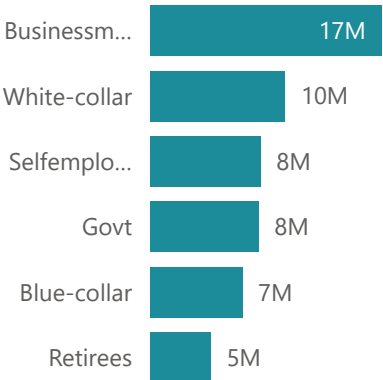
Sum of Revenue by Expenditure Type



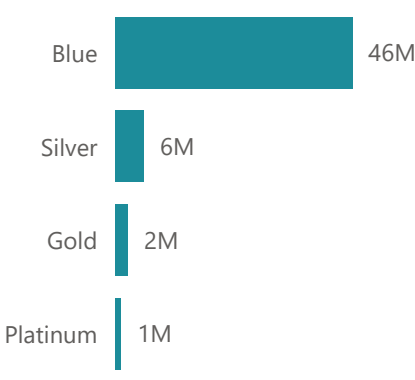
Sum of Revenue by Education Level



Sum of Revenue by Customer Job



Sum of Revenue by Card Category



Sum of Revenue by Use Chip

