

Total employee

1470

Attrition count

237

Attrition Rate

16.1%

Active employee

1233

Average age

37

Gender

Female

Male

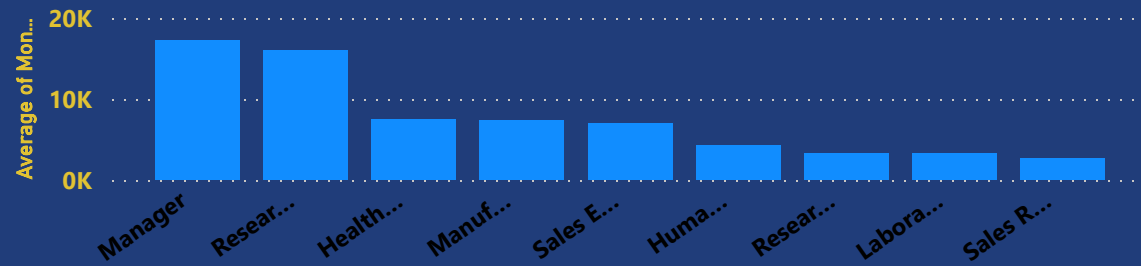
Marital Status

Divorced

Married

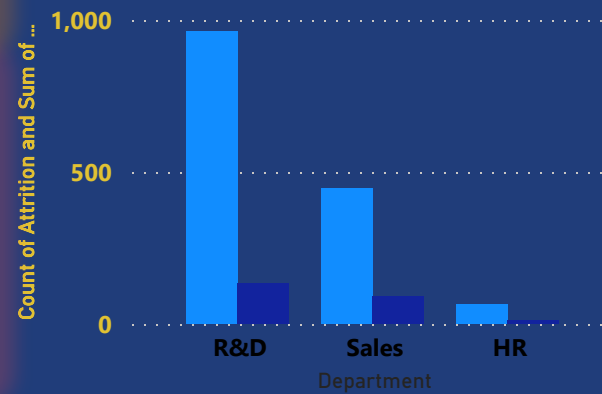
Single

Average of Monthly Income by Job Role

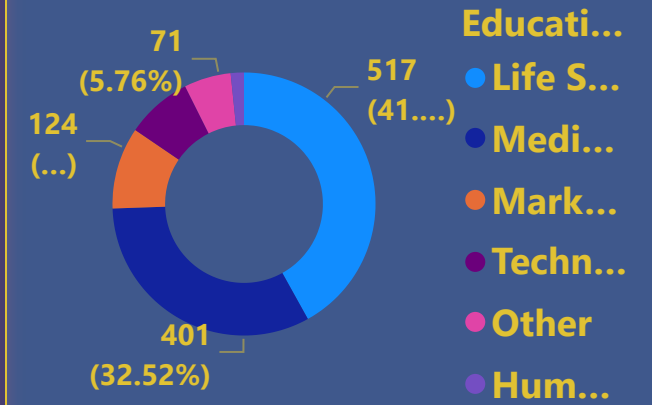


Count of Attrition and Sum of Attrition count by Department

● Count of Attrition ● Sum of Attrition count

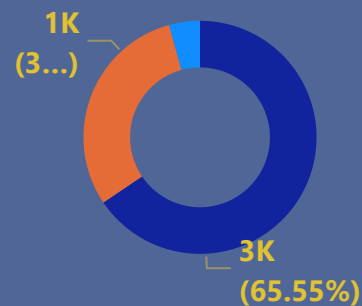


Active employee by Education Field

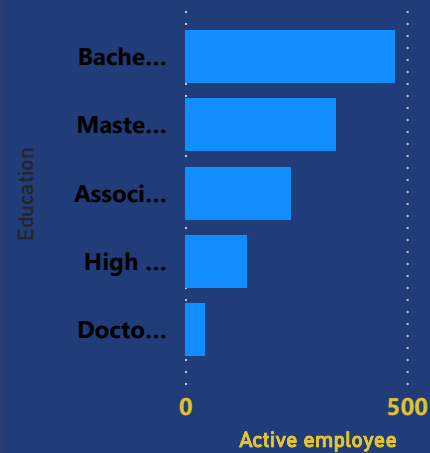


performance rating by Department

... ● R&D ● Sales

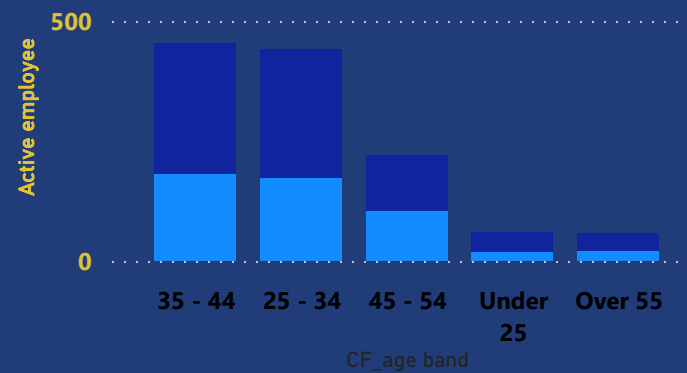


Active employee by Education



Active employee by CF_age band and Gender

Gender ● Female ● Male



Job satisfaction Rating

Job Role	1	2	3	4	Total
Healthcare Representative	24	17	42	39	122
Human Resources	5	14	10	11	40
Laboratory Technician	36	40	54	67	197
Manager	20	19	26	32	97
Manufacturing Director	24	30	45	36	135
Research Director	15	15	26	22	78
Research Scientist	41	43	75	86	245
Sales Executive	53	45	73	98	269
Total	223	234	369	407	1233