



Pizza Sales Analysis Dashboard

817.9K

Total revenue

21K

Total number of order

38

Average order value

50K

Total no pizza sold

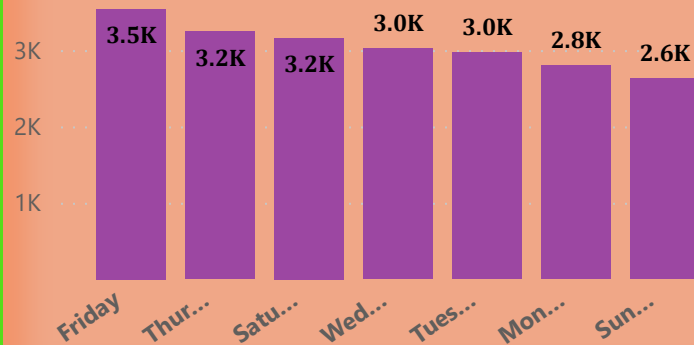
2

Average pizza per order

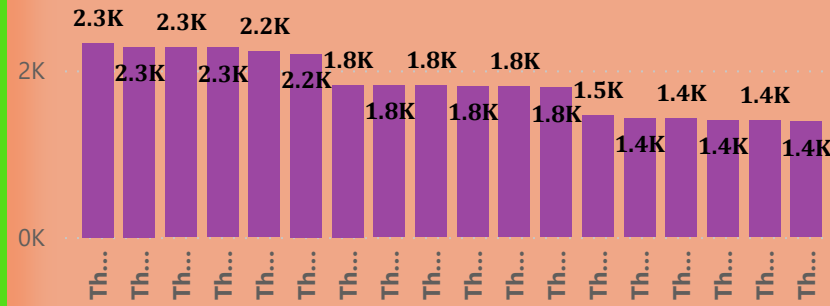
Pizza_category

All

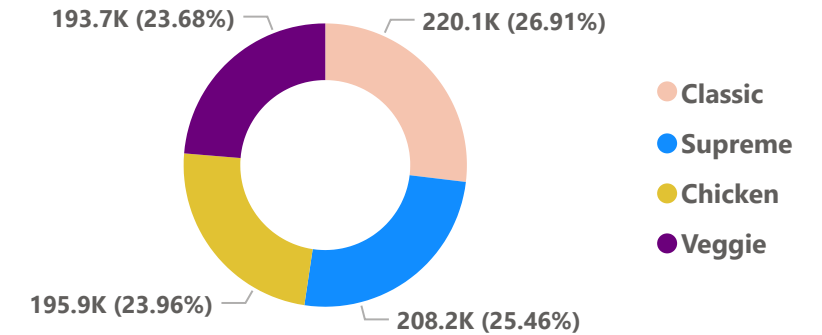
Total number of order by week_day



Total number of order by pizza_name



Total revenue by pizza_category



Bottom 5 selling Pizza

The Brie Carre Pizza

11588.5

Total revenue

The Green Garden Pizza

13955.8

Total revenue

The Mediterranean Pizza

15360.5

Total revenue

TOP 5 selling Pizza

The Barbecue Chicken Pizza

42768.0

Total revenue

The California Chicken Pizza

41409.5

Total revenue

The Classic Deluxe Pizza

38180.5

Total revenue

Total number of order by pizza_size

