

Total transtion

9648

Total Sales

900M

Operating Profit

332M

Operating Margine

42.3%

Total Sales

2.48M

price per unit

45.2

Region

Midwest

South

West

Northeast

Southeast

Product

Men's
ApparelMen's Street
FootwearWomen's
Athletic
FootwearMen's
Athletic
FootwearWomen's
ApparelWomen's
Street
Footwear

Year

2020

2021

Quarter

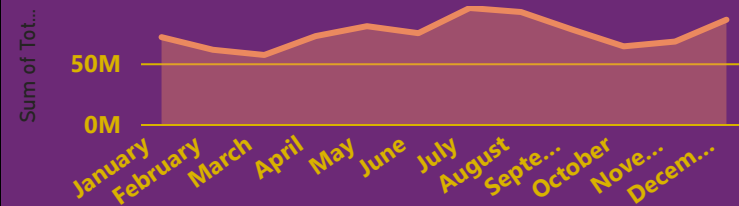
Qtr 1

Qtr 2

Qtr 3

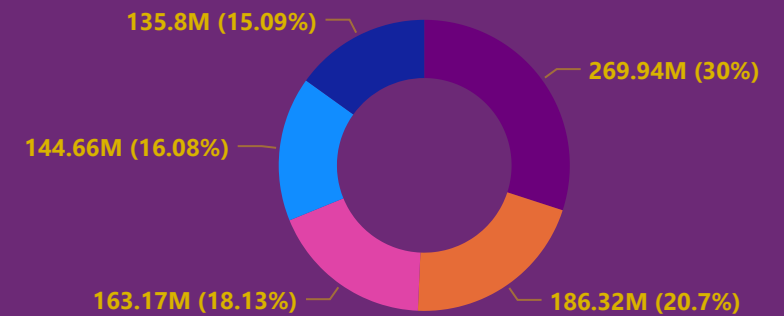
Qtr 4

Total Sales by Month

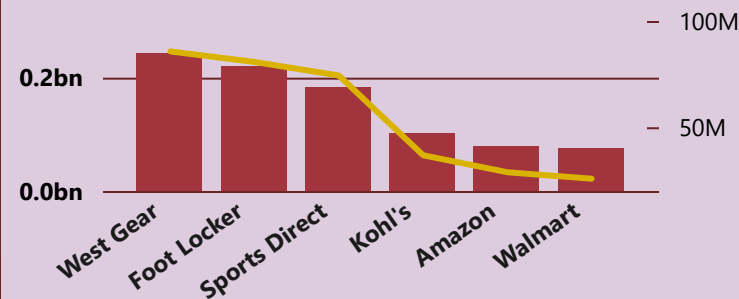


Total Sales by Region

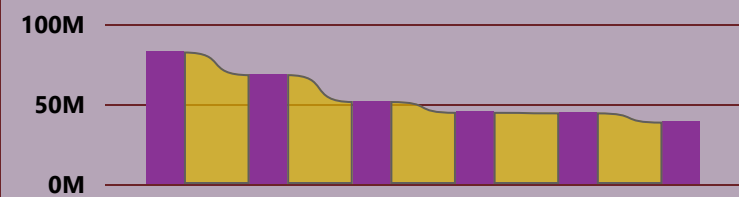
Region ● West ● Northeast ● Southeast ● South ● Midwest



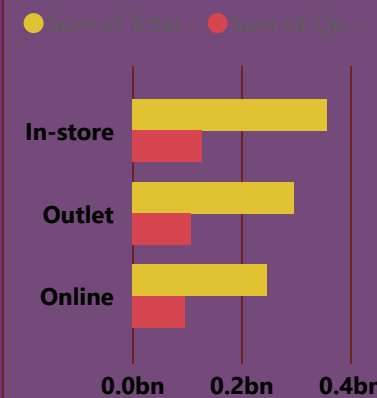
Total Sales and Sum of Operating Profit by Retailer



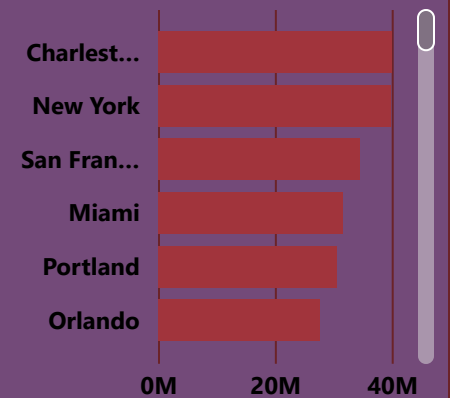
Total Sales and Sum of Operating Profit by Retailer



Total Sales and Sum of Operating Profit by Sales Method



Total Sales and Sum of Operating Profit by Sales Method



Sum of Operating Profit by Product

